

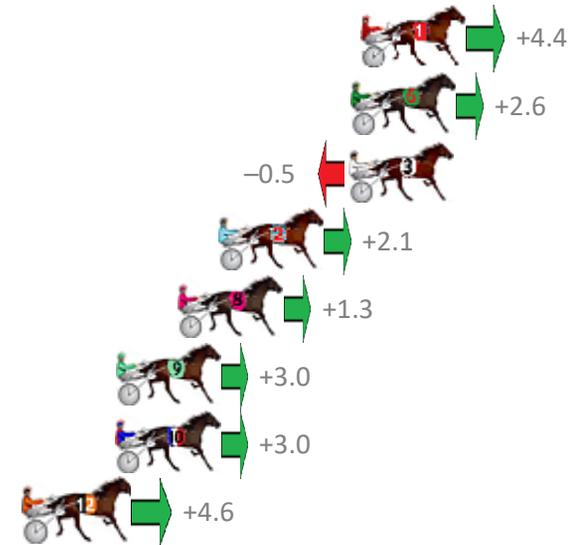
# Albion Park Race 1 Distance 1660m

Saturday, 24 November 2018

Gross Time: 1:58.70 MileRate: 1:55.10 LeadTime: 3.60s First Qtr: 28.10s Second Qtr: 30.60s Third Qtr: 28.70s Fourth Qtr: 27.70s

No Horse	Plc	Margin	Time	800Time (W)	400 Time (W)
1 DARK ENERGY	1	0.0m	1:58.70	56.09s (0)	27.37s (0)
6 RICH VIRGIN	2	0.4m	1:58.73	56.22s (1)	27.59s (1)
3 MAFUTA VAUTIN	3	0.5m	1:58.73	56.44s (0)	27.73s (0)
2 CLINTAL DO	4	5.7m	1:59.09	56.25s (1)	27.64s (1)
8 THE IDES OF MARCH	5	7.3m	1:59.21	56.31s (0)	27.54s (0)
9 SOMEROSSESOMEWHERE	6	9.8m	1:59.38	56.19s (1)	27.52s (1)
10 ANNIKA MAGIC	7	9.8m	1:59.38	56.19s (2)	27.96s (2)
12 CANKICKATARGET	8	13.4m	1:59.63	56.08s (2)	27.91s (2)

Finish Position and metres gained from 800m



Sectionals  
Powered by



**PJ Harness Analyser**  
Master harness racing with the power of sectionals  
Owners, Trainers and Punters - Check out what's new at [www.pjdata.com.au](http://www.pjdata.com.au)

The Racing Queensland Board (trading as Racing Queensland) and provider are not responsible for the completeness or accuracy of any of the information contained herein, and makes no representations about its suitability for any purpose.

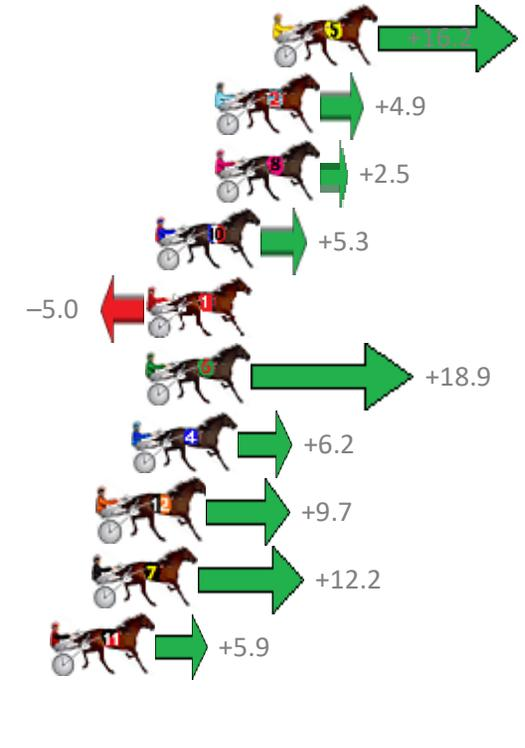
# Albion Park Race 2 Distance 1660m

Saturday, 24 November 2018

Gross Time: 1:59.10 MileRate: 1:55.50 LeadTime: 3.40s First Qtr: 27.90s Second Qtr: 30.40s Third Qtr: 29.20s Fourth Qtr: 28.20s

No Horse	Plc	Margin	Time	800Time (W)	400 Time (W)
5 ELENIARK	1	0.0m	1:59.10	56.24s (2)	27.28s (2)
2 LIVING AGAIN	2	2.3m	1:59.26	57.05s (1)	28.24s (2)
8 DARBY BRIGHTS	2	2.3m	1:59.26	57.22s (0)	27.97s (0)
10 NERIO	4	4.7m	1:59.43	57.02s (0)	27.78s (0)
1 TOP TRIO	5	5.0m	1:59.45	57.76s (0)	28.55s (0)
6 LENNY THE LEGEND	6	5.1m	1:59.46	56.04s (1)	27.38s (1)
4 VETTEL	7	5.6m	1:59.49	56.96s (2)	28.02s (3)
12 SWEET AS	8	6.9m	1:59.59	56.70s (1)	28.12s (2)
7 SIR JULIAN	9	7.2m	1:59.61	56.52s (0)	27.21s (0)
11 IMA GRUMPY POSSUM	10	8.9m	1:59.73	56.98s (0)	27.74s (0)
3 ANOTHER BROADWAY	11	19.7m	2:00.49	58.67s (1)	29.29s (1)

Finish Position and metres gained from 800m



Sectionals  
Powered by



**PJ Harness Analyser**  
Master harness racing with the power of sectionals  
Owners, Trainers and Punters - Check out what's new at [www.pjdata.com.au](http://www.pjdata.com.au)

The Racing Queensland Board (trading as Racing Queensland) and provider are not responsible for the completeness or accuracy of any of the information contained herein, and makes no representations about its suitability for any purpose.


# Albion Park Race 3 Distance 1660m

Saturday, 24 November 2018

Gross Time: 1:58.20 MileRate: 1:54.60 LeadTime: 3.50s First Qtr: 28.60s Second Qtr: 29.80s Third Qtr: 28.20s Fourth Qtr: 28.10s

No Horse	Plc	Margin	Time	800Time (W)	400 Time (W)
1 THE SPACE INVADER	1	0.0m	1:58.20	55.99s (0)	27.69s (0)
3 BODHI TREE	2	2.1m	1:58.35	56.45s (0)	28.25s (0)
4 FRANKIE ROCKS	3	5.4m	1:58.58	56.45s (1)	28.31s (1)
6 MATCH POINT	4	5.7m	1:58.60	55.77s (0)	27.42s (0)
8 ROCK WITH SAM	5	6.7m	1:58.67	56.15s (0)	27.83s (0)
2 POLISHED ROCKS	6	12.8m	1:59.10	56.64s (1)	28.27s (1)
7 BELLS BEACH HOUSE	7	12.9m	1:59.11	55.93s (0)	27.47s (0)
10 FLAMING HERO	8	17.3m	1:59.42	56.32s (1)	27.88s (1)
5 ANNA BAY AL	9	17.9m	1:59.46	56.03s (1)	27.59s (1)
9 JERRYS JET	10	18.8m	1:59.52	56.76s (1)	28.34s (1)

Finish Position and metres gained from 800m



Sectionals  
Powered by



**PJ Harness Analyser**  
Master harness racing with the power of sectionals  
Owners, Trainers and Punters - Check out what's new at [www.pjdata.com.au](http://www.pjdata.com.au)

The Racing Queensland Board (trading as Racing Queensland) and provider are not responsible for the completeness or accuracy of any of the information contained herein, and makes no representations about its suitability for any purpose.

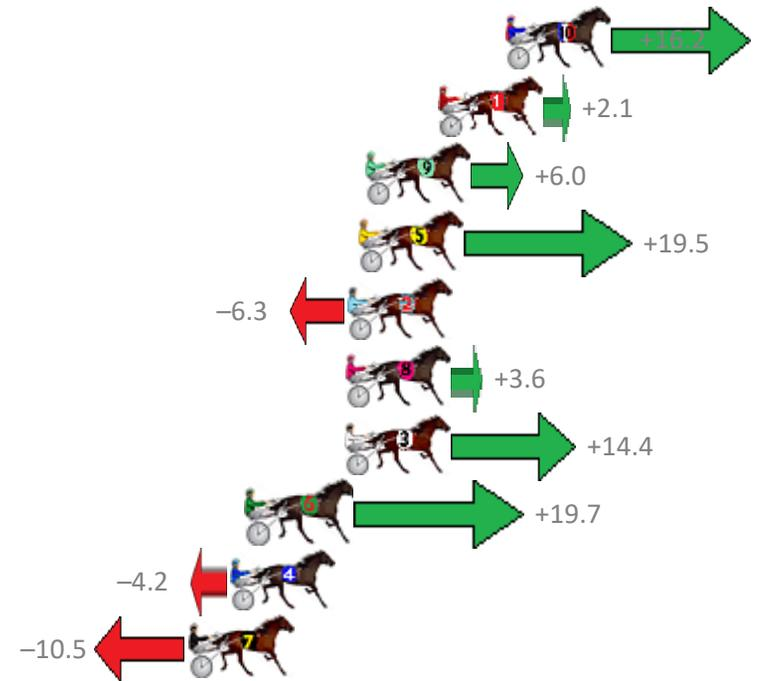
# Albion Park Race 4 Distance 1660m

Saturday, 24 November 2018

Gross Time: 2:00.40 MileRate: 1:56.70 LeadTime: 3.60s First Qtr: 29.00s Second Qtr: 30.20s Third Qtr: 29.10s Fourth Qtr: 28.50s

No Horse	Plc	Margin	Time	800Time (W)	400 Time (W)
10 FIOKI	1	0.0m	2:00.40	56.43s (1)	27.69s (2)
1 SPORTS BOUNTY	2	2.7m	2:00.59	57.45s (0)	28.38s (0)
9 FOURS ENUF TAS	3	5.6m	2:00.80	57.17s (1)	28.44s (2)
5 LANCELOT BROMAC	4	5.9m	2:00.82	56.20s (1)	27.78s (2)
2 DRIVE THE DREAM	5	6.3m	2:00.85	58.05s (0)	28.95s (0)
8 ROCKING	6	6.4m	2:00.86	57.34s (0)	28.33s (0)
3 DAYS END	7	6.4m	2:00.86	56.56s (1)	28.24s (1)
6 ALWAYS MY MATE	8	10.3m	2:01.13	56.18s (1)	27.77s (2)
4 STIRLING WILLIAM	9	11.0m	2:01.18	57.90s (1)	28.91s (1)
7 HOT DOGMA	10	12.7m	2:01.30	58.36s (1)	29.36s (1)

Finish Position and metres gained from 800m



Sectionals  
Powered by



**PJ Harness Analyser**  
Master harness racing with the power of sectionals  
Owners, Trainers and Punters - Check out what's new at [www.pjdata.com.au](http://www.pjdata.com.au)

The Racing Queensland Board (trading as Racing Queensland) and provider are not responsible for the completeness or accuracy of any of the information contained herein, and makes no representations about its suitability for any purpose.

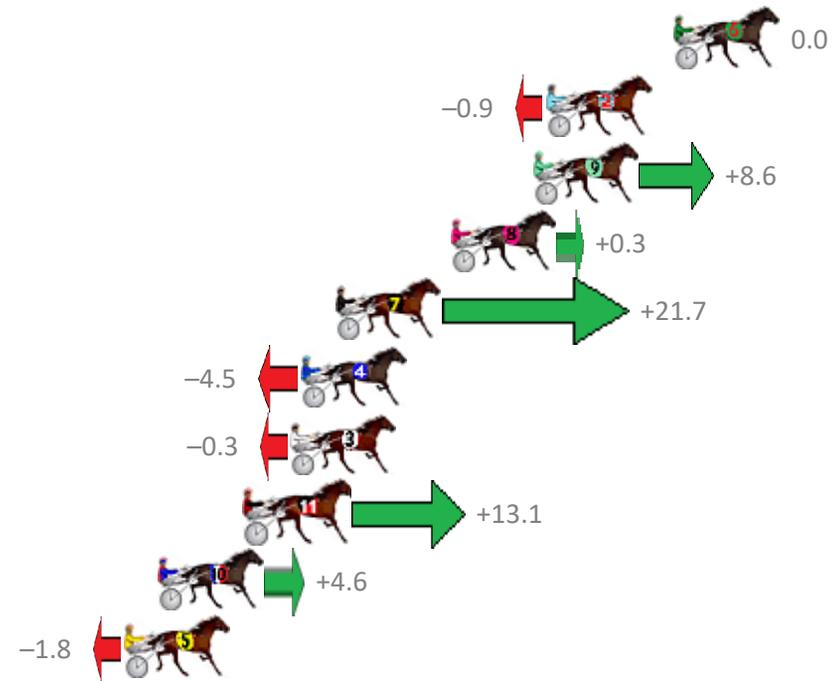
# Albion Park Race 5 Distance 1660m

Saturday, 24 November 2018

Gross Time: 1:58.20 MileRate: 1:54.60 LeadTime: 3.60s First Qtr: 27.70s Second Qtr: 30.50s Third Qtr: 28.50s Fourth Qtr: 27.90s

No Horse	Plc	Margin	Time	800Time (W)	400 Time (W)
6 GANGSTER BOY	1	0.0m	1:58.20	56.40s (0)	27.90s (0)
2 GRINVIL	2	5.1m	1:58.56	56.46s (0)	27.96s (0)
9 YOUNG AMERICAN	3	5.6m	1:58.59	55.79s (0)	27.40s (0)
8 REMEMBER THEM	4	8.9m	1:58.82	56.38s (0)	27.93s (0)
7 LILAC FLASH	5	13.5m	1:59.14	54.87s (1)	27.42s (2)
4 DEVIL DODGER	6	14.9m	1:59.24	56.72s (1)	28.38s (1)
3 BET IM SPECIAL	7	15.3m	1:59.27	56.42s (1)	28.28s (2)
11 SPIKE BROMAC	8	17.1m	1:59.39	55.48s (1)	28.02s (2)
10 WATTLEBANK FLYER	9	20.6m	1:59.64	56.08s (1)	27.93s (1)
5 CASINO TOMMY	10	22.0m	1:59.73	56.53s (1)	28.42s (1)

Finish Position and metres gained from 800m



Sectionals  
Powered by



**PJ Harness Analyser**  
Master harness racing with the power of sectionals  
Owners, Trainers and Punters - Check out what's new at [www.pjdata.com.au](http://www.pjdata.com.au)

The Racing Queensland Board (trading as Racing Queensland) and provider are not responsible for the completeness or accuracy of any of the information contained herein, and makes no representations about its suitability for any purpose.

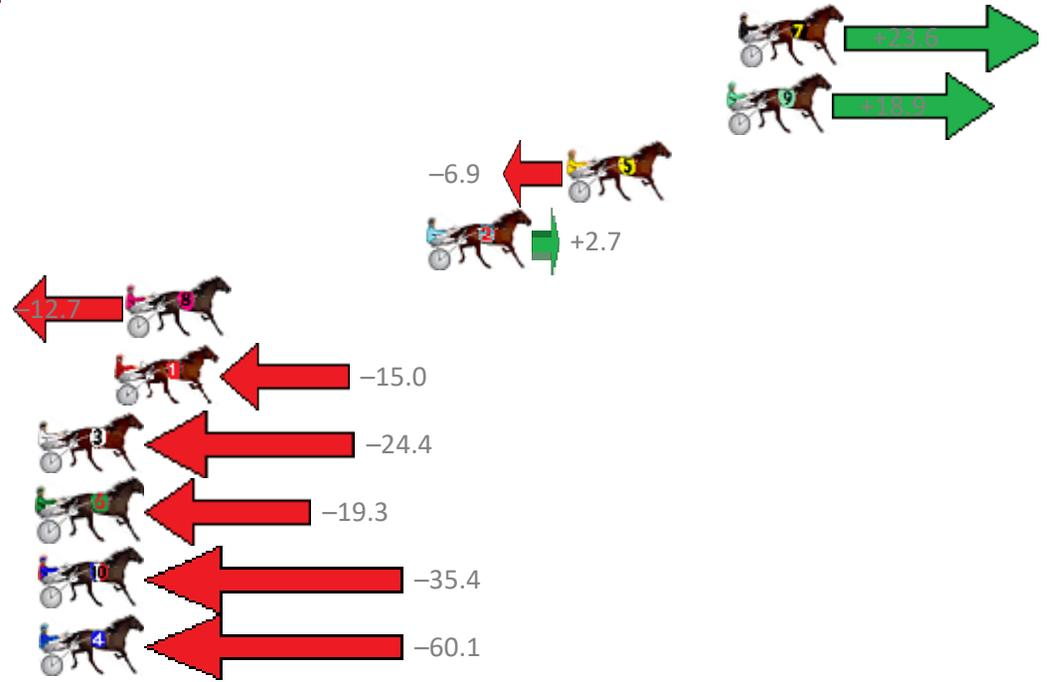
# Albion Park Race 6 Distance 1660m

Saturday, 24 November 2018

Gross Time: 1:58.30 MileRate: 1:54.70 LeadTime: 3.50s First Qtr: 27.10s Second Qtr: 29.70s Third Qtr: 28.80s Fourth Qtr: 29.20s

No Horse	Plc	Margin	Time	800Time (W)	400 Time (W)
7 DANCE FOR GLORY	1	0.0m	1:58.30	56.29s (2)	28.81s (1)
9 MACHEASY	2	0.5m	1:58.34	56.63s (1)	28.51s (2)
5 ALPHA STYX	3	6.9m	1:58.80	58.50s (0)	29.70s (0)
2 BLUE MOON RISING	4	12.5m	1:59.21	57.80s (1)	28.84s (1)
8 MY ULTIMATE FELLA	5	24.5m	2:00.09	58.92s (0)	29.43s (0)
1 KOTARE KASAI	6	25.0m	2:00.13	59.09s (1)	30.12s (1)
3 IMA TOP TYCOON	7	28.0m	2:00.34	59.77s (1)	30.72s (0)
6 ZALTA	8	44.3m	2:01.53	59.40s (1)	31.06s (3)
10 MARETTI	9	50.8m	2:02.01	60.57s (2)	31.67s (2)
4 LEVI JADE	10	65.9m	2:03.11	62.36s (0)	32.89s (0)

Finish Position and metres gained from 800m



Sectionals  
Powered by



**PJ Harness Analyser**  
Master harness racing with the power of sectionals  
Owners, Trainers and Punters - Check out what's new at [www.pjdata.com.au](http://www.pjdata.com.au)

The Racing Queensland Board (trading as Racing Queensland) and provider are not responsible for the completeness or accuracy of any of the information contained herein, and makes no representations about its suitability for any purpose.

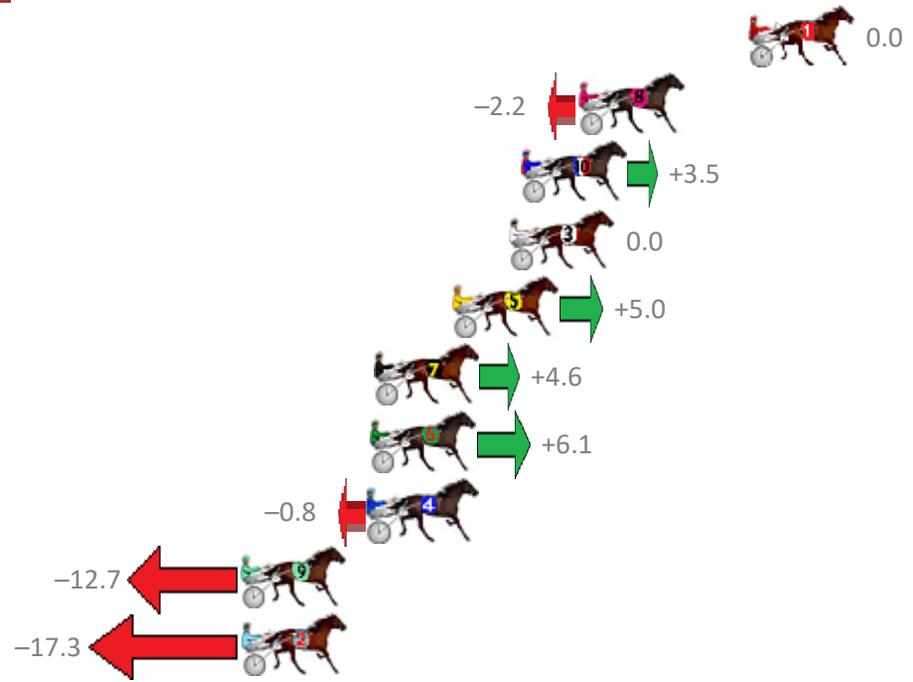
# Albion Park Race 7 Distance 2138m

Saturday, 24 November 2018

Gross Time: 2:38.00 MileRate: 1:59.00 LeadTime: 39.70s First Qtr: 31.00s Second Qtr: 30.00s Third Qtr: 29.00s Fourth Qtr: 28.30s

No Horse	Plc	Margin	Time	800Time (W)	400 Time (W)
1 OPONONIS BLISS	1	0.0m	2:38.00	57.30s (0)	28.30s (0)
8 INVITE ONLY	2	6.8m	2:38.48	57.46s (0)	28.44s (0)
10 RED CHARMER	3	9.1m	2:38.64	57.05s (1)	28.05s (1)
3 CALL ME YOURS	4	9.6m	2:38.68	57.30s (0)	28.26s (0)
5 ZED CODE	5	11.8m	2:38.83	56.94s (1)	27.95s (1)
7 HAPPY FEELINGS	6	15.0m	2:39.06	56.97s (0)	27.89s (0)
6 PAY ME INTEREST	7	15.1m	2:39.07	56.86s (1)	27.84s (1)
4 CAESARS ASTRUM	8	15.2m	2:39.08	57.36s (0)	28.31s (0)
9 LAUGHING EMOJI	9	20.3m	2:39.44	58.21s (1)	29.18s (1)
2 ARK TEAMO	10	20.3m	2:39.44	58.54s (1)	29.52s (1)

Finish Position and metres gained from 800m



Sectionals  
Powered by



**PJ Harness Analyser**  
Master harness racing with the power of sectionals  
Owners, Trainers and Punters - Check out what's new at [www.pjdata.com.au](http://www.pjdata.com.au)

The Racing Queensland Board (trading as Racing Queensland) and provider are not responsible for the completeness or accuracy of any of the information contained herein, and makes no representations about its suitability for any purpose.

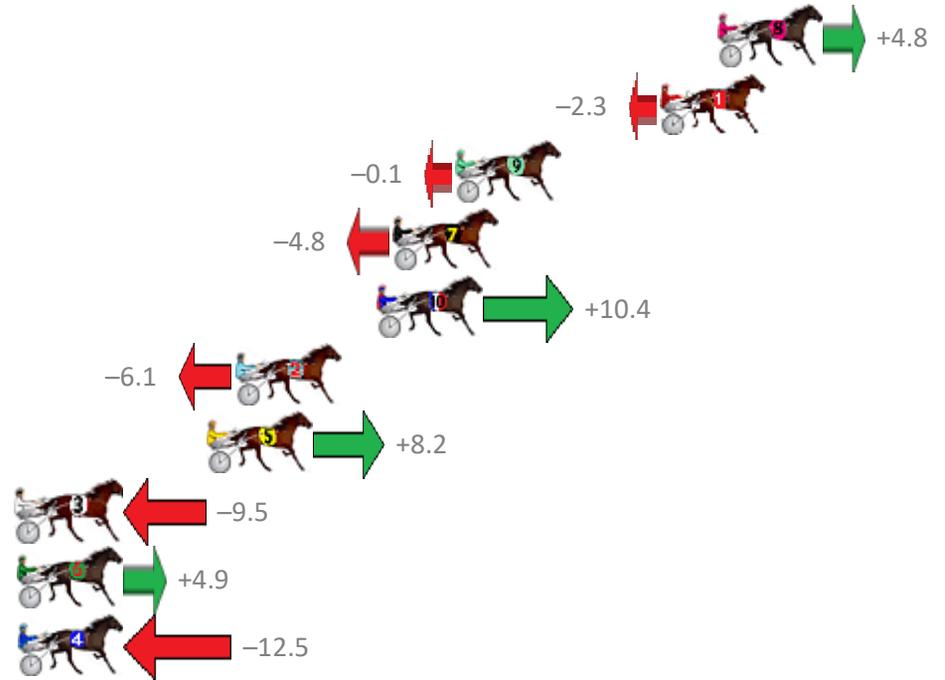
# Albion Park Race 8 Distance 1660m

Saturday, 24 November 2018

Gross Time: 1:57.60 MileRate: 1:54.00 LeadTime: 3.60s First Qtr: 28.30s Second Qtr: 29.00s Third Qtr: 28.30s Fourth Qtr: 28.40s

No Horse	Plc	Margin	Time	800Time (W)	400 Time (W)
8 SHARDS HALO	1	0.0m	1:57.60	56.36s (0)	28.07s (0)
1 PARISIAN ROCKSTAR	2	2.3m	1:57.76	56.86s (0)	28.56s (0)
9 MISTER HART	3	10.5m	1:58.35	56.71s (0)	28.48s (0)
7 EVERYTHING	4	13.0m	1:58.52	57.04s (1)	28.75s (1)
10 HOSIER LANE	5	13.6m	1:58.57	55.96s (1)	28.33s (2)
2 TED WEST	6	19.3m	1:58.97	57.13s (1)	28.86s (1)
5 HARD TO HEAR	7	20.4m	1:59.05	56.12s (1)	28.50s (2)
3 IMA KENNEDY TWO	8	28.3m	1:59.61	57.37s (1)	29.16s (1)
6 IDLE HANDS	9	28.7m	1:59.64	56.35s (1)	28.75s (2)
4 GUTS	10	28.7m	1:59.64	57.59s (0)	29.32s (0)

Finish Position and metres gained from 800m



Sectionals  
Powered by



**PJ Harness Analyser**  
Master harness racing with the power of sectionals  
Owners, Trainers and Punters - Check out what's new at [www.pjdata.com.au](http://www.pjdata.com.au)

The Racing Queensland Board (trading as Racing Queensland) and provider are not responsible for the completeness or accuracy of any of the information contained herein, and makes no representations about its suitability for any purpose.

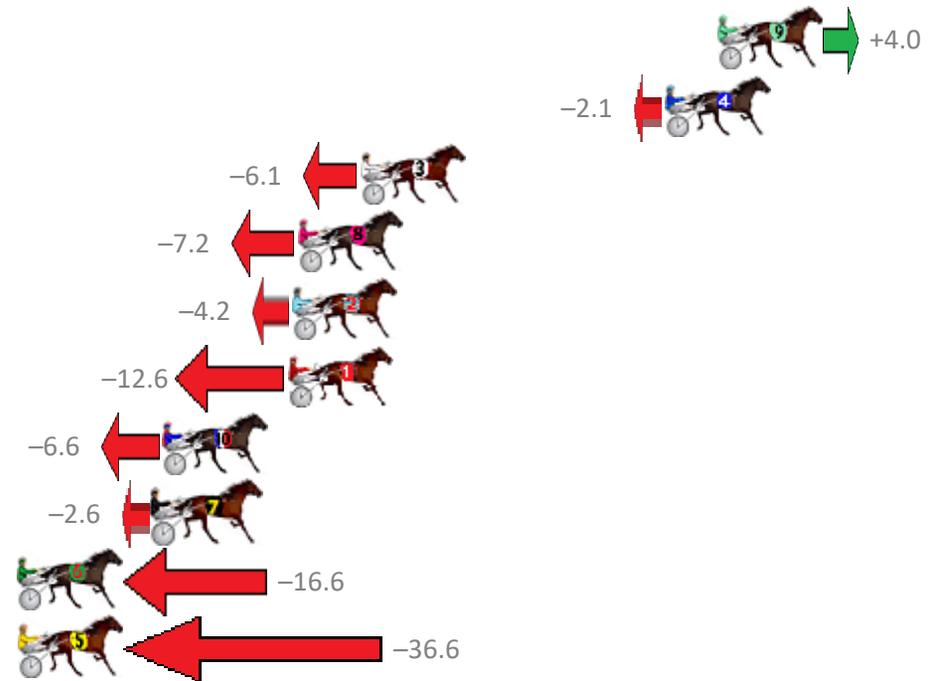
# Albion Park Race 9 Distance 2138m

Saturday, 24 November 2018

Gross Time: 2:35.70 MileRate: 1:57.20 LeadTime: 38.20s First Qtr: 31.00s Second Qtr: 30.90s Third Qtr: 28.10s Fourth Qtr: 27.50s

No Horse	Plc	Margin	Time	800Time (W)	400 Time (W)
9 COLT THIRTY ONE	1	0.0m	2:35.70	55.32s (1)	27.29s (1)
4 OUR MAJOR DAY	2	2.1m	2:35.84	55.75s (0)	27.64s (0)
3 TOP FLIGHT CRUIZE	3	14.3m	2:36.68	56.02s (1)	27.95s (1)
8 JUSTARUMOUR	4	16.8m	2:36.85	56.10s (0)	27.89s (0)
2 ADRIFT	5	17.0m	2:36.87	55.89s (1)	27.80s (1)
1 MIGHT AND MAIN	6	17.2m	2:36.88	56.48s (0)	28.30s (0)
10 OUR BUSCEMI	7	22.2m	2:37.23	56.06s (0)	27.87s (0)
7 READILY	8	22.6m	2:37.25	55.78s (0)	27.60s (0)
6 ONE WISE MAN	9	39.2m	2:38.40	56.75s (1)	28.67s (1)
5 ELFONZO	10	54.2m	2:39.43	58.14s (1)	30.03s (1)

Finish Position and metres gained from 800m



Sectionals  
Powered by



**PJ Harness Analyser**  
Master harness racing with the power of sectionals  
Owners, Trainers and Punters - Check out what's new at [www.pjdata.com.au](http://www.pjdata.com.au)

The Racing Queensland Board (trading as Racing Queensland) and provider are not responsible for the completeness or accuracy of any of the information contained herein, and makes no representations about its suitability for any purpose.

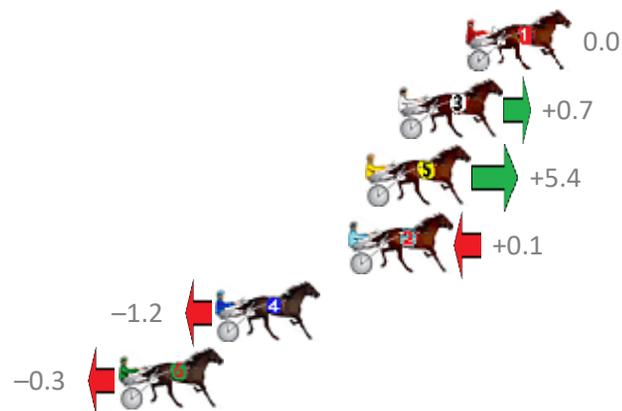
# Albion Park Race 10 Distance 2138m

Saturday, 24 November 2018

Gross Time: 2:37.50    MileRate: 1:58.50    LeadTime: 39.40s    First Qtr: 31.50s    Second Qtr: 29.90s    Third Qtr: 29.60s    Fourth Qtr: 27.10s

No Horse	Plc	Margin	Time	800Time (W)	400 Time (W)
1 ALLELUIA	1	0.0m	2:37.50	56.70s (0)	27.10s (0)
3 OHOKA PUNTER	2	2.7m	2:37.68	56.65s (1)	27.23s (1)
5 OUR MILLWOOD MAIZI	3	4.0m	2:37.77	56.32s (0)	26.73s (0)
2 MAKO BANNER	4	4.7m	2:37.82	56.69s (0)	27.09s (0)
4 MAJESTIC MAJOR	5	10.0m	2:38.18	56.79s (1)	27.37s (1)
6 WITHALOTOFLUCK	6	13.9m	2:38.44	56.72s (1)	27.26s (1)

Finish Position and metres gained from 800m



Sectionals  
Powered by



**PJ Harness Analyser**  
Master harness racing with the power of sectionals  
Owners, Trainers and Punters - Check out what's new at [www.pjdata.com.au](http://www.pjdata.com.au)

The Racing Queensland Board (trading as Racing Queensland) and provider are not responsible for the completeness or accuracy of any of the information contained herein, and makes no representations about its suitability for any purpose.

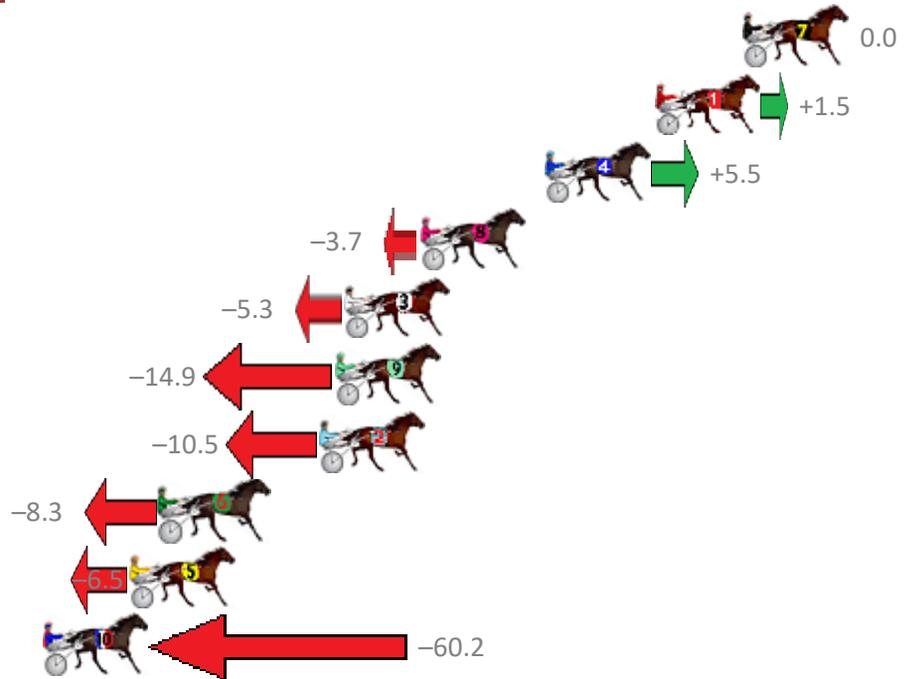
# Albion Park Race 11 Distance 2138m

Saturday, 24 November 2018

Gross Time: 2:40.10 MileRate: 2:00.50 LeadTime: 39.10s First Qtr: 31.20s Second Qtr: 30.10s Third Qtr: 30.70s Fourth Qtr: 29.00s

No Horse	Plc	Margin	Time	800Time (W)	400 Time (W)
7 OUR OVERANOVA	1	0.0m	2:40.10	59.70s (0)	29.00s (0)
1 LAVROS TEXAS	2	3.5m	2:40.35	59.59s (0)	28.85s (0)
4 MIRACLE RISING	3	7.9m	2:40.67	59.29s (0)	28.62s (0)
8 SPUD	4	12.9m	2:41.04	59.98s (0)	29.28s (1)
3 ANY OLD WAY	5	15.9m	2:41.25	60.10s (1)	29.28s (2)
9 MISTER GUNSEN	6	16.3m	2:41.28	60.81s (1)	30.02s (1)
2 QUIETLY SPOKEN	7	16.9m	2:41.33	60.48s (1)	29.80s (2)
6 IONA GRINNER	8	23.3m	2:41.79	60.32s (1)	29.47s (2)
5 MELPARK ROYAL SON	9	24.5m	2:41.88	60.19s (0)	29.30s (0)
10 RELEVEN DREAM	10	97.2m	2:47.15	64.19s (0)	30.97s (0)

Finish Position and metres gained from 800m



Sectionals  
Powered by



**PJ Harness Analyser**  
Master harness racing with the power of sectionals  
Owners, Trainers and Punters - Check out what's new at [www.pjdata.com.au](http://www.pjdata.com.au)

The Racing Queensland Board (trading as Racing Queensland) and provider are not responsible for the completeness or accuracy of any of the information contained herein, and makes no representations about its suitability for any purpose.