

Race 1: Ladbrokes Blackbook OPEN Handicap - 1500m

01 June 2024 - 13:22



Track Rating: Heavy 10, Weather: Overcast, Rail Position: +1.5m 1000m-930m, +0m Remainder

Section Field		;				Overall 1:31.68 (0:08.28)	1400m 1:23.40 (0:11.50)	1200m 1:11.90 (0:10.88)	1000m 1:01.02 (0:11.74)	800m 0:49.28 (0:11.91)	600m 0:37.37 (0:12.40)	400m 0:24.97 (0:12.38)	Last 600m 0:37.37	
Rank	TAB	Horse/Jockey	Barrier	Top Speed [km/h]	Fastest Section									Distance Travelled [m]
1	3	SPEED LEGEND	6	67.0	0:08.55	1:31.68 [1]	1:23.13 [3]	1:11.59 [4]	1:00.59 [4]	0:48.97 [4]	0:37.25 [3]	0:24.87 [2]	0:37.25	
		Jason Taylor		1200m	Overall	(0:08.55)	(0:11.54)	(0:11.00)	(0:11.62)	(0:11.72)	(0:12.38)	(0:12.28)		
2	6	LE VIZIR	4	66.8	0:08.28	1:32.51 [2]	1:24.23 [1]	1:12.73 [1]	1:01.85 [1]	0:50.11 [1]	0:38.20 [1]	0:25.80 [1]	0:38.20	-8
		Jackson Murphy		1200m	Overall	(0:08.28)	(0:11.50)	(0:10.88)	(0:11.74)	(0:11.91)	(0:12.40)	(0:12.70)		
3	5	INVESTOR	5	67.6	0:08.73	1:32.67 [3]	1:23.94 [4]	1:12.70 [3]	1:01.85 [2]	0:50.18 [2]	0:38.20 [4]	0:25.65 [3]	0:38.20	+0
		Erin Molloy		1200m	Overall	(0:08.73)	(0:11.24)	(0:10.85)	(0:11.67)	(0:11.98)	(0:12.55)	(0:12.63)		
4	1	PANIAGUA	3	68.3	0:08.78	1:32.95 [4]	1:24.17 [5]	1:13.06 [2]	1:02.12 [3]	0:50.37 [3]	0:38.52 [2]	0:25.88 [4]	0:38.52	+13
		Nathan Day		1200m	Overall	(0:08.78)	(0:11.11)	(0:10.94)	(0:11.75)	(0:11.85)	(0:12.64)	(0:12.84)		
5	4	INDICTMENT	1	66.2	0:08.43	1:33.37 [5]	1:24.94 [2]	1:13.24 [5]	1:02.22 [5]	0:50.34 [5]	0:38.41 [5]	0:26.25 [5]	0:38.41	-2
		Ryan Wiggins		1200m	Overall	(0:08.43)	(0:11.70)	(0:11.02)	(0:11.88)	(0:11.93)	(0:12.16)	(0:12.68)		

Scratched: Olympic Korchnoi (#2)

Report Created: Sat 1 June 2024 13:36 GMT+10 (Note: Timing is based on position data)

[] Ranking at each section and finish

No data available at this section -0-----

No data available NA

SCN Saddle cloth number DNF Did not finish DNT

Did not track



Page 1/7



Race 1: Ladbrokes Blackbook OPEN Handicap - 1500m

01 June 2024 - 13:22



Track Rating: Heavy 10, Weather: Overcast, Rail Position: +1.5m 1000m-930m, +0m Remainder

Section Field		;				200m 0:12.59 (0:12.59)			Last 600m 0:37.37	
Rank	TAB	Horse/Jockey	Barrier	Top Speed [km/h]	Fastest Section		Margin			Distance Travelled [m]
1	3	SPEED LEGEND	6	67.0	0:08.55	0:12.59 [1]	1:31.68		0:37.25	
		Jason Taylor		1200m	Overall	(0:12.59)				
2	6	LE VIZIR	4	66.8	0:08.28	0:13.10 [2]	4.88L		0:38.20	-8
		Jackson Murphy		1200m	Overall	(0:13.10)				
3	5	INVESTOR	5	67.6	0:08.73	0:13.02 [3]	5.85L		0:38.20	+0
		Erin Molloy		1200m	Overall	(0:13.02)				
4	1	PANIAGUA	3	68.3	0:08.78	0:13.04 [5]	7.48L		0:38.52	+13
		Nathan Day		1200m	Overall	(0:13.04)				
5	4	INDICTMENT	1	66.2	0:08.43	0:13.57 [4]	9.96L		0:38.41	-2
		Ryan Wiggins		1200m	Overall	(0:13.57)				

Scratched: Olympic Korchnoi (#2)

Report Created: Sat 1 June 2024 13:36 GMT+10 (Note: Timing is based on position data)

- [] Ranking at each section and finish
- -:--- No data available at this section

NA No data available

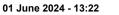
SCNSaddle cloth numberDNFDid not finishDNTDid not track



Page 2/7

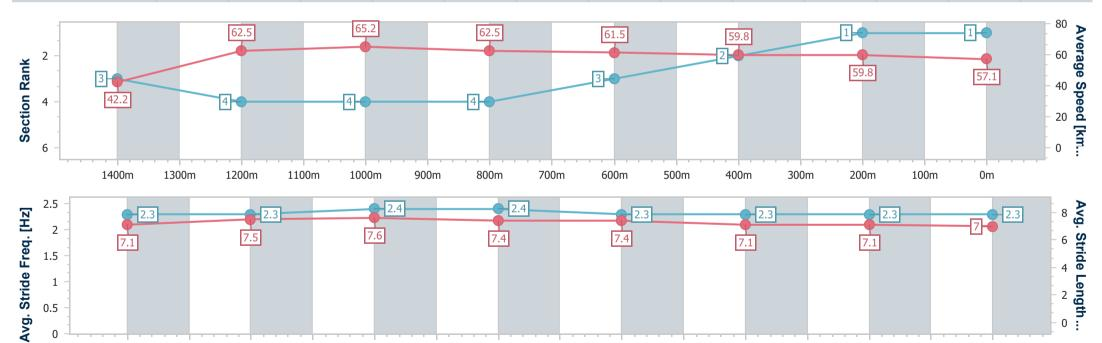
Horse/Jockey Name	Speed Legend
Final Rank	1
Fastest Section Time (Section)	0:08.55 (Overall)
Top Speed [km/h] (Section)	67.0 (1200m)
Race State	Finished

Race 1: Ladbrokes Blackbook OPEN Handicap - 1500m



Track Rating: Heavy 10, Weather: Overcast, Rail Position: +1.5m 1000m-930m, +0m Remainder

Section	Overall	1400m	1200m	1000m	800m	600m	400m	200m			
Section Times	1:31.68 [1] (0:08.55)	1:23.13 [3] (0:11.54)	1:11.59 [4] (0:11.00)	1:00.59 [4] (0:11.62)	0:48.97 [4] (0:11.72)	0:37.25 [3] (0:12.38)	0:24.87 [2] (0:12.28)	0:12.59 [1] (0:12.59)			
Average Speed [km/h]	42.2	62.5	65.2	62.5	61.5	59.8	59.8	57.1			
Top Speed [km/h]	59.1	65.8	67.0	63.6	63.9	60.9	61.4	59.2			
Avg. Dist. to Rail [m]	1.7	0.7	1.1	2.1	5.0	4.6	7.6	10.2			
Avg. Stride Freq. [Hz]	2.3	2.3	2.4	2.4	2.3	2.3	2.3	2.3			
Avg. Stride Length [m]	7.1	7.5	7.6	7.4	7.4	7.1	7.1	7.0			



700m

600m

500m

400m

300m

200m

Report Created: Sat 1 June 2024 13:36 GMT+10

1300m

1200m

1100m

1000m

900m

800m

1400m

[] Ranking at each section and finish

No data available at this section $\{a_i^*\}_{i=1,\dots,n-1}$

NA No data available

0




100m

0m

Page 3/7

Le Vizir
2
0:08.28 (Overall)
66.8 (1200m)
Finished

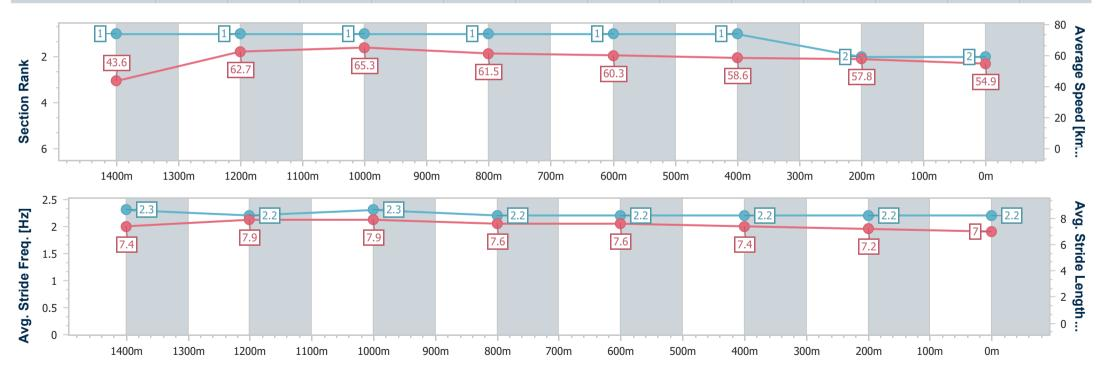
Race 1: Ladbrokes Blackbook OPEN Handicap - 1500m



Track Rating: Heavy 10, Weather: Overcast, Rail Position: +1.5m 1000m-930m, +0m Remainder

Section	Overall	1400m	1200m	1000m	800m	600m	400m	200m			
Section Times	1:32.51 [2] (0:08.28)	1:24.23 [1] (0:11.50)	1:12.73 [1] (0:10.88)	1:01.85 [1] (0:11.74)	0:50.11 [1] (0:11.91)	0:38.20 [1] (0:12.40)	0:25.80 [1] (0:12.70)	0:13.10 [2] (0:13.10)			
Average Speed [km/h]	43.6	62.7	65.3	61.5	60.3	58.6	57.8	54.9			
Top Speed [km/h]	59.7	66.6	66.8	63.1	61.1	59.7	58.9	57.1			
Avg. Dist. to Rail [m]	1.2	2.2	3.4	1.1	2.0	2.4	7.9	8.7			
Avg. Stride Freq. [Hz]	2.3	2.2	2.3	2.2	2.2	2.2	2.2	2.2			
Avg. Stride Length [m]	7.4	7.9	7.9	7.6	7.6	7.4	7.2	7.0			

RACING



Report Created: Sat 1 June 2024 13:36 GMT+10

[] Ranking at each section and finish

-:--- No data available at this section

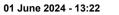
NA No data available



Page 4/7

Horse/Jockey Name	Investor
Final Rank	3
Fastest Section Time (Section)	0:08.73 (Overall)
Top Speed [km/h] (Section)	67.6 (1200m)
Race State	Finished

Race 1: Ladbrokes Blackbook OPEN Handicap - 1500m

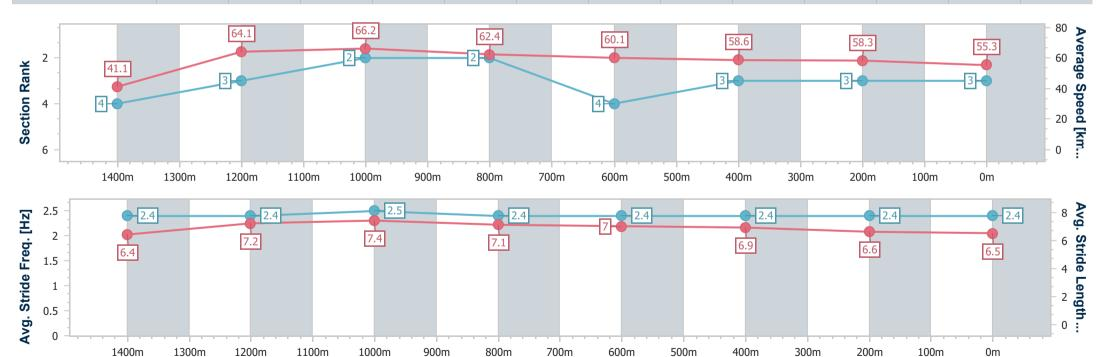


data processed by

Page 5/7

Track Rating: Heavy 10, Weather: Overcast, Rail Position: +1.5m 1000m-930m, +0m Remainder

Section	Overall	1400m	1200m	1000m	800m	600m	400m	200m			
Section Times	1:32.67 [3] (0:08.73)	1:23.94 [4] (0:11.24)	1:12.70 [3] (0:10.85)	1:01.85 [2] (0:11.67)	0:50.18 [2] (0:11.98)	0:38.20 [4] (0:12.55)	0:25.65 [3] (0:12.63)	0:13.02 [3] (0:13.02)			
Average Speed [km/h]	41.1	64.1	66.2	62.4	60.1	58.6	58.3	55.3			
Top Speed [km/h]	61.2	66.9	67.6	64.5	62.0	59.8	58.7	57.9			
Avg. Dist. to Rail [m]	1.8	0.9	0.5	2.3	4.9	3.6	9.0	12.1			
Avg. Stride Freq. [Hz]	2.4	2.4	2.5	2.4	2.4	2.4	2.4	2.4			
Avg. Stride Length [m]	6.4	7.2	7.4	7.1	7.0	6.9	6.6	6.5			



Report Created: Sat 1 June 2024 13:36 GMT+10

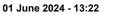
[] Ranking at each section and finish

-:--- No data available at this section

NA No data available

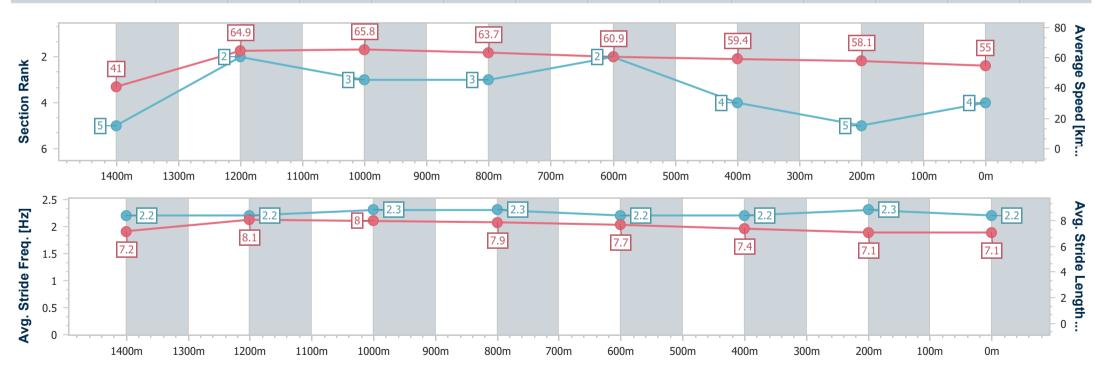
Horse/Jockey Name	Paniagua
Final Rank	4
Fastest Section Time (Section)	0:08.78 (Overall)
Top Speed [km/h] (Section)	68.3 (1200m)
Race State	Finished

Race 1: Ladbrokes Blackbook OPEN Handicap - 1500m



Track Rating: Heavy 10, Weather: Overcast, Rail Position: +1.5m 1000m-930m, +0m Remainder

Section	Overall	1400m	1200m	1000m	800m	600m	400m	200m			
Section Times	1:32.95 [4] (0:08.78)	1:24.17 [5] (0:11.11)	1:13.06 [2] (0:10.94)	1:02.12 [3] (0:11.75)	0:50.37 [3] (0:11.85)	0:38.52 [2] (0:12.64)	0:25.88 [4] (0:12.84)	0:13.04 [5] (0:13.04)			
Average Speed [km/h]	41.0	64.9	65.8	63.7	60.9	59.4	58.1	55.0			
Top Speed [km/h]	60.0	67.5	68.3	66.1	61.7	60.5	60.2	58.0			
Avg. Dist. to Rail [m]	0.8	0.5	1.0	6.5	8.5	6.9	12.4	13.7			
Avg. Stride Freq. [Hz]	2.2	2.2	2.3	2.3	2.2	2.2	2.3	2.2			
Avg. Stride Length [m]	7.2	8.1	8.0	7.9	7.7	7.4	7.1	7.1			



Report Created: Sat 1 June 2024 13:36 GMT+10

[] Ranking at each section and finish

-:--- No data available at this section


NA No data available



Page 6/7

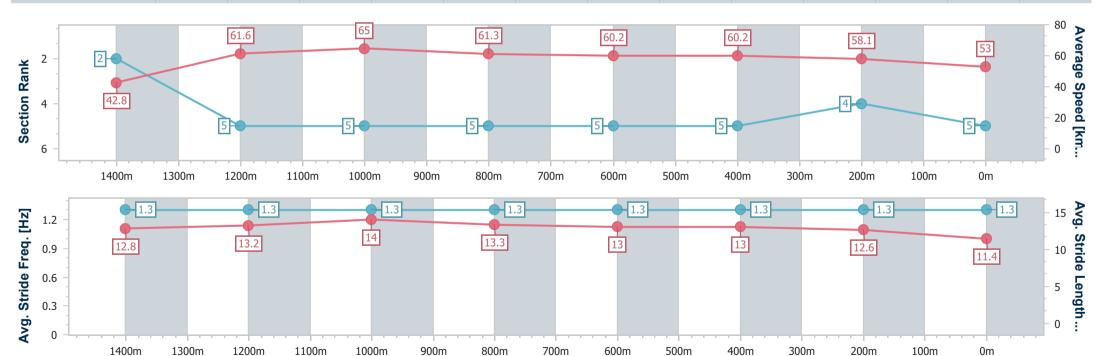
Horse/Jockey Name	Indictment
Final Rank	5
Fastest Section Time (Section)	0:08.43 (Overall)
Top Speed [km/h] (Section)	66.2 (1200m)
Race State	Finished

Race 1: Ladbrokes Blackbook OPEN Handicap - 1500m



Track Rating: Heavy 10, Weather: Overcast, Rail Position: +1.5m 1000m-930m, +0m Remainder

Section	Overall	1400m	1200m	1000m	800m	600m	400m	200m			
Section Times	1:33.37 [5] (0:08.43)	1:24.94 [2] (0:11.70)	1:13.24 [5] (0:11.02)	1:02.22 [5] (0:11.88)	0:50.34 [5] (0:11.93)	0:38.41 [5] (0:12.16)	0:26.25 [5] (0:12.68)	0:13.57 [4] (0:13.57)			
Average Speed [km/h]	42.8	61.6	65.0	61.3	60.2	60.2	58.1	53.0			
Top Speed [km/h]	58.8	65.3	66.2	63.8	63.0	63.1	59.2	56.4			
Avg. Dist. to Rail [m]	2.5	2.3	1.2	2.1	3.4	2.4	9.7	12.4			
Avg. Stride Freq. [Hz]	1.3	1.3	1.3	1.3	1.3	1.3	1.3	1.3			
Avg. Stride Length [m]	12.8	13.2	14.0	13.3	13.0	13.0	12.6	11.4			



Report Created: Sat 1 June 2024 13:36 GMT+10

[] Ranking at each section and finish

-:--- No data available at this section

NA No data available



Page 7/7





Race 2: Farewell Scott and Chris QTIS Two-Year-Old Handicap - 950m

01 June 2024 - 13:57



Track Rating: Heavy 10, Weather: Overcast, Rail Position: +1.5m 1000m-930m, +0m Remainder

Section Field		es				Overall 0:57.41 (0:10.24)	800m 0:47.17 (0:10.46)	600m 0:36.71 (0:11.52)	400m 0:25.19 (0:12.16)	200m 0:13.03 (0:13.03)		Last 600m 0:36.71	
Rank	T/	AB Horse/Jockey	Barrier	Top Speed [km/h]	Fastest Section						Margin		Distance Travelled [m]
1	7	7 HAND GRENADE	5	70.1	0:10.24	0:57.41 [1]	0:47.17 [1]	0:36.71 [1]	0:25.19 [1]	0:13.03 [1]	0:57.41	0:36.71	
		Gabrielle Semmens		800m	Overall	(0:10.24)	(0:10.46)	(0:11.52)	(0:12.16)	(0:13.03)			
2	4	4 BETTER SHOW	4	70.6	0:10.35	0:57.60 [2]	0:47.22 [2]	0:36.87 [2]	0:25.34 [2]	0:12.82 [2]	1.11L	0:36.87	+1
		Jackson Murphy		800m	800m	(0:10.38)	(0:10.35)	(0:11.53)	(0:12.52)	(0:12.82)			
3	(6 WILD BUDDY	7	66.9	0:10.94	0:58.07 [3]	0:47.08 [4]	0:36.14 [4]	0:24.44 [4]	0:12.38 [4]	3.9L	0:36.14	+3
		Rebecca Wilson		800m	800m	(0:10.99)	(0:10.94)	(0:11.70)	(0:12.06)	(0:12.38)			
4	8	⁸ ISLA GIRL	2	70.2	0:10.38	0:59.30 [4]	0:48.92 [3]	0:38.50 [3]	0:26.93 [3]	0:14.02 [3]	11.15L	0:38.50	-5
		Jason Taylor		800m	Overall	(0:10.38)	(0:10.42)	(0:11.57)	(0:12.91)	(0:14.02)			

Scratched: That's It (#1), Heroic Nic (#2), Trusting Star (#3), Under The Shadow (#5)

Report Created: Sat 1 June 2024 14:13 GMT+10 (Note: Timing is based on position data)

- [] Ranking at each section and finish
- -:--- No data available at this section

NA No data available

SCNSaddle cloth numberDNFDid not finishDNTDid not track



Page 1/5

Horse/Jockey Name	Hand Grenade
Final Rank	1
Fastest Section Time (Section)	0:10.24 (Overall)
Top Speed [km/h] (Section)	70.1 (800m)
Race State	Finished

Ladbrokes Cannon Park QLD Professional

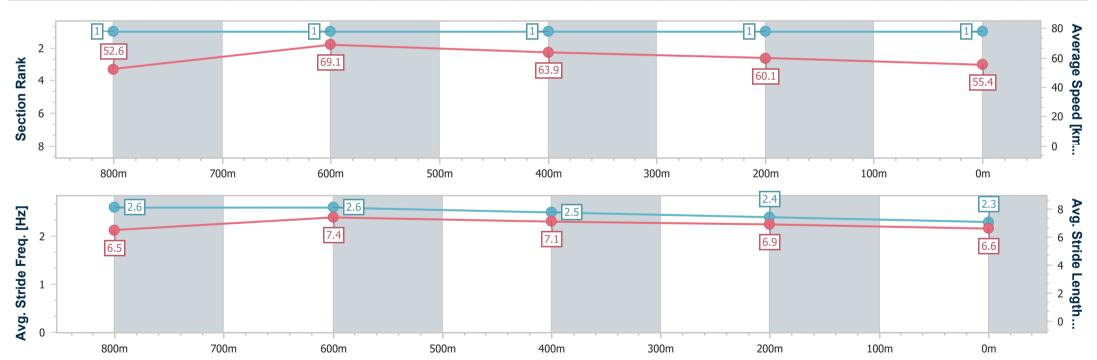
Race 2: Farewell Scott and Chris QTIS Two-Year-Old Handicap - 950m



01 June 2024 - 13:57 Track Rating: Heavy 10, Weather: Overcast, Rail Position: +1.5m 1000m-930m, +0m Remainder

Section	Overall	800m	600m	400m	200m				
Section Times	0:57.41 [1] (0:10.24)	0:47.17 [1] (0:10.46)	0:36.71 [1] (0:11.52)	0:25.19 [1] (0:12.16)	0:13.03 [1] (0:13.03)				
Average Speed [km/h]	52.6	69.1	63.9	60.1	55.4				
Top Speed [km/h]	69.0	70.1	67.7	61.8	57.3				
Avg. Dist. to Rail [m]	4.1	2.3	3.5	7.1	7.8				
Avg. Stride Freq. [Hz]	2.6	2.6	2.5	2.4	2.3				
Avg. Stride Length [m]	6.5	7.4	7.1	6.9	6.6				

RACING



Report Created: Sat 1 June 2024 14:13 GMT+10

[] Ranking at each section and finish

No data available at this section -0----

No data available NA



Page 2/5

Т

Horse/Jockey Name	Better Show
Final Rank	2
Fastest Section Time (Section)	0:10.35 (800m)
Top Speed [km/h] (Section)	70.6 (800m)
Race State	Finished

Ladbrokes Cannon Park QLD Professional

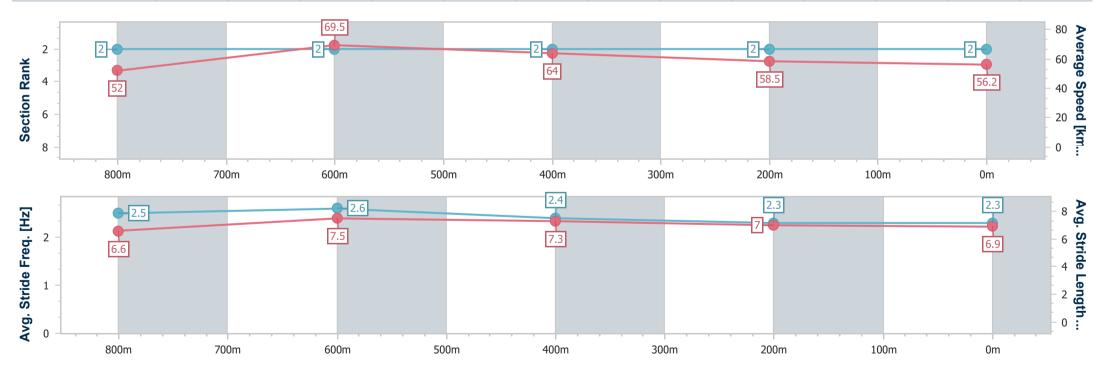
Race 2: Farewell Scott and Chris QTIS Two-Year-Old Handicap - 950m 01 June 2024 - 13:57



Track Rating: Heavy 10, Weather: Overcast, Rail Position: +1.5m 1000m-930m, +0m Remainder

Section	Overall	800m	600m	400m	200m				
Section Times	0:57.60 [2] (0:10.38)	0:47.22 [2] (0:10.35)	0:36.87 [2] (0:11.53)	0:25.34 [2] (0:12.52)	0:12.82 [2] (0:12.82)				
Average Speed [km/h]	52.0	69.5	64.0	58.5	56.2				
Top Speed [km/h]	69.3	70.6	67.7	60.4	57.0				
Avg. Dist. to Rail [m]	5.5	3.0	3.4	7.2	7.2				
Avg. Stride Freq. [Hz]	2.5	2.6	2.4	2.3	2.3				
Avg. Stride Length [m]	6.6	7.5	7.3	7.0	6.9				

RACING



Report Created: Sat 1 June 2024 14:13 GMT+10

[] Ranking at each section and finish

-:--- No data available at this section

NA No data available



Page 3/5

E

Т

Wild Buddy
3
0:10.94 (800m)
66.9 (800m)
Finished

Ladbrokes Cannon Park QLD Professional

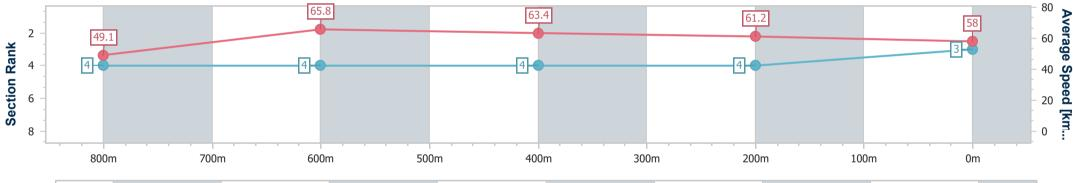
Race 2: Farewell Scott and Chris QTIS Two-Year-Old Handicap - 950m

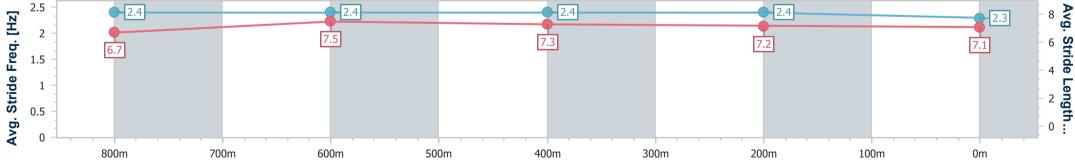


01 June 2024 - 13:57 Track Rating: Heavy 10, Weather: Overcast, Rail Position: +1.5m 1000m-930m, +0m Remainder

Section	Overall	800m	600m	400m	200m				
Section Times	0:58.07 [3] (0:10.99)	0:47.08 [4] (0:10.94)	0:36.14 [4] (0:11.70)	0:24.44 [4] (0:12.06)	0:12.38 [4] (0:12.38)				
Average Speed [km/h]	49.1	65.8	63.4	61.2	58.0				
Top Speed [km/h]	65.1	66.9	65.3	61.9	59.6				
Avg. Dist. to Rail [m]	6.0	4.4	4.6	8.1	8.9				
Avg. Stride Freq. [Hz]	2.4	2.4	2.4	2.4	2.3				
Avg. Stride Length [m]	6.7	7.5	7.3	7.2	7.1				

RACING





Report Created: Sat 1 June 2024 14:13 GMT+10

[] Ranking at each section and finish

-:--- No data available at this section

NA No data available



Page 4/5

Horse/Jockey Name	Isla Girl
Final Rank	4
Fastest Section Time (Section)	0:10.38 (Overall)
Top Speed [km/h] (Section)	70.2 (800m)
Race State	Finished

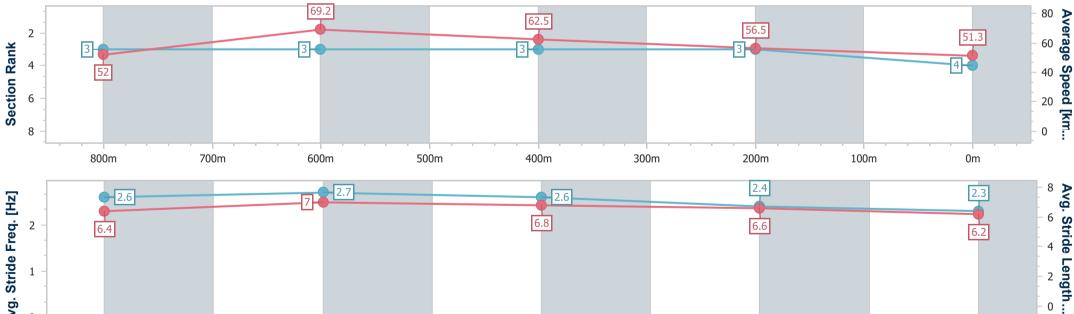
Race 2: Farewell Scott and Chris QTIS Two-Year-Old Handicap - 950m

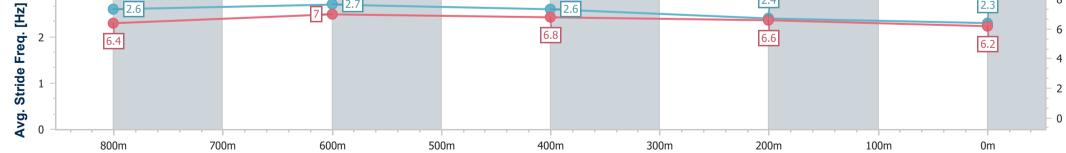


01 June 2024 - 13:57 Track Rating: Heavy 10, Weather: Overcast, Rail Position: +1.5m 1000m-930m, +0m Remainder

Section	Overall	800m	600m	400m	200m				
Section Times	0:59.30 [4] (0:10.38)	0:48.92 [3] (0:10.42)	0:38.50 [3] (0:11.57)	0:26.93 [3] (0:12.91)	0:14.02 [3] (0:14.02)				
Average Speed [km/h]	52.0	69.2	62.5	56.5	51.3				
Top Speed [km/h]	69.8	70.2	66.5	59.4	54.7				
Avg. Dist. to Rail [m]	1.9	0.7	1.5	6.3	8.5				
Avg. Stride Freq. [Hz]	2.6	2.7	2.6	2.4	2.3				
Avg. Stride Length [m]	6.4	7.0	6.8	6.6	6.2				

RACING





Report Created: Sat 1 June 2024 14:13 GMT+10

[] Ranking at each section and finish

No data available at this section -0----

No data available NA



Page 5/5



Race 3: Local Trade Supplies RATINGS BAND 0 - 55 Handicap - 950m

01 June 2024 - 14:34



Track Rating: Heavy 10, Weather: Overcast, Rail Position: +1.5m 1000m-930m, +0m Remainder

Section Field		3				Overall 0:56.24 (0:10.27)	800m 0:45.97 (0:10.41)	600m 0:35.56 (0:11.46)	400m 0:24.10 (0:11.76)	200m 0:12.34 (0:12.34)		Last 600m 0:35.56	
Rank	TAE	Horse/Jockey	Barrier	Top Speed [km/h]	Fastest Section						Margin		Distance Travelled [m]
1	4	VIBURNUM	4	70.0	0:10.27	0:56.24 [1]	0:45.97 [1]	0:35.56 [1]	0:24.10 [1]	0:12.34 [1]	0:56.24	0:35.56	
		Tyler Leslight		800m	Overall	(0:10.27)	(0:10.41)	(0:11.46)	(0:11.76)	(0:12.34)			
2	7	SONIC LIGHT	8	69.3	0:10.34	0:56.46 [2]	0:46.12 [2]	0:35.38 [4]	0:24.10 [3]	0:12.31 [3]	1.28L	0:35.38	-2
		Jackson Murphy		Overall	Overall	(0:10.34)	(0:10.74)	(0:11.28)	(0:11.79)	(0:12.31)			
3	2	OVOID	7	69.7	0:10.34	0:56.63 [3]	0:46.29 [3]	0:35.83 [2]	0:24.39 [2]	0:12.58 [2]	2.31L	0:35.83	-1
		Gabrielle Semmens		800m	Overall	(0:10.34)	(0:10.46)	(0:11.44)	(0:11.81)	(0:12.58)			
4	9	TANOSHI	9	70.5	0:10.48	0:56.81 [4]	0:46.21 [5]	0:35.73 [4]	0:24.28 [4]	0:12.39 [5]	3.35L	0:35.73	-1
		Erin Molloy		800m	800m	(0:10.60)	(0:10.48)	(0:11.45)	(0:11.89)	(0:12.39)			
5	6	IMPARDOO	6	70.6	0:10.42	0:56.82 [5]	0:46.09 [7]	0:35.67 [6]	0:24.21 [6]	0:12.40 [4]	3.4L	0:35.67	+0
		Ryan Wiggins		800m	800m	(0:10.73)	(0:10.42)	(0:11.46)	(0:11.81)	(0:12.40)			
6	10	SHEZAPEARLER	5	69.0	0:10.56	0:56.82 [6]	0:46.18 [6]	0:35.62 [7]	0:24.16 [7]	0:12.31 [6]	3.43L	0:35.62	-1
		Rebecca Wilson		800m	800m	(0:10.64)	(0:10.56)	(0:11.46)	(0:11.85)	(0:12.31)			
7	3	DELANCY	12	69.7	0:10.50	0:57.34 [7]	0:46.80 [4]	0:36.30 [3]	0:24.80 [5]	0:12.81 [7]	6.44L	0:36.30	+3
		Nathan Day		800m	800m	(0:10.54)	(0:10.50)	(0:11.50)	(0:11.99)	(0:12.81)			
8	1	MY ARTIE	11	69.7	0:10.52	0:57.54 [8]	0:46.71 [8]	0:36.19 [8]	0:24.73 [8]	0:12.85 [8]	7.64L	0:36.19	-1
		Ashley Butler		Overall	800m	(0:10.83)	(0:10.52)	(0:11.46)	(0:11.88)	(0:12.85)			

Scratched: Simply Beans (#8), Arrogant Heart (#11), Salika Diva (#12), He's All Power (#5)

(Note: Timing is based on position data) Report Created: Sat 1 June 2024 14:53 GMT+10

[] Ranking at each section and finish

No data available at this section -0-----

No data available NA

SCN Saddle cloth number DNF Did not finish

DNT

Did not track



Page 1/9

Horse/Jockey Name	Viburnum
Final Rank	1
Fastest Section Time (Section)	0:10.27 (Overall)
Top Speed [km/h] (Section)	70.0 (800m)
Race State	Finished



RACING

Ladbrokes Cannon Park QLD Professional Race 3: Local Trade Supplies RATINGS BAND 0 - 55 Handicap -950m



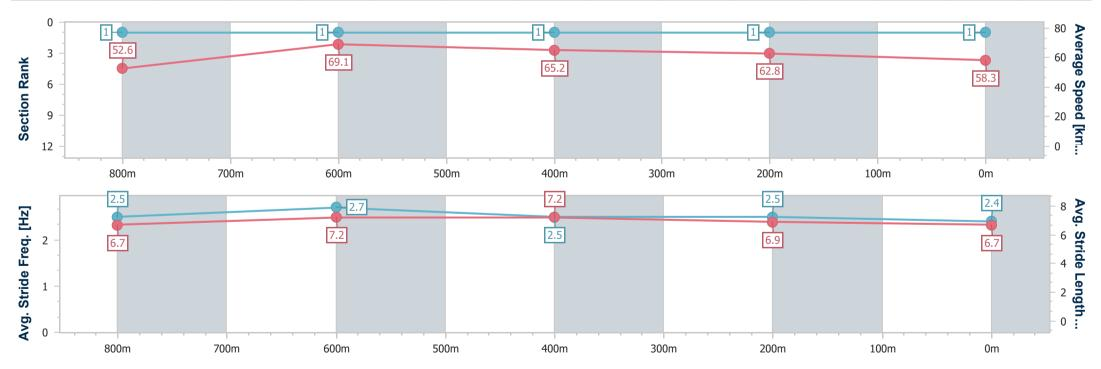
Page 2/9

TRIPLESDATA

01 June 2024 - 14:34 Track Rating: Heavy 10, Weather: Overcast, Rail Position: +1.5m 1000m-930m, +0m Remainder

data processed by

Section	Overall	800m	600m	400m	200m				
Section Times	0:56.24 [1] (0:10.27)	0:45.97 [1] (0:10.41)	0:35.56 [1] (0:11.46)	0:24.10 [1] (0:11.76)	0:12.34 [1] (0:12.34)				
Average Speed [km/h]	52.6	69.1	65.2	62.8	58.3				
Top Speed [km/h]	68.9	70.0	67.6	63.8	63.2				
Avg. Dist. to Rail [m]	4.0	4.5	6.0	9.2	8.3				
Avg. Stride Freq. [Hz]	2.5	2.7	2.5	2.5	2.4				
Avg. Stride Length [m]	6.7	7.2	7.2	6.9	6.7				



Report Created: Sat 1 June 2024 14:53 GMT+10

[] Ranking at each section and finish

No data available at this section -0----

No data available NA

Horse/Jockey Name	Sonic Light
Final Rank	2
Fastest Section Time (Section)	0:10.34 (Overall)
Top Speed [km/h] (Section)	69.3 (Overall)
Race State	Finished

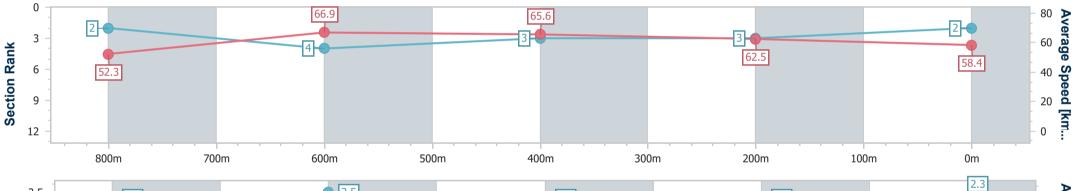
RACING

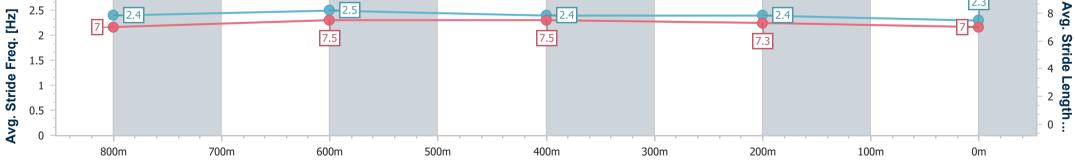
Ladbrokes Cannon Park QLD Professional Race 3: Local Trade Supplies RATINGS BAND 0 - 55 Handicap -950m



01 June 2024 - 14:34 Track Rating: Heavy 10, Weather: Overcast, Rail Position: +1.5m 1000m-930m, +0m Remainder

Section	Overall	800m	600m	400m	200m				
Section Times	0:56.46 [2] (0:10.34)	0:46.12 [2] (0:10.74)	0:35.38 [4] (0:11.28)	0:24.10 [3] (0:11.79)	0:12.31 [3] (0:12.31)				
Average Speed [km/h]	52.3	66.9	65.6	62.5	58.4				
Top Speed [km/h]	69.3	68.9	67.3	63.2	62.1				
Avg. Dist. to Rail [m]	6.4	5.2	4.3	7.8	6.7				
Avg. Stride Freq. [Hz]	2.4	2.5	2.4	2.4	2.3				
Avg. Stride Length [m]	7.0	7.5	7.5	7.3	7.0				





Report Created: Sat 1 June 2024 14:53 GMT+10

[] Ranking at each section and finish

No data available at this section -0----

No data available NA



Page 3/9

Horse/Jockey Name	Ovoid
Final Rank	3
Fastest Section Time (Section)	0:10.34 (Overall)
Top Speed [km/h] (Section)	69.7 (800m)
Race State	Finished



RACING

Ladbrokes Cannon Park QLD Professional Race 3: Local Trade Supplies RATINGS BAND 0 - 55 Handicap -950m



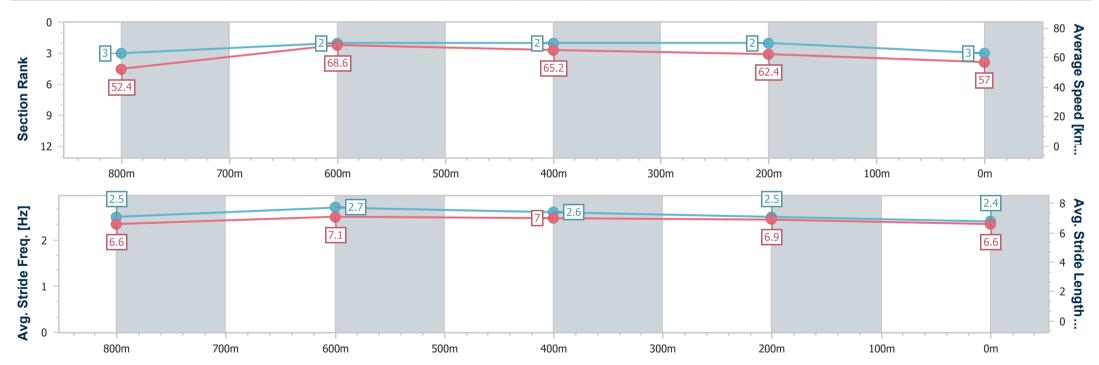
Page 4/9

TRIPLESDATA

01 June 2024 - 14:34 Track Rating: Heavy 10, Weather: Overcast, Rail Position: +1.5m 1000m-930m, +0m Remainder

data processed by

Section	Overall	800m	600m	400m	200m				
Section Times	0:56.63 [3] (0:10.34)	0:46.29 [3] (0:10.46)	0:35.83 [2] (0:11.44)	0:24.39 [2] (0:11.81)	0:12.58 [2] (0:12.58)				
Average Speed [km/h]	52.4	68.6	65.2	62.4	57.0				
Top Speed [km/h]	69.3	69.7	67.2	64.5	60.3				
Avg. Dist. to Rail [m]	5.6	4.7	5.5	8.2	7.2				
Avg. Stride Freq. [Hz]	2.5	2.7	2.6	2.5	2.4				
Avg. Stride Length [m]	6.6	7.1	7.0	6.9	6.6				



Report Created: Sat 1 June 2024 14:53 GMT+10

[] Ranking at each section and finish

No data available at this section -0----

NA No data available

Horse/Jockey Name Tanoshi	
Final Rank 4	
Fastest Section Time (Section)0:10.48	(800m)
Top Speed [km/h] (Section) 70.5 (80	Dm)
Race State Finished	I

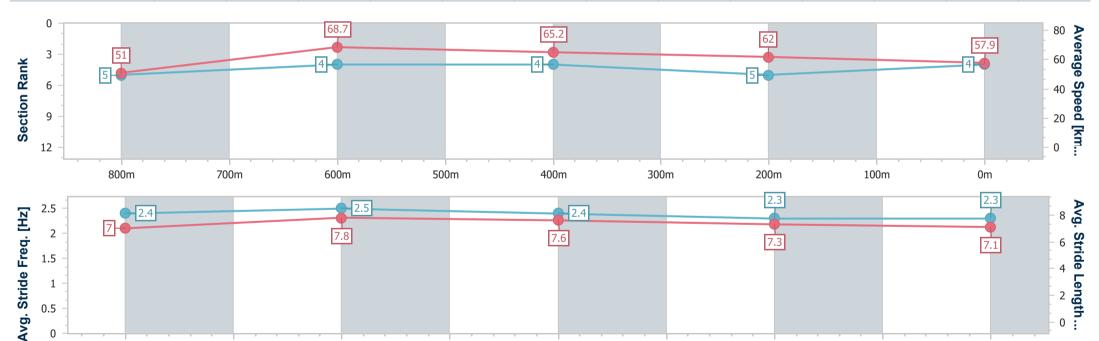
Race 3: Local Trade Supplies RATINGS BAND 0 - 55 Handicap -950m 01 June 2024 - 14:34



Track Rating: Heavy 10, Weather: Overcast, Rail Position: +1.5m 1000m-930m, +0m Remainder

Section	Overall	800m	600m	400m	200m				
Section Times	0:56.81 [4] (0:10.60)	0:46.21 [5] (0:10.48)	0:35.73 [4] (0:11.45)	0:24.28 [4] (0:11.89)	0:12.39 [5] (0:12.39)				
Average Speed [km/h]	51.0	68.7	65.2	62.0	57.9				
Top Speed [km/h]	67.7	70.5	67.5	63.5	60.5				
Avg. Dist. to Rail [m]	9.0	8.4	6.3	7.1	6.5				
Avg. Stride Freq. [Hz]	2.4	2.5	2.4	2.3	2.3				
Avg. Stride Length [m]	7.0	7.8	7.6	7.3	7.1				

RACING



400m

300m

200m

100m

data processed by

0m

TRIPLESDATA

Page 5/9

Report Created: Sat 1 June 2024 14:53 GMT+10

700m

600m

500m

800m

[] Ranking at each section and finish

-:--- No data available at this section

NA No data available

Impardoo
5
0:10.42 (800m)
70.6 (800m)
Finished

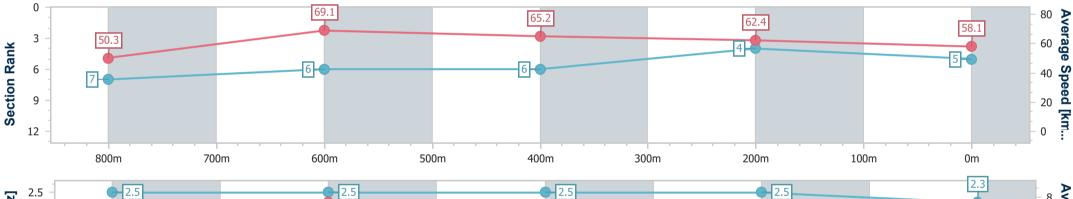
Race 3: Local Trade Supplies RATINGS BAND 0 - 55 Handicap -950m 01 June 2024 - 14:34

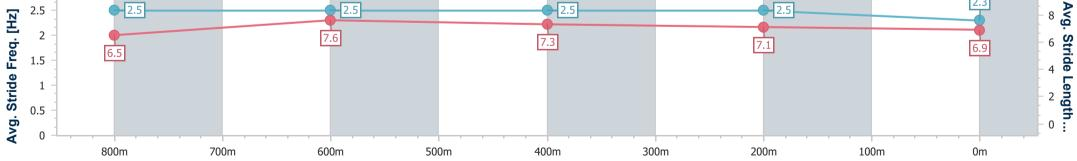


Track Rating: Heavy 10, Weather: Overcast, Rail Position: +1.5m 1000m-930m, +0m Remainder

Section	Overall	800m	600m	400m	200m				
Section Times	0:56.82 [5] (0:10.73)	0:46.09 [7] (0:10.42)	0:35.67 [6] (0:11.46)	0:24.21 [6] (0:11.81)	0:12.40 [4] (0:12.40)				
Average Speed [km/h]	50.3	69.1	65.2	62.4	58.1				
Top Speed [km/h]	68.8	70.6	66.9	64.0	61.4				
Avg. Dist. to Rail [m]	3.5	3.5	5.4	8.4	9.6				
Avg. Stride Freq. [Hz]	2.5	2.5	2.5	2.5	2.3				
Avg. Stride Length [m]	6.5	7.6	7.3	7.1	6.9				

RACING





Report Created: Sat 1 June 2024 14:53 GMT+10

[] Ranking at each section and finish

-:--- No data available at this section

NA No data available



Page 6/9

E

Т

Shezapearler
6
0:10.56 (800m)
69.0 (800m)
Finished

Ladbrokes Cannon Park QLD Professional

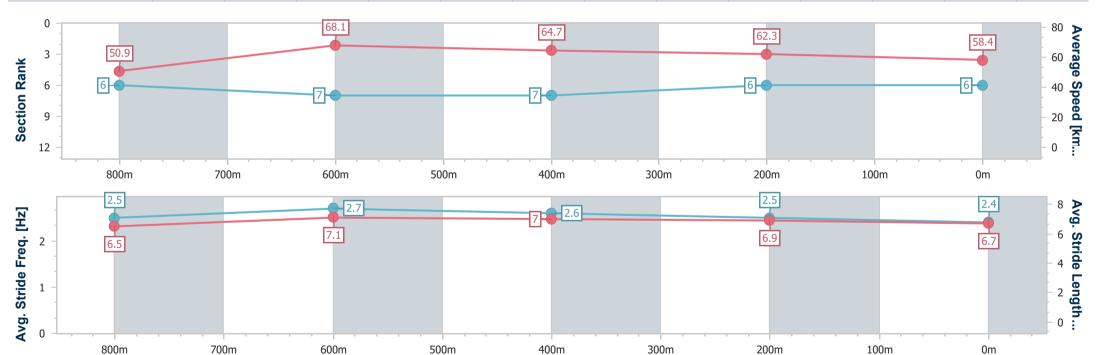
Race 3: Local Trade Supplies RATINGS BAND 0 - 55 Handicap -950m 01 June 2024 - 14:34



Track Rating: Heavy 10, Weather: Overcast, Rail Position: +1.5m 1000m-930m, +0m Remainder

Section	Overall	800m	600m	400m	200m				
Section Times	0:56.82 [6] (0:10.64)	0:46.18 [6] (0:10.56)	0:35.62 [7] (0:11.46)	0:24.16 [7] (0:11.85)	0:12.31 [6] (0:12.31)				
Average Speed [km/h]	50.9	68.1	64.7	62.3	58.4				
Top Speed [km/h]	66.5	69.0	67.7	63.2	61.6				
Avg. Dist. to Rail [m]	4.2	4.1	4.9	7.3	5.7				
Avg. Stride Freq. [Hz]	2.5	2.7	2.6	2.5	2.4				
Avg. Stride Length [m]	6.5	7.1	7.0	6.9	6.7				

RACING



Report Created: Sat 1 June 2024 14:53 GMT+10

[] Ranking at each section and finish

-:--- No data available at this section

NA No data available



Page 7/9

E

Т

Delancy
7
0:10.50 (800m)
69.7 (800m)
Finished

Ladbrokes Cannon Park QLD Professional

Race 3: Local Trade Supplies RATINGS BAND 0 - 55 Handicap -950m 01 June 2024 - 14:34



Page 8/9

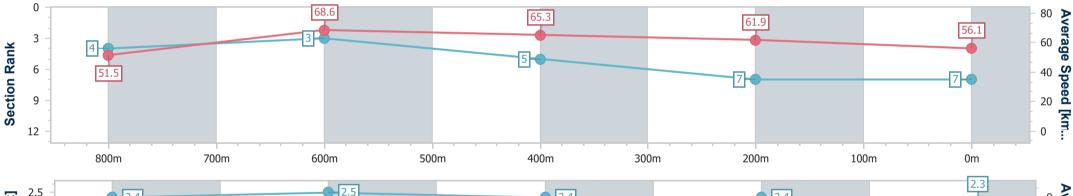
TRIPLESDATA

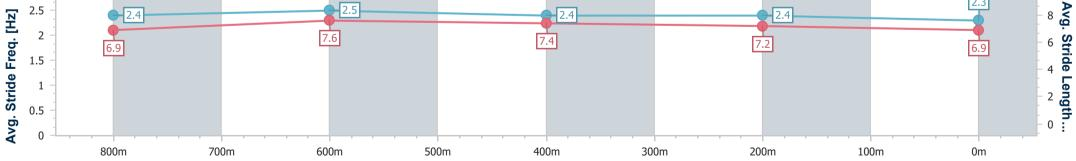
Track Rating: Heavy 10, Weather: Overcast, Rail Position: +1.5m 1000m-930m, +0m Remainder

data processed by

Section	Overall	800m	600m	400m	200m				
Section Times	0:57.34 [7] (0:10.54)	0:46.80 [4] (0:10.50)	0:36.30 [3] (0:11.50)	0:24.80 [5] (0:11.99)	0:12.81 [7] (0:12.81)				
Average Speed [km/h]	51.5	68.6	65.3	61.9	56.1				
Top Speed [km/h]	68.9	69.7	67.1	63.9	59.7				
Avg. Dist. to Rail [m]	10.6	7.6	7.2	10.1	10.2				
Avg. Stride Freq. [Hz]	2.4	2.5	2.4	2.4	2.3				
Avg. Stride Length [m]	6.9	7.6	7.4	7.2	6.9				

RACING





Report Created: Sat 1 June 2024 14:53 GMT+10

[] Ranking at each section and finish

-:--- No data available at this section

NA No data available

My Artie
8
0:10.52 (800m)
69.7 (Overall)
Finished

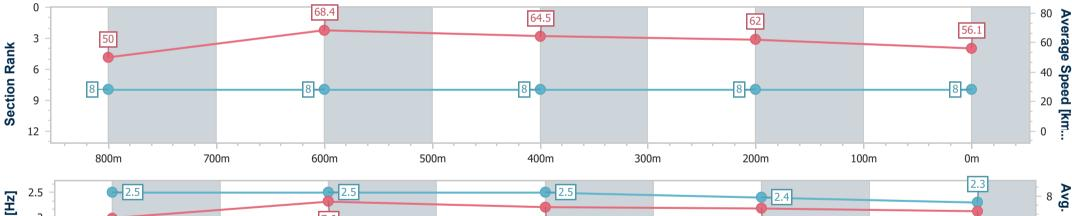
RACING

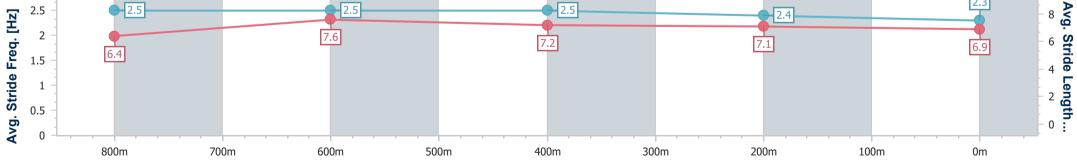
Race 3: Local Trade Supplies RATINGS BAND 0 - 55 Handicap -950m 01 June 2024 - 14:34



Track Rating: Heavy 10, Weather: Overcast, Rail Position: +1.5m 1000m-930m, +0m Remainder

Section	Overall	800m	600m	400m	200m				
Section Times	0:57.54 [8] (0:10.83)	0:46.71 [8] (0:10.52)	0:36.19 [8] (0:11.46)	0:24.73 [8] (0:11.88)	0:12.85 [8] (0:12.85)				
Average Speed [km/h]	50.0	68.4	64.5	62.0	56.1				
Top Speed [km/h]	69.7	69.6	67.3	64.8	59.0				
Avg. Dist. to Rail [m]	6.0	5.2	5.2	9.0	10.4				
Avg. Stride Freq. [Hz]	2.5	2.5	2.5	2.4	2.3				
Avg. Stride Length [m]	6.4	7.6	7.2	7.1	6.9				





Report Created: Sat 1 June 2024 14:53 GMT+10

[] Ranking at each section and finish

-:--- No data available at this section

NA No data available



Page 9/9



Race 4: Ladbrokes Communities BENCHMARK 70 Handicap - 950m

01 June 2024 - 15:07



Track Rating: Heavy 10, Weather: Overcast, Rail Position: +1.5m 1000m-930m, +0m Remainder

Section Field		;				Overall 0:55.61 (0:10.15)	800m 0:45.46 (0:10.64)	600m 0:34.82 (0:11.22)	400m 0:23.60 (0:11.57)	200m 0:12.03 (0:12.03)		Last 600m 0:34.82	
Rank	TAE	Horse/Jockey	Barrier	Top Speed [km/h]	Fastest Section						Margin		Distance Travelled [m]
1	3	GULF OF LION	6	69.4	0:10.53	0:55.61 [1]	0:45.08 [7]	0:34.52 [6]	0:23.38 [4]	0:11.96 [2]	0:55.61	0:34.52	
		Nathan Day		Overall	Overall	(0:10.53)	(0:10.56)	(0:11.14)	(0:11.42)	(0:11.96)			
2	8	WELL IN SIGHT	8	70.7	0:10.46	0:55.66 [2]	0:45.20 [6]	0:34.63 [4]	0:23.65 [1]	0:12.08 [1]	0.3L	0:34.63	-4
		Erin Molloy		800m	Overall	(0:10.46)	(0:10.57)	(0:10.98)	(0:11.57)	(0:12.08)			
3	2	CALL ME MO	5	68.1	0:10.46	0:56.17 [3]	0:45.71 [5]	0:34.97 [7]	0:23.83 [5]	0:12.15 [5]	3.29L	0:34.97	-7
		Ashley Butler		800m	Overall	(0:10.46)	(0:10.74)	(0:11.14)	(0:11.68)	(0:12.15)			
4	5	BEAUTY BOOM	2	69.4	0:10.45	0:56.21 [4]	0:45.76 [4]	0:35.20 [3]	0:23.98 [3]	0:12.24 [3]	3.57L	0:35.20	-7
		Zac Sprie		800m	Overall	(0:10.45)	(0:10.56)	(0:11.22)	(0:11.74)	(0:12.24)			
5	6	REGAL CONQUEROR	7	68.3	0:10.25	0:56.52 [5]	0:46.27 [2]	0:35.55 [2]	0:24.16 [6]	0:12.39 [6]	5.34L	0:35.55	-5
		Jackson Murphy		800m	Overall	(0:10.25)	(0:10.72)	(0:11.39)	(0:11.77)	(0:12.39)			
6	10	COURTING SARA	4	67.3	0:10.58	0:56.67 [6]	0:46.09 [8]	0:35.28 [9]	0:23.86 [9]	0:12.21 [7]	6.26L	0:35.28	-4
		Rebecca Wilson		800m	Overall	(0:10.58)	(0:10.81)	(0:11.42)	(0:11.65)	(0:12.21)			
7	9	CHOIR BOY	9	69.8	0:10.65	0:56.71 [7]	0:46.06 [9]	0:35.33 [8]	0:23.84 [10]	0:12.18 [9]	6.46L	0:35.33	-1
		Jason Taylor		Overall	Overall	(0:10.65)	(0:10.73)	(0:11.49)	(0:11.66)	(0:12.18)			
8	1	ALI'S JAB	3	69.4	0:10.15	0:56.87 [8]	0:46.72 [1]	0:36.08 [1]	0:24.80 [2]	0:12.86 [4]	7.4L	0:36.08	-2
		Gabrielle Semmens		800m	Overall	(0:10.15)	(0:10.64)	(0:11.28)	(0:11.94)	(0:12.86)			
9	7	SPILL THE TEARS	1	68.1	0:10.72	0:56.92 [9]	0:46.13 [10]	0:35.41 [10]	0:24.17 [7]	0:12.35 [10]	7.71L	0:35.41	-8
		s Lauren		800m	800m	(0:10.79)	(0:10.72)	(0:11.24)	(0:11.82)	(0:12.35)			
10	4	BOHO BEAUTY	10	68.4	0:10.38	0:57.28 [10]	0:46.90 [3]	0:36.20 [5]	0:24.52 [8]	0:12.78 [8]	9.82L	0:36.20	+4
		Ryan Wiggins		800m	Overall	(0:10.38)	(0:10.70)	(0:11.68)	(0:11.74)	(0:12.78)			

Report Created: Sat 1 June 2024 15:25 GMT+10 (Note: Timing is based on position data)

- [] Ranking at each section and finish
- -:--- No data available at this section

NA No data available

SCN Saddle cloth number

DNF Did not finish

DNT Did not track



Page 1/11

Т

Horse/Jockey Name	Gulf Of Lion
Final Rank	1
Fastest Section Time (Section)	0:10.53 (Overall)
Top Speed [km/h] (Section)	69.4 (Overall)
Race State	Finished

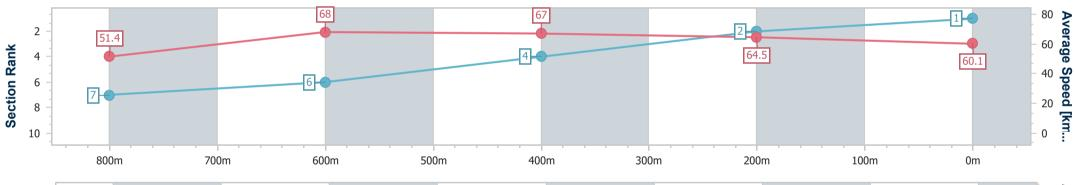
Racing Rac

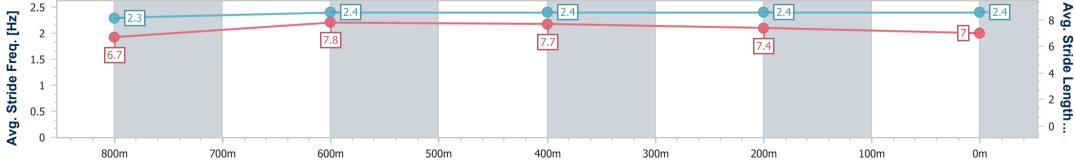
Ladbrokes Cannon Park QLD Professional Race 4: Ladbrokes Communities BENCHMARK 70 Handicap -950m



01 June 2024 - 15:07 Track Rating: Heavy 10, Weather: Overcast, Rail Position: +1.5m 1000m-930m, +0m Remainder

Section	Overall	800m	600m	400m	200m			
Section Times	0:55.61 [1] (0:10.53)	0:45.08 [7] (0:10.56)	0:34.52 [6] (0:11.14)	0:23.38 [4] (0:11.42)	0:11.96 [2] (0:11.96)			
Average Speed [km/h]	51.4	68.0	67.0	64.5	60.1			
Top Speed [km/h]	69.4	69.1	68.5	66.0	64.1			
Avg. Dist. to Rail [m]	7.6	5.6	5.8	7.0	7.8			
Avg. Stride Freq. [Hz]	2.3	2.4	2.4	2.4	2.4			
Avg. Stride Length [m]	6.7	7.8	7.7	7.4	7.0			





Report Created: Sat 1 June 2024 15:25 GMT+10

[] Ranking at each section and finish

-:--- No data available at this section

NA No data available



Page 2/11

Horse/Jockey Name	Well In Sight
Final Rank	2
Fastest Section Time (Section)	0:10.46 (Overall)
Top Speed [km/h] (Section)	70.7 (800m)
Race State	Finished

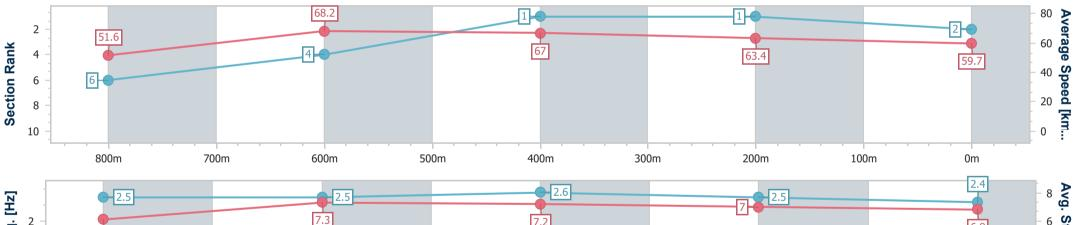
RACING

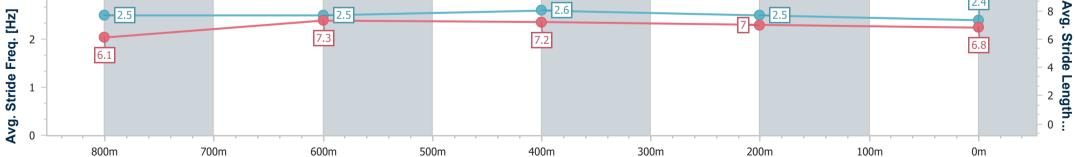
Ladbrokes Cannon Park QLD Professional Race 4: Ladbrokes Communities BENCHMARK 70 Handicap 950m 01 June 2024 - 15:07



Track Rating: Heavy 10, Weather: Overcast, Rail Position: +1.5m 1000m-930m, +0m Remainder

Section	Overall	800m	600m	400m	200m				
Section Times	0:55.66 [2] (0:10.46)	0:45.20 [6] (0:10.57)	0:34.63 [4] (0:10.98)	0:23.65 [1] (0:11.57)	0:12.08 [1] (0:12.08)				
Average Speed [km/h]	51.6	68.2	67.0	63.4	59.7				
Top Speed [km/h]	69.8	70.7	68.6	65.0	62.4				
Avg. Dist. to Rail [m]	3.4	1.2	3.0	6.4	8.3				
Avg. Stride Freq. [Hz]	2.5	2.5	2.6	2.5	2.4				
Avg. Stride Length [m]	6.1	7.3	7.2	7.0	6.8				





Report Created: Sat 1 June 2024 15:25 GMT+10

[] Ranking at each section and finish

No data available at this section -0----

No data available NA



Page 3/11

Т

Horse/Jockey Name	Call Me Mo
Final Rank	3
Fastest Section Time (Section)	0:10.46 (Overall)
Top Speed [km/h] (Section)	68.1 (800m)
Race State	Finished



Ladbrokes Cannon Park QLD Professional Race 4: Ladbrokes Communities BENCHMARK 70 Handicap 950m



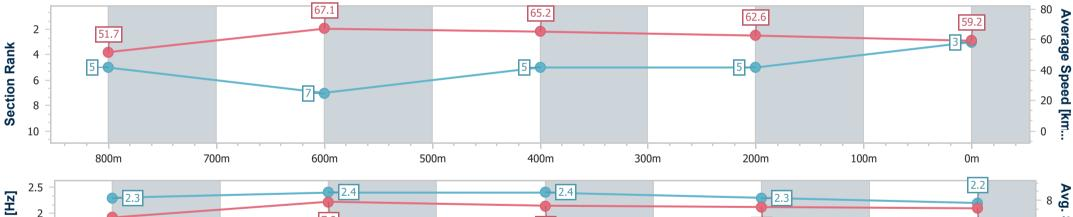
Page 4/11

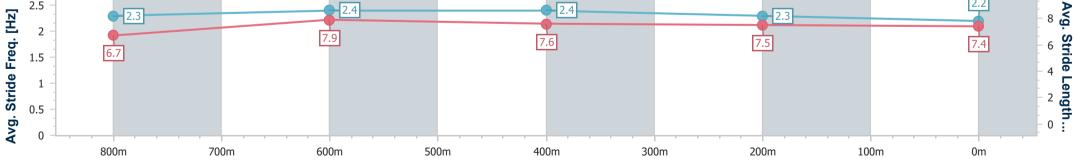
TRIPLESDATA

01 June 2024 - 15:07 Track Rating: Heavy 10, Weather: Overcast, Rail Position: +1.5m 1000m-930m, +0m Remainder

data processed by

Section	Overall	800m	600m	400m	200m			
Section Times	0:56.17 [3] (0:10.46)	0:45.71 [5] (0:10.74)	0:34.97 [7] (0:11.14)	0:23.83 [5] (0:11.68)	0:12.15 [5] (0:12.15)			
Average Speed [km/h]	51.7	67.1	65.2	62.6	59.2			
Top Speed [km/h]	67.5	68.1	67.1	63.5	61.8			
Avg. Dist. to Rail [m]	5.0	3.0	1.9	5.7	8.2			
Avg. Stride Freq. [Hz]	2.3	2.4	2.4	2.3	2.2			
Avg. Stride Length [m]	6.7	7.9	7.6	7.5	7.4			





Report Created: Sat 1 June 2024 15:25 GMT+10

[] Ranking at each section and finish

No data available at this section -0----

No data available NA

Horse/Jockey Name	Beauty Boom
Final Rank	4
Fastest Section Time (Section)	0:10.45 (Overall)
Top Speed [km/h] (Section)	69.4 (800m)
Race State	Finished

RACING

Ladbrokes Cannon Park QLD Professional Race 4: Ladbrokes Communities BENCHMARK 70 Handicap 950m 01 June 2024 - 15:07



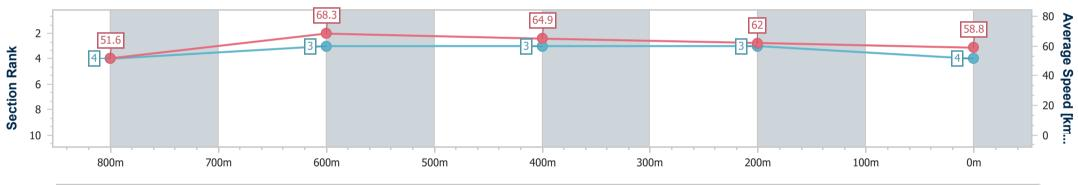
Page 5/11

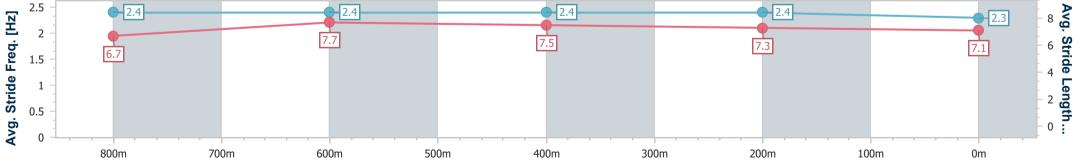
TRIPLESDATA

Track Rating: Heavy 10, Weather: Overcast, Rail Position: +1.5m 1000m-930m, +0m Remainder

data processed by

Section	Overall	800m	600m	400m	200m				
Section Times	0:56.21 [4] (0:10.45)	0:45.76 [4] (0:10.56)	0:35.20 [3] (0:11.22)	0:23.98 [3] (0:11.74)	0:12.24 [3] (0:12.24)				
Average Speed [km/h]	51.6	68.3	64.9	62.0	58.8				
Top Speed [km/h]	69.2	69.4	68.4	62.7	60.7				
Avg. Dist. to Rail [m]	1.6	1.3	2.1	4.2	4.8				
Avg. Stride Freq. [Hz]	2.4	2.4	2.4	2.4	2.3				
Avg. Stride Length [m]	6.7	7.7	7.5	7.3	7.1				





Report Created: Sat 1 June 2024 15:25 GMT+10

[] Ranking at each section and finish

No data available at this section -0----

No data available NA

Horse/Jockey Name	Regal Conqueror
Final Rank	5
Fastest Section Time (Section)	0:10.25 (Overall)
Top Speed [km/h] (Section)	68.3 (800m)
Race State	Finished

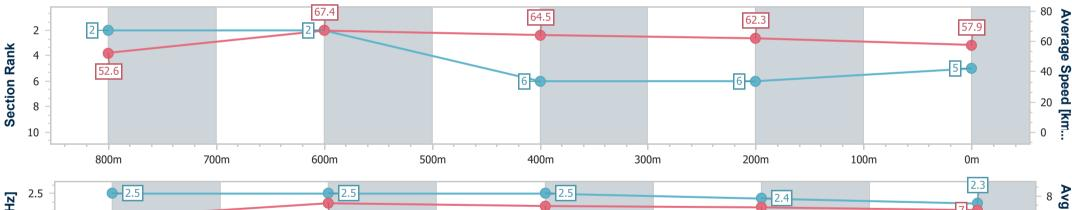


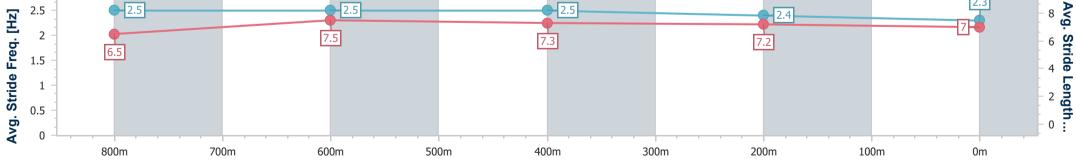
Ladbrokes Cannon Park QLD Professional Race 4: Ladbrokes Communities BENCHMARK 70 Handicap 950m



01 June 2024 - 15:07 Track Rating: Heavy 10, Weather: Overcast, Rail Position: +1.5m 1000m-930m, +0m Remainder

Section	Overall	800m	600m	400m	200m			
Section Times	0:56.52 [5] (0:10.25)	0:46.27 [2] (0:10.72)	0:35.55 [2] (0:11.39)	0:24.16 [6] (0:11.77)	0:12.39 [6] (0:12.39)			
Average Speed [km/h]	52.6	67.4	64.5	62.3	57.9			
Top Speed [km/h]	68.0	68.3	66.6	63.2	60.7			
Avg. Dist. to Rail [m]	7.6	4.8	4.0	6.9	9.4			
Avg. Stride Freq. [Hz]	2.5	2.5	2.5	2.4	2.3			
Avg. Stride Length [m]	6.5	7.5	7.3	7.2	7.0			





Report Created: Sat 1 June 2024 15:25 GMT+10

[] Ranking at each section and finish

No data available at this section -0----

No data available NA



Page 6/11

Horse/Jockey Name Courting Sara Final Rank 6 Fastest Section Time (Section) 0:10.58 (Overall)
Eastast Sastian Time (Sastian) 0:10 59 (Overall)
Top Speed [km/h] (Section) 67.3 (800m)
Race State Finished

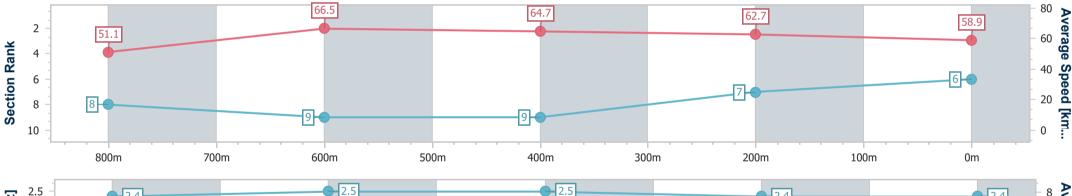


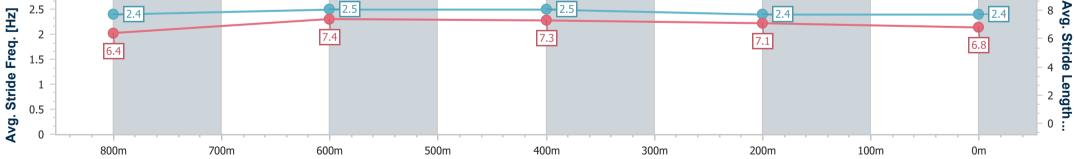
Ladbrokes Cannon Park QLD Professional Race 4: Ladbrokes Communities BENCHMARK 70 Handicap 950m



01 June 2024 - 15:07 Track Rating: Heavy 10, Weather: Overcast, Rail Position: +1.5m 1000m-930m, +0m Remainder

Section	Overall	800m	600m	400m	200m				
Section Times	0:56.67 [6] (0:10.58)	0:46.09 [8] (0:10.81)	0:35.28 [9] (0:11.42)	0:23.86 [9] (0:11.65)	0:12.21 [7] (0:12.21)				
Average Speed [km/h]	51.1	66.5	64.7	62.7	58.9				
Top Speed [km/h]	66.9	67.3	66.6	64.7	62.9				
Avg. Dist. to Rail [m]	4.2	4.3	3.8	5.7	4.2				
Avg. Stride Freq. [Hz]	2.4	2.5	2.5	2.4	2.4				
Avg. Stride Length [m]	6.4	7.4	7.3	7.1	6.8				





Report Created: Sat 1 June 2024 15:25 GMT+10

[] Ranking at each section and finish

No data available at this section -0----

No data available NA



Page 7/11

Horse/Jockey Name	Choir Boy
Final Rank	7
Fastest Section Time (Section)	0:10.65 (Overall)
Top Speed [km/h] (Section)	69.8 (Overall)
Race State	Finished



Ladbrokes Cannon Park QLD Professional Race 4: Ladbrokes Communities BENCHMARK 70 Handicap -950m



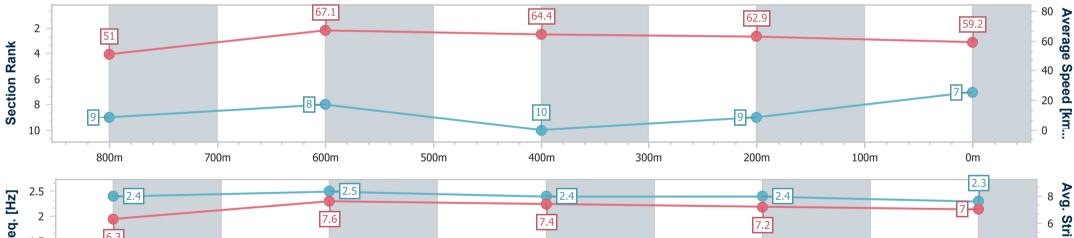
Page 8/11

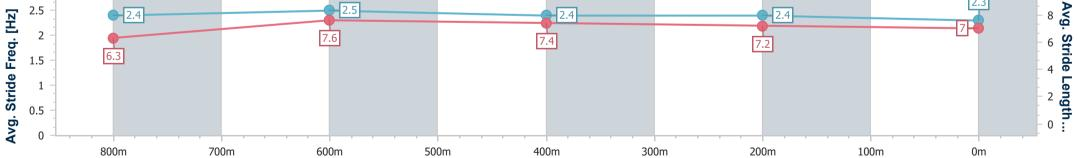
TRIPLESDATA

01 June 2024 - 15:07 Track Rating: Heavy 10, Weather: Overcast, Rail Position: +1.5m 1000m-930m, +0m Remainder

data processed by

Section	Overall	800m	600m	400m	200m			
Section Times	0:56.71 [7] (0:10.65)	0:46.06 [9] (0:10.73)	0:35.33 [8] (0:11.49)	0:23.84 [10] (0:11.66)	0:12.18 [9] (0:12.18)			
Average Speed [km/h]	51.0	67.1	64.4	62.9	59.2			
Top Speed [km/h]	69.8	69.6	66.3	63.9	62.9			
Avg. Dist. to Rail [m]	8.6	6.7	4.9	7.3	8.0			
Avg. Stride Freq. [Hz]	2.4	2.5	2.4	2.4	2.3			
Avg. Stride Length [m]	6.3	7.6	7.4	7.2	7.0			





Report Created: Sat 1 June 2024 15:25 GMT+10

[] Ranking at each section and finish

-:--- No data available at this section

NA No data available

Ali's Jab
8
0:10.15 (Overall)
69.4 (800m)
Finished



Ladbrokes Cannon Park QLD Professional Race 4: Ladbrokes Communities BENCHMARK 70 Handicap 950m

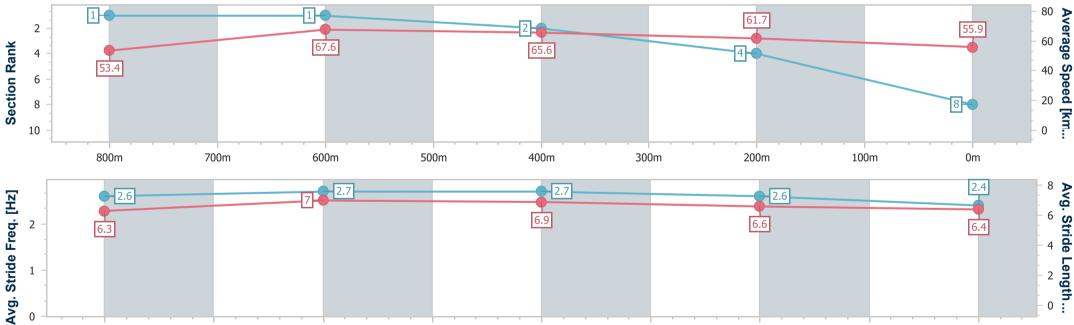


Page 9/11

01 June 2024 - 15:07 Track Rating: Heavy 10, Weather: Overcast, Rail Position: +1.5m 1000m-930m, +0m Remainder

data processed by

Section	Overall	800m	600m	400m	200m				
Section Times	0:56.87 [8] (0:10.15)	0:46.72 [1] (0:10.64)	0:36.08 [1] (0:11.28)	0:24.80 [2] (0:11.94)	0:12.86 [4] (0:12.86)				
Average Speed [km/h]	53.4	67.6	65.6	61.7	55.9				
Top Speed [km/h]	68.7	69.4	67.3	63.8	59.8				
Avg. Dist. to Rail [m]	5.9	4.3	4.6	6.5	6.7				
Avg. Stride Freq. [Hz]	2.6	2.7	2.7	2.6	2.4				
Avg. Stride Length [m]	6.3	7.0	6.9	6.6	6.4				



0 800m 700m 600m 500m 400m 300m 200m 100m 0m

Report Created: Sat 1 June 2024 15:25 GMT+10

[] Ranking at each section and finish

No data available at this section -0----

No data available NA

1	

Horse/Jockey Name	Spill The Tears
Final Rank	9
Fastest Section Time (Section)	0:10.72 (800m)
Top Speed [km/h] (Section)	68.1 (800m)
Race State	Finished

Ladbrokes Cannon Park QLD Professional Race 4: Ladbrokes Communities BENCHMARK 70 Handicap 950m 01 June 2024 - 15:07

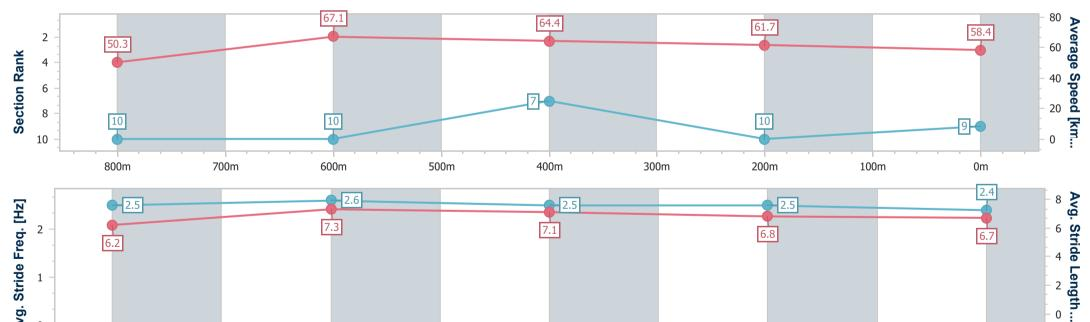


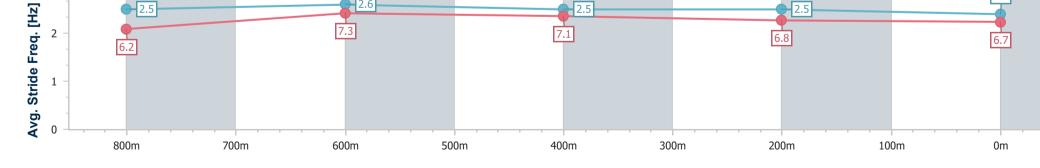
Page 10/11

Track Rating: Heavy 10, Weather: Overcast, Rail Position: +1.5m 1000m-930m, +0m Remainder

data processed by

Section	Overall	800m	600m	400m	200m				
Section Times	0:56.92 [9] (0:10.79)	0:46.13 [10] (0:10.72)	0:35.41 [10] (0:11.24)	0:24.17 [7] (0:11.82)	0:12.35 [10] (0:12.35)				
Average Speed [km/h]	50.3	67.1	64.4	61.7	58.4				
Top Speed [km/h]	66.6	68.1	66.9	62.3	60.7				
Avg. Dist. to Rail [m]	0.7	0.3	1.0	4.4	3.2				
Avg. Stride Freq. [Hz]	2.5	2.6	2.5	2.5	2.4				
Avg. Stride Length [m]	6.2	7.3	7.1	6.8	6.7				





Report Created: Sat 1 June 2024 15:25 GMT+10

[] Ranking at each section and finish

No data available at this section -0----

No data available NA

Т

Horse/Jockey Name Boho	Beauty
Final Rank 10	
Fastest Section Time (Section) 0:10.3	8 (Overall)
Top Speed [km/h] (Section) 68.4 (8	00m)
Race State Finish	ed

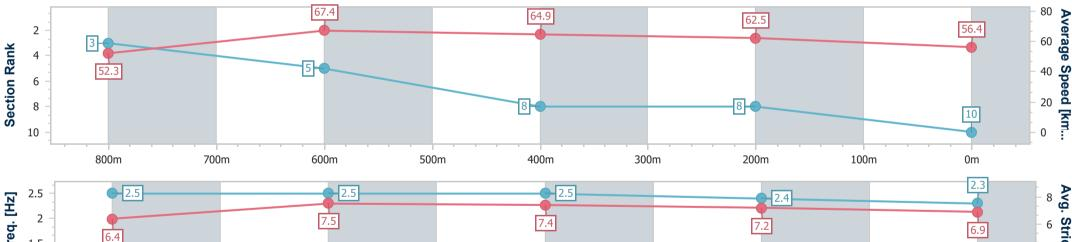
La Race 4: L

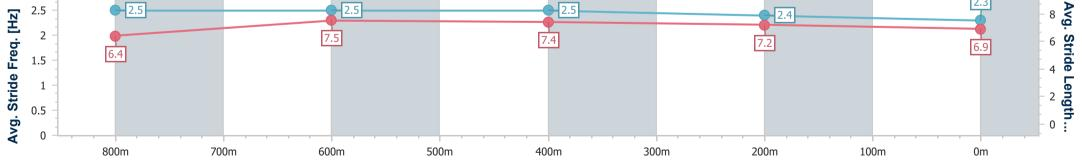
Ladbrokes Cannon Park QLD Professional Race 4: Ladbrokes Communities BENCHMARK 70 Handicap -950m 01 June 2024 - 15:07



Track Rating: Heavy 10, Weather: Overcast, Rail Position: +1.5m 1000m-930m, +0m Remainder

Section	Overall	800m	600m	400m	200m				
Section Times	0:57.28 [10] (0:10.38)	0:46.90 [3] (0:10.70)	0:36.20 [5] (0:11.68)	0:24.52 [8] (0:11.74)	0:12.78 [8] (0:12.78)				
Average Speed [km/h]	52.3	67.4	64.9	62.5	56.4				
Top Speed [km/h]	66.6	68.4	66.9	63.9	60.8				
Avg. Dist. to Rail [m]	12.2	8.9	8.8	6.7	7.2				
Avg. Stride Freq. [Hz]	2.5	2.5	2.5	2.4	2.3				
Avg. Stride Length [m]	6.4	7.5	7.4	7.2	6.9				





Report Created: Sat 1 June 2024 15:25 GMT+10

[] Ranking at each section and finish

-:--- No data available at this section

NA No data available



Page 11/11



Race 5: Traffic Services BENCHMARK 65 Handicap - 1250m

01 June 2024 - 15:42



Track Rating: Heavy 10, Weather: Overcast, Rail Position: +1.5m 1000m-930m, +0m Remainder

Sectio Field		S				Overall 1:15.68 (0:16.20)	1000m 0:59.48 (0:11.12)	800m 0:48.36 (0:11.14)	600m 0:37.22 (0:11.92)	400m 0:25.30 (0:12.57)	200m 0:12.73 (0:12.73)		Last 600m 0:37.22	
Rank	TAE	3 Horse/Jockey	Barrier	Top Speed [km/h]	Fastest Section							Margin		Distance Travelled [m]
1	7	CROWNING MOMENT	5	68.0	0:11.08	1:15.68 [1]	0:58.93 [6]	0:47.85 [6]	0:36.50 [6]	0:24.79 [6]	0:12.54 [2]	1:15.68	0:36.50	
		Jackson Murphy		Overall	1000m	(0:16.75)	(0:11.08)	(0:11.35)	(0:11.71)	(0:12.25)	(0:12.54)			
2	3	SPIRIT MEISTER	4	66.5	0:11.23	1:16.27 [2]	0:59.75 [5]	0:48.52 [5]	0:37.22 [5]	0:25.41 [4]	0:12.90 [5]	3.47L	0:37.22	+1
		Nathan Day		Overall	1000m	(0:16.52)	(0:11.23)	(0:11.30)	(0:11.81)	(0:12.51)	(0:12.90)			
3	2	UNDER THE LIMIT	9	67.8	0:11.02	1:16.47 [3]	1:00.17 [2]	0:49.15 [1]	0:37.95 [2]	0:26.00 [2]	0:13.31 [3]	4.68L	0:37.95	-4
		Gabrielle Semmens		Overall	1000m	(0:16.30)	(0:11.02)	(0:11.20)	(0:11.95)	(0:12.69)	(0:13.31)			
4	6	BATTLE ROYALE	10	67.5	0:11.22	1:16.52 [4]	1:00.07 [3]	0:48.85 [4]	0:37.52 [4]	0:25.65 [5]	0:13.00 [6]	4.97L	0:37.52	+2
		Jason Taylor		Overall	1000m	(0:16.45)	(0:11.22)	(0:11.33)	(0:11.87)	(0:12.65)	(0:13.00)			
5	5	TEN SCHILLING	2	66.1	0:11.03	1:16.63 [5]	1:00.16 [4]	0:49.13 [3]	0:37.89 [3]	0:26.03 [3]	0:13.46 [4]	5.57L	0:37.89	-13
		Ashley Butler		800m	1000m	(0:16.47)	(0:11.03)	(0:11.24)	(0:11.86)	(0:12.57)	(0:13.46)			
6	4	FODOR	3	68.7	0:11.00	1:16.64 [6]	1:00.44 [1]	0:49.18 [2]	0:38.18 [1]	0:26.26 [1]	0:13.69 [1]	5.63L	0:38.18	+0
		Ryan Wiggins		800m	800m	(0:16.20)	(0:11.26)	(0:11.00)	(0:11.92)	(0:12.57)	(0:13.69)			
7	10	MIRROR ILLUSION	1	65.9	0:11.21	1:16.81 [7]	1:00.01 [7]	0:48.80 [7]	0:37.46 [7]	0:25.69 [7]	0:13.28 [7]	6.65L	0:37.46	-10
		Erin Molloy		Overall	1000m	(0:16.80)	(0:11.21)	(0:11.34)	(0:11.77)	(0:12.41)	(0:13.28)			
8	8	SIDE HUSTLE	11	65.0	0:11.35	1:17.28 [8]	1:00.06 [8]	0:48.71 [9]	0:37.32 [9]	0:25.25 [9]	0:12.88 [9]	9.45L	0:37.32	+5
		Tyler Leslight		1000m	1000m	(0:17.22)	(0:11.35)	(0:11.39)	(0:12.07)	(0:12.37)	(0:12.88)			
9	9	MT PETER MISS	7	65.7	0:11.05	1:17.75 [9]	1:00.36 [9]	0:49.31 [8]	0:37.95 [8]	0:25.94 [8]	0:13.38 [8]	12.17L	0:37.95	-9
		Rebecca Wilson		Overall	1000m	(0:17.39)	(0:11.05)	(0:11.36)	(0:12.01)	(0:12.56)	(0:13.38)			

Scratched: Dollson (#1), South Parade (#11)

Report Created: Sat 1 June 2024 16:24 GMT+10 (Note: Timing is based on position data)

[] Ranking at each section and finish

-:--- No data available at this section

NA No data available

SCN Saddle cloth number DNF Did not finish

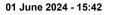
DNT Did not track



Page 1/10

Horse/Jockey Name	Crowning Moment
Final Rank	1
Fastest Section Time (Section)	0:11.08 (1000m)
Top Speed [km/h] (Section)	68.0 (Overall)
Race State	Finished

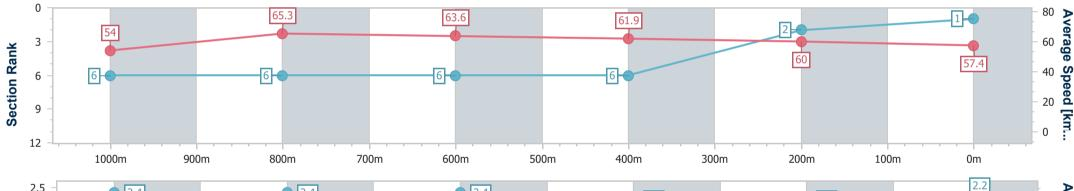
Race 5: Traffic Services BENCHMARK 65 Handicap - 1250m

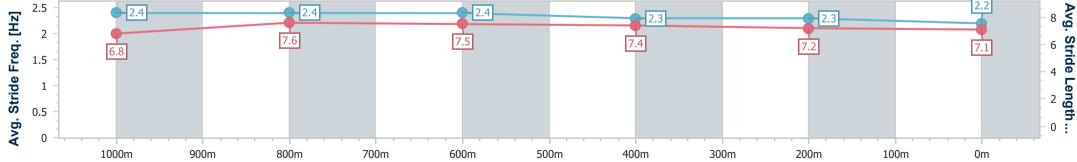


Track Rating: Heavy 10, Weather: Overcast, Rail Position: +1.5m 1000m-930m, +0m Remainder

Section	Overall	1000m	800m	600m	400m	200m				
Section Times	1:15.68 [1] (0:16.75)	0:58.93 [6] (0:11.08)	0:47.85 [6] (0:11.35)	0:36.50 [6] (0:11.71)	0:24.79 [6] (0:12.25)	0:12.54 [2] (0:12.54)				
Average Speed [km/h]	54.0	65.3	63.6	61.9	60.0	57.4				
Top Speed [km/h]	68.0	67.7	65.6	64.2	60.5	59.5				
Avg. Dist. to Rail [m]	3.1	1.6	2.2	1.4	7.8	9.4				
Avg. Stride Freq. [Hz]	2.4	2.4	2.4	2.3	2.3	2.2				
Avg. Stride Length [m]	6.8	7.6	7.5	7.4	7.2	7.1				

RACING





Report Created: Sat 1 June 2024 16:24 GMT+10

[] Ranking at each section and finish

-:--- No data available at this section

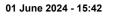
NA No data available



Page 2/10

Horse/Jockey Name	Spirit Meister
Final Rank	2
Fastest Section Time (Section)	0:11.23 (1000m)
Top Speed [km/h] (Section)	66.5 (Overall)
Race State	Finished

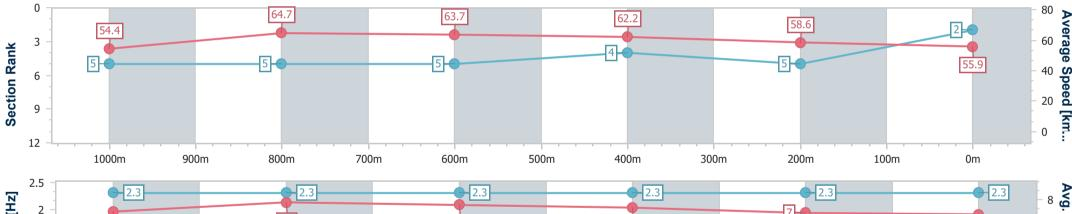
Race 5: Traffic Services BENCHMARK 65 Handicap - 1250m

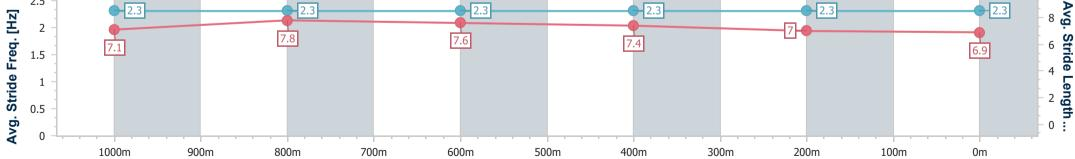


Track Rating: Heavy 10, Weather: Overcast, Rail Position: +1.5m 1000m-930m, +0m Remainder

Section	Overall	1000m	800m	600m	400m	200m				
Section Times	1:16.27 [2] (0:16.52)	0:59.75 [5] (0:11.23)	0:48.52 [5] (0:11.30)	0:37.22 [5] (0:11.81)	0:25.41 [4] (0:12.51)	0:12.90 [5] (0:12.90)				
Average Speed [km/h]	54.4	64.7	63.7	62.2	58.6	55.9				
Top Speed [km/h]	66.5	66.0	65.1	64.6	60.4	59.8				
Avg. Dist. to Rail [m]	2.6	2.0	3.3	3.1	8.1	9.1				
Avg. Stride Freq. [Hz]	2.3	2.3	2.3	2.3	2.3	2.3				
Avg. Stride Length [m]	7.1	7.8	7.6	7.4	7.0	6.9				

RACING





Report Created: Sat 1 June 2024 16:24 GMT+10

[] Ranking at each section and finish

-:--- No data available at this section


NA No data available



Page 3/10

Horse/Jockey Name	Under The Limit
Final Rank	3
Fastest Section Time (Section)	0:11.02 (1000m)
Top Speed [km/h] (Section)	67.8 (Overall)
Race State	Finished

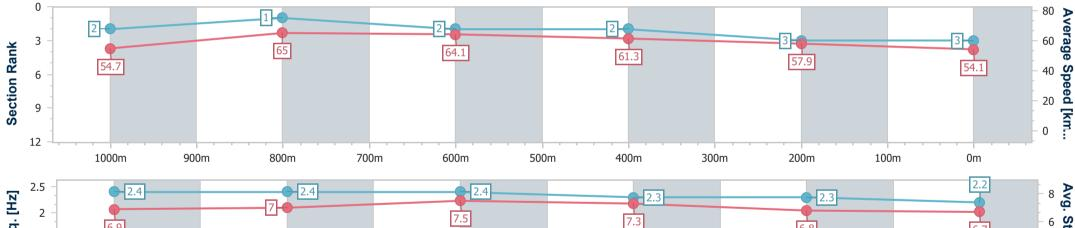
Race 5: Traffic Services BENCHMARK 65 Handicap - 1250m

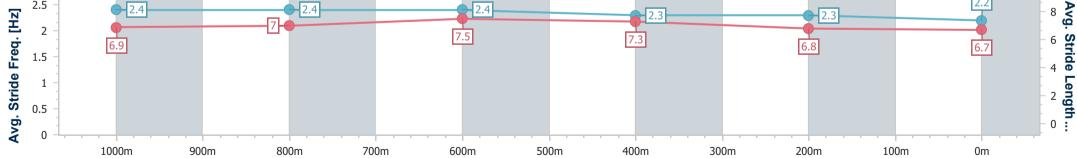


Track Rating: Heavy 10, Weather: Overcast, Rail Position: +1.5m 1000m-930m, +0m Remainder

Section	Overall	1000m	800m	600m	400m	200m				
Section Times	1:16.47 [3] (0:16.30)	1:00.17 [2] (0:11.02)	0:49.15 [1] (0:11.20)	0:37.95 [2] (0:11.95)	0:26.00 [2] (0:12.69)	0:13.31 [3] (0:13.31)				
Average Speed [km/h]	54.7	65.0	64.1	61.3	57.9	54.1				
Top Speed [km/h]	67.8	65.9	65.9	63.0	58.8	57.1				
Avg. Dist. to Rail [m]	2.9	1.3	2.0	2.7	7.9	9.7				
Avg. Stride Freq. [Hz]	2.4	2.4	2.4	2.3	2.3	2.2				
Avg. Stride Length [m]	6.9	7.0	7.5	7.3	6.8	6.7				

RACING





Report Created: Sat 1 June 2024 16:24 GMT+10

[] Ranking at each section and finish

-:--- No data available at this section

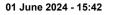
NA No data available



Page 4/10

Horse/Jockey Name	Battle Royale
Final Rank	4
Fastest Section Time (Section)	0:11.22 (1000m)
Top Speed [km/h] (Section)	67.5 (Overall)
Race State	Finished

Race 5: Traffic Services BENCHMARK 65 Handicap - 1250m



RNS

Page 5/10

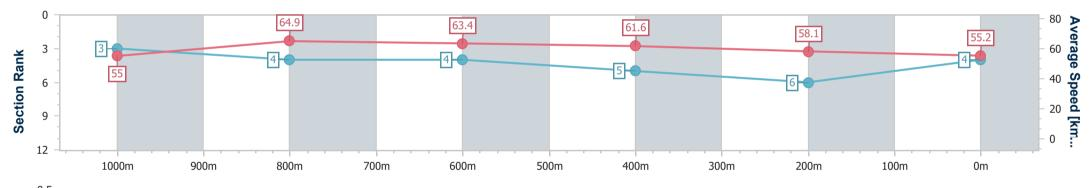
TRIPLESDATA

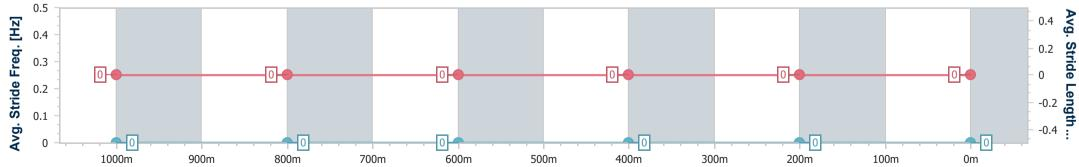
Track Rating: Heavy 10, Weather: Overcast, Rail Position: +1.5m 1000m-930m, +0m Remainder

data processed by

Section	Overall	1000m	800m	600m	400m	200m				
Section Times	1:16.52 [4] (0:16.45)	1:00.07 [3] (0:11.22)	0:48.85 [4] (0:11.33)	0:37.52 [4] (0:11.87)	0:25.65 [5] (0:12.65)	0:13.00 [6] (0:13.00)				
Average Speed [km/h]	55.0	64.9	63.4	61.6	58.1	55.2				
Top Speed [km/h]	67.5	66.1	65.0	63.8	59.9	57.8				
Avg. Dist. to Rail [m]	4.5	2.2	2.2	2.1	9.0	9.9				
Avg. Stride Freq. [Hz]										
Avg. Stride Length [m]										

RACING





Report Created: Sat 1 June 2024 16:24 GMT+10

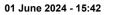
[] Ranking at each section and finish

-:--- No data available at this section

NA No data available

Horse/Jockey Name	Ten Schilling
Final Rank	5
Fastest Section Time (Section)	0:11.03 (1000m)
Top Speed [km/h] (Section)	66.1 (800m)
Race State	Finished

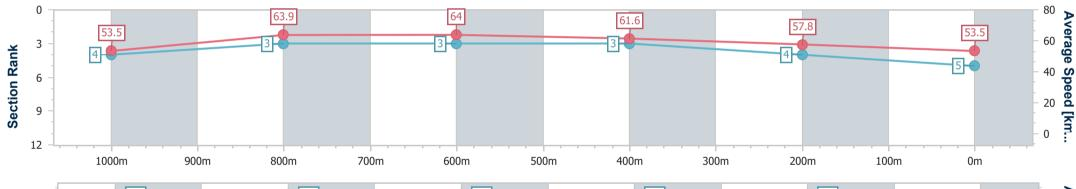
Race 5: Traffic Services BENCHMARK 65 Handicap - 1250m

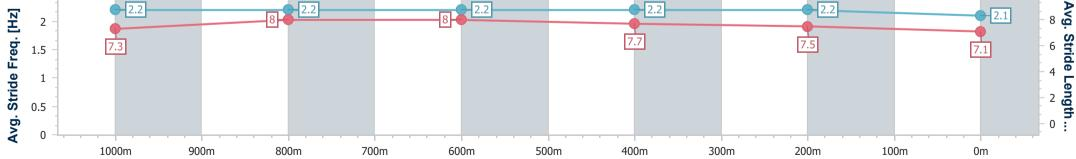


Track Rating: Heavy 10, Weather: Overcast, Rail Position: +1.5m 1000m-930m, +0m Remainder

Section	Overall	1000m	800m	600m	400m	200m
Section Times	1:16.63 [5] (0:16.47)	1:00.16 [4] (0:11.03)	0:49.13 [3] (0:11.24)	0:37.89 [3] (0:11.86)	0:26.03 [3] (0:12.57)	0:13.46 [4] (0:13.46)
Average Speed [km/h]	53.5	63.9	64.0	61.6	57.8	53.5
Top Speed [km/h]	66.0	66.1	66.1	63.3	59.2	55.6
Avg. Dist. to Rail [m]	5.1	3.1	0.5	1.7	4.4	4.0
Avg. Stride Freq. [Hz]	2.2	2.2	2.2	2.2	2.2	2.1
Avg. Stride Length [m]	7.3	8.0	8.0	7.7	7.5	7.1

RACING





Report Created: Sat 1 June 2024 16:24 GMT+10

[] Ranking at each section and finish

-:--- No data available at this section

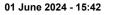
NA No data available



Page 6/10

Horse/Jockey Name	Fodor
Final Rank	6
Fastest Section Time (Section)	0:11.00 (800m)
Top Speed [km/h] (Section)	68.7 (800m)
Race State	Finished

Race 5: Traffic Services BENCHMARK 65 Handicap - 1250m

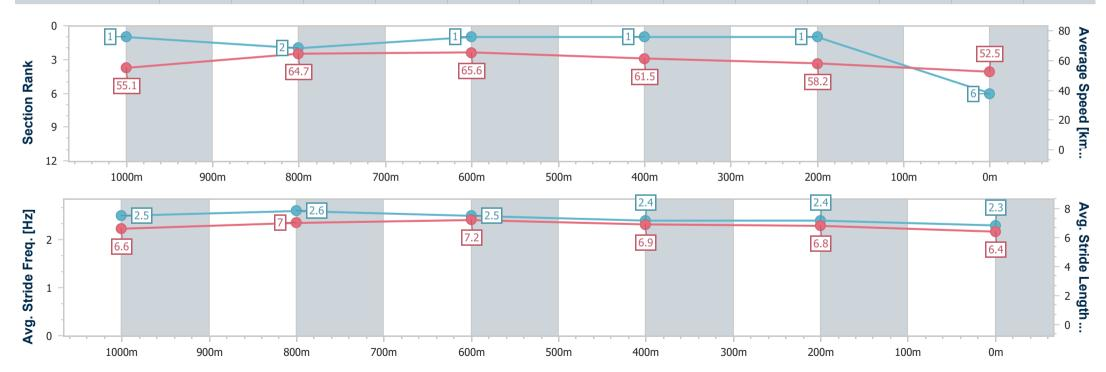


RNS

Track Rating: Heavy 10, Weather: Overcast, Rail Position: +1.5m 1000m-930m, +0m Remainder

Section	Overall	1000m	800m	600m	400m	200m			
Section Times	1:16.64 [6] (0:16.20)	1:00.44 [1] (0:11.26)	0:49.18 [2] (0:11.00)	0:38.18 [1] (0:11.92)	0:26.26 [1] (0:12.57)	0:13.69 [1] (0:13.69)			
Average Speed [km/h]	55.1	64.7	65.6	61.5	58.2	52.5			
Top Speed [km/h]	67.9	67.0	68.7	65.6	60.6	56.1			
Avg. Dist. to Rail [m]	1.7	2.0	2.0	3.4	5.1	4.1			
Avg. Stride Freq. [Hz]	2.5	2.6	2.5	2.4	2.4	2.3			
Avg. Stride Length [m]	6.6	7.0	7.2	6.9	6.8	6.4			

RACING



Report Created: Sat 1 June 2024 16:24 GMT+10

[] Ranking at each section and finish

-:--- No data available at this section

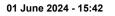
NA No data available



Page 7/10

Horse/Jockey Name	Mirror Illusion
Final Rank	7
Fastest Section Time (Section)	0:11.21 (1000m)
Top Speed [km/h] (Section)	65.9 (Overall)
Race State	Finished

Race 5: Traffic Services BENCHMARK 65 Handicap - 1250m

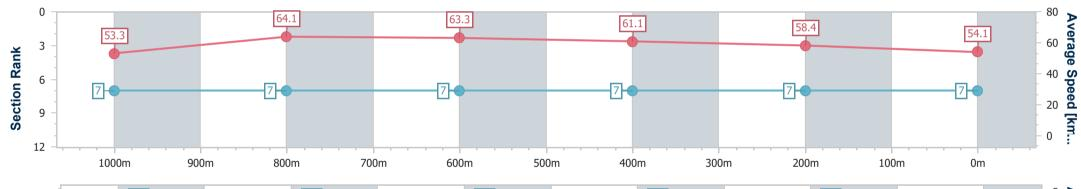


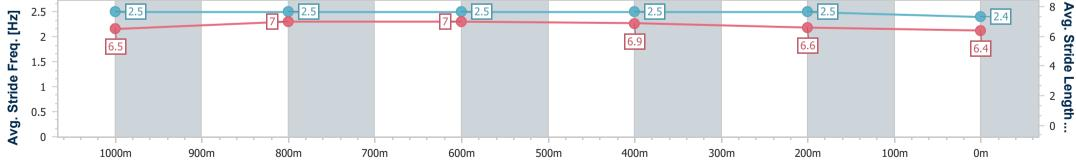
RNS

Track Rating: Heavy 10, Weather: Overcast, Rail Position: +1.5m 1000m-930m, +0m Remainder

Section	Overall	1000m	800m	600m	400m	200m			
Section Times	1:16.81 [7] (0:16.80)	1:00.01 [7] (0:11.21)	0:48.80 [7] (0:11.34)	0:37.46 [7] (0:11.77)	0:25.69 [7] (0:12.41)	0:13.28 [7] (0:13.28)			
Average Speed [km/h]	53.3	64.1	63.3	61.1	58.4	54.1			
Top Speed [km/h]	65.9	65.5	64.3	63.2	59.1	57.4			
Avg. Dist. to Rail [m]	2.1	0.8	1.3	0.6	2.2	2.1			
Avg. Stride Freq. [Hz]	2.5	2.5	2.5	2.5	2.5	2.4			
Avg. Stride Length [m]	6.5	7.0	7.0	6.9	6.6	6.4			

RACING





Report Created: Sat 1 June 2024 16:24 GMT+10

[] Ranking at each section and finish

-:--- No data available at this section

NA No data available



Page 8/10

Horse/Jockey Name	Side Hustle
Final Rank	8
Fastest Section Time (Section)	0:11.35 (1000m)
Top Speed [km/h] (Section)	65.0 (1000m)
Race State	Finished

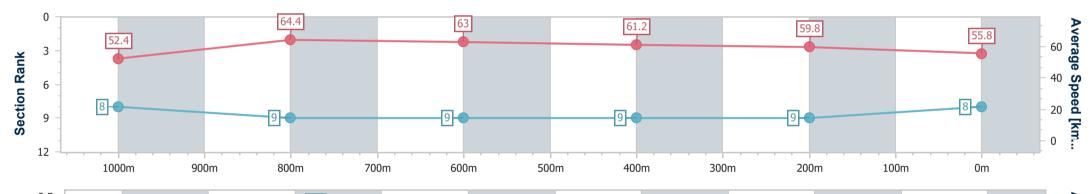
Race 5: Traffic Services BENCHMARK 65 Handicap - 1250m

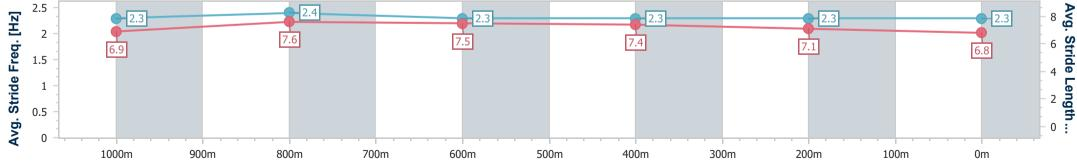


01 June 2024 - 15:42 Track Rating: Heavy 10, Weather: Overcast, Rail Position: +1.5m 1000m-930m, +0m Remainder

Section	Overall	1000m	800m	600m	400m	200m				
Section Times	1:17.28 [8] (0:17.22)	1:00.06 [8] (0:11.35)	0:48.71 [9] (0:11.39)	0:37.32 [9] (0:12.07)	0:25.25 [9] (0:12.37)	0:12.88 [9] (0:12.88)				
Average Speed [km/h]	52.4	64.4	63.0	61.2	59.8	55.8				
Top Speed [km/h]	64.9	65.0	64.8	62.5	61.1	58.7				
Avg. Dist. to Rail [m]	3.8	2.6	4.2	4.1	9.5	10.4				
Avg. Stride Freq. [Hz]	2.3	2.4	2.3	2.3	2.3	2.3				
Avg. Stride Length [m]	6.9	7.6	7.5	7.4	7.1	6.8				

RACING





Report Created: Sat 1 June 2024 16:24 GMT+10

[] Ranking at each section and finish

-:--- No data available at this section


NA No data available



Page 9/10

Horse/Jockey Name	Mt Peter Miss
Final Rank	9
Fastest Section Time (Section)	0:11.05 (1000m)
Top Speed [km/h] (Section)	65.7 (Overall)
Race State	Finished

Race 5: Traffic Services BENCHMARK 65 Handicap - 1250m

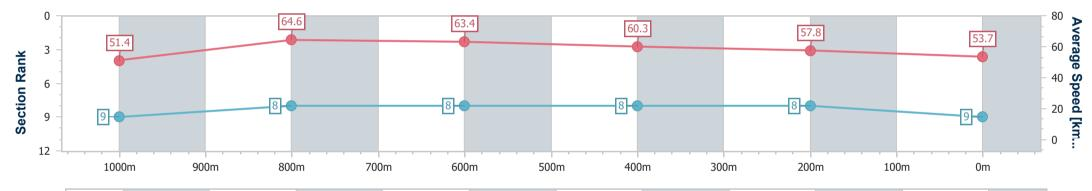


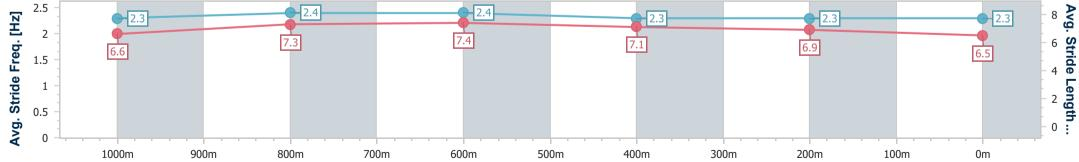
RNS

Track Rating: Heavy 10, Weather: Overcast, Rail Position: +1.5m 1000m-930m, +0m Remainder

Section	Overall	1000m	800m	600m	400m	200m			
Section Times	1:17.75 [9] (0:17.39)	1:00.36 [9] (0:11.05)	0:49.31 [8] (0:11.36)	0:37.95 [8] (0:12.01)	0:25.94 [8] (0:12.56)	0:13.38 [8] (0:13.38)			
Average Speed [km/h]	51.4	64.6	63.4	60.3	57.8	53.7			
Top Speed [km/h]	65.7	65.4	65.4	62.4	58.8	57.3			
Avg. Dist. to Rail [m]	1.8	1.2	1.2	0.9	4.2	7.7			
Avg. Stride Freq. [Hz]	2.3	2.4	2.4	2.3	2.3	2.3			
Avg. Stride Length [m]	6.6	7.3	7.4	7.1	6.9	6.5			

RACING





Report Created: Sat 1 June 2024 16:24 GMT+10

[] Ranking at each section and finish

-:--- No data available at this section

NA No data available



Page 10/10



Race 6: Cairns Hardware BENCHMARK 55 Handicap - 1400m

01 June 2024 - 16:22



Track Rating: Heavy 10, Weather: Overcast, Rail Position: +1.5m 1000m-930m, +0m Remainder

Sectio Field		5				Overall 1:26.46 (0:13.93)	1200m 1:12.53 (0:10.66)	1000m 1:01.87 (0:11.29)	800m 0:50.58 (0:11.65)	600m 0:38.93 (0:12.44)	400m 0:26.49 (0:12.72)	Last 600m 0:38.93	
Rank	TAE	3 Horse/Jockey	Barrier	Top Speed [km/h]	Fastest Section								Distance Travelled [m]
1	6	LADY OF FORTUNE	10	69.7	0:10.65	1:26.46 [1]	1:12.20 [6]	1:01.55 [8]	0:50.02 [8]	0:38.39 [6]	0:26.05 [5]	0:38.39	
		Tyler Leslight		Overall	1200m	(0:14.26)	(0:10.65)	(0:11.53)	(0:11.63)	(0:12.34)	(0:12.68)		
2	7	LORD POWER	4	69.9	0:10.35	1:26.53 [2]	1:12.09 [8]	1:01.74 [5]	0:50.65 [1]	0:38.87 [2]	0:26.56 [1]	0:38.87	-19
		s Jenna		Overall	1200m	(0:14.44)	(0:10.35)	(0:11.09)	(0:11.78)	(0:12.31)	(0:12.72)		
3	1	BURNS TO EMBRACE	1	70.8	0:10.53	1:26.91 [3]	1:12.75 [3]	1:02.22 [3]	0:50.71 [3]	0:39.07 [4]	0:26.87 [2]	0:39.07	-17
		Jason Taylor		Overall	1200m	(0:14.16)	(0:10.53)	(0:11.51)	(0:11.64)	(0:12.20)	(0:12.79)		
4	9	ACCTORIES	9	71.3	0:10.37	1:27.06 [4]	1:12.08 [9]	1:01.71 [9]	0:50.36 [9]	0:38.69 [9]	0:26.44 [7]	0:38.69	-10
		Gabrielle Semmens		1200m	1200m	(0:14.98)	(0:10.37)	(0:11.35)	(0:11.67)	(0:12.25)	(0:12.77)		
5	8	LITTLE RED PEPPER	2	69.7	0:10.63	1:27.55 [5]	1:13.45 [2]	1:02.82 [4]	0:51.15 [7]	0:39.35 [8]	0:26.89 [8]	0:39.35	-12
		Rebecca Wilson		Overall	1200m	(0:14.10)	(0:10.63)	(0:11.67)	(0:11.80)	(0:12.46)	(0:13.17)		
6	2	SPECIALTIE	7	70.1	0:10.53	1:27.58 [6]	1:13.25 [7]	1:02.72 [7]	0:51.33 [4]	0:39.79 [3]	0:27.37 [4]	0:39.79	-2
		Ashley Butler		1200m	1200m	(0:14.33)	(0:10.53)	(0:11.39)	(0:11.54)	(0:12.42)	(0:13.21)		
7	3	FERUS	8	70.2	0:10.39	1:27.75 [7]	1:13.53 [5]	1:03.14 [2]	0:51.77 [2]	0:40.22 [1]	0:27.57 [3]	0:40.22	-4
		Erin Molloy		Overall	1200m	(0:14.22)	(0:10.39)	(0:11.37)	(0:11.55)	(0:12.65)	(0:13.33)		
8	4	BORLOTTI BEANS	3	70.1	0:10.61	1:27.81 [8]	1:13.61 [4]	1:03.00 [6]	0:51.47 [6]	0:39.74 [5]	0:27.23 [6]	0:39.74	-13
		Masayuki Abe		1200m	1200m	(0:14.20)	(0:10.61)	(0:11.53)	(0:11.73)	(0:12.51)	(0:13.03)		
9	10	MISHANI MENACE	6	69.7	0:10.66	1:27.89 [9]	1:13.96 [1]	1:03.30 [1]	0:51.62 [5]	0:39.76 [7]	0:27.05 [9]	0:39.76	-5
		Zac Sprie		1200m	1200m	(0:13.93)	(0:10.66)	(0:11.68)	(0:11.86)	(0:12.71)	(0:13.20)		

Scratched: Lucky Jim (#5)

Report Created: Sat 1 June 2024 16:37 GMT+10 (Note: Timing is based on position data)

[] Ranking at each section and finish

-:--- No data available at this section

NA No data available

SCN Saddle cloth number DNF Did not finish

DNT Did not track



Page 1/11



Race 6: Cairns Hardware BENCHMARK 55 Handicap - 1400m

01 June 2024 - 16:22



Track Rating: Heavy 10, Weather: Overcast, Rail Position: +1.5m 1000m-930m, +0m Remainder

Sectio Field		5				200m 0:13.77 (0:13.77)			I	_ast 600m 0:38.93	
Rank	TAE	B Horse/Jockey	Barrier	Top Speed [km/h]	Fastest Section		Margin				Distance Travelled [m]
1	6	LADY OF FORTUNE	10	69.7	0:10.65	0:13.37 [3]	1:26.46			0:38.39	
		Tyler Leslight		Overall	1200m	(0:13.37)					
2	7	LORD POWER	4	69.9	0:10.35	0:13.84 [1]	0.41L			0:38.87	-19
		s Jenna		Overall	1200m	(0:13.84)					
3	1	BURNS TO EMBRACE	1	70.8	0:10.53	0:14.08 [2]	2.62L			0:39.07	-17
		Jason Taylor		Overall	1200m	(0:14.08)					
4	9	ACCTORIES	9	71.3	0:10.37	0:13.67 [4]	3.52L			0:38.69	-10
		Gabrielle Semmens		1200m	1200m	(0:13.67)					
5	8	LITTLE RED PEPPER	2	69.7	0:10.63	0:13.72 [8]	6.37L			0:39.35	-12
		Rebecca Wilson		Overall	1200m	(0:13.72)					
6	2	SPECIALTIE	7	70.1	0:10.53	0:14.16 [5]	6.55L			0:39.79	-2
		Ashley Butler		1200m	1200m	(0:14.16)					
7	3	FERUS	8	70.2	0:10.39	0:14.24 [6]	7.55L			0:40.22	-4
		Erin Molloy		Overall	1200m	(0:14.24)					
8	4	BORLOTTI BEANS	3	70.1	0:10.61	0:14.20 [7]	7.93L			0:39.74	-13
		Masayuki Abe		1200m	1200m	(0:14.20)					
9	10	MISHANI MENACE	6	69.7	0:10.66	0:13.85 [9]	8.43L			0:39.76	-5
		Zac Sprie		1200m	1200m	(0:13.85)					

Scratched: Lucky Jim (#5)

Report Created: Sat 1 June 2024 16:37 GMT+10 (Note: Timing is based on position data)

- [] Ranking at each section and finish
- -:--- No data available at this section

NA No data available

SCNSaddle cloth numberDNFDid not finish

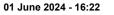
DNT Did not track



Page 2/11

Lady Of Fortune
1
0:10.65 (1200m)
69.7 (Overall)
Finished

Race 6: Cairns Hardware BENCHMARK 55 Handicap - 1400m

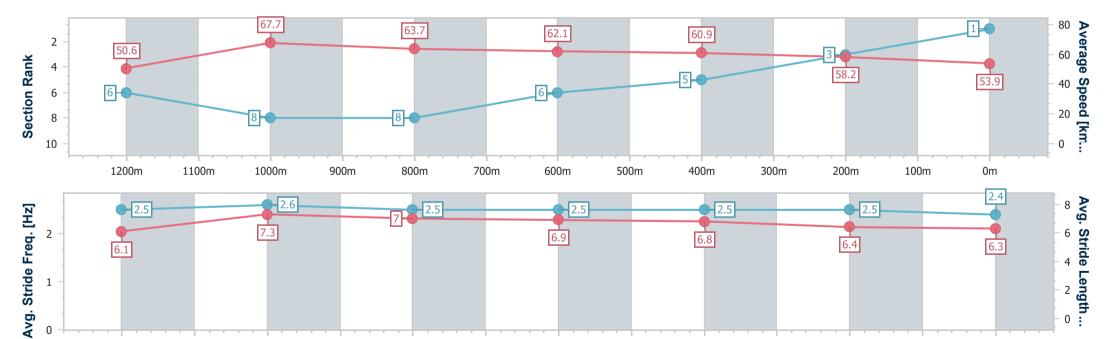


RNS

Track Rating: Heavy 10, Weather: Overcast, Rail Position: +1.5m 1000m-930m, +0m Remainder

Section	Overall	1200m	1000m	800m	600m	400m	200m	
Section Times	1:26.46 [1] (0:14.26)	1:12.20 [6] (0:10.65)	1:01.55 [8] (0:11.53)	0:50.02 [8] (0:11.63)	0:38.39 [6] (0:12.34)	0:26.05 [5] (0:12.68)	0:13.37 [3] (0:13.37)	
Average Speed [km/h]	50.6	67.7	63.7	62.1	60.9	58.2	53.9	
Top Speed [km/h]	69.7	69.2	66.6	63.5	62.4	60.1	57.1	
Avg. Dist. to Rail [m]	4.7	1.0	4.4	7.8	7.1	10.4	9.8	
Avg. Stride Freq. [Hz]	2.5	2.6	2.5	2.5	2.5	2.5	2.4	
Avg. Stride Length [m]	6.1	7.3	7.0	6.9	6.8	6.4	6.3	

RACING



400m

300m

200m

1200m 700m 1100m 1000m 900m 800m 600m 500m

Report Created: Sat 1 June 2024 16:37 GMT+10

[] Ranking at each section and finish

No data available at this section $\{a_i^*\}_{i=1,\dots,n-1}$

NA No data available

0



0m

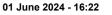
Page 3/11

100m

Horse/Jockey Name	Lord Power
Final Rank	2
Fastest Section Time (Section)	0:10.35 (1200m)
Top Speed [km/h] (Section)	69.9 (Overall)
Race State	Finished

Ladbrokes Cannon Park QLD Professional

Race 6: Cairns Hardware BENCHMARK 55 Handicap - 1400m



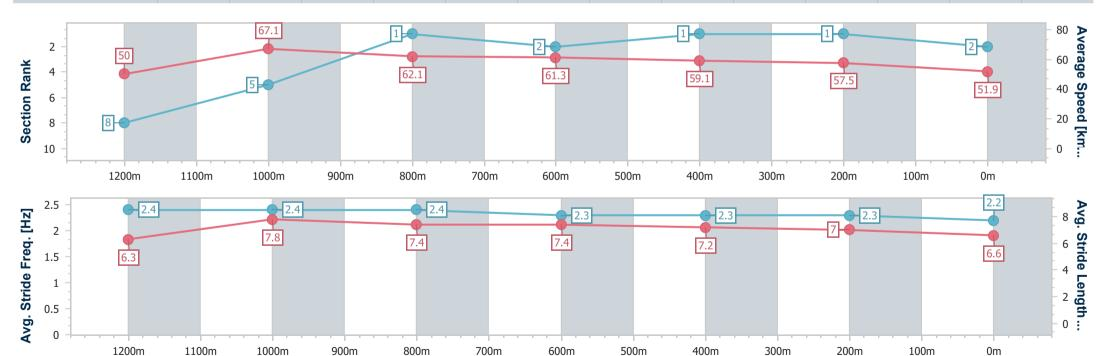
data processed by

Page 4/11

Track Rating: Heavy 10, Weather: Overcast, Rail Position: +1.5m 1000m-930m, +0m Remainder

Section	Overall	1200m	1000m	800m	600m	400m	200m	
Section Times	1:26.53 [2] (0:14.44)	1:12.09 [8] (0:10.35)	1:01.74 [5] (0:11.09)	0:50.65 [1] (0:11.78)	0:38.87 [2] (0:12.31)	0:26.56 [1] (0:12.72)	0:13.84 [1] (0:13.84)	
Average Speed [km/h]	50.0	67.1	62.1	61.3	59.1	57.5	51.9	
Top Speed [km/h]	69.9	69.4	64.7	62.0	60.7	58.8	55.0	
Avg. Dist. to Rail [m]	4.7	7.4	5.9	0.2	1.8	6.3	6.3	
Avg. Stride Freq. [Hz]	2.4	2.4	2.4	2.3	2.3	2.3	2.2	
Avg. Stride Length [m]	6.3	7.8	7.4	7.4	7.2	7.0	6.6	

RACING



Report Created: Sat 1 June 2024 16:37 GMT+10

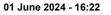
[] Ranking at each section and finish

No data available at this section $\{a_i^*\}_{i=1,\dots,n-1}$

NA No data available

Horse/Jockey Name	Burns To Embrace
Final Rank	3
Fastest Section Time (Section)	0:10.53 (1200m)
Top Speed [km/h] (Section)	70.8 (Overall)
Race State	Finished

Race 6: Cairns Hardware BENCHMARK 55 Handicap - 1400m



data processed by

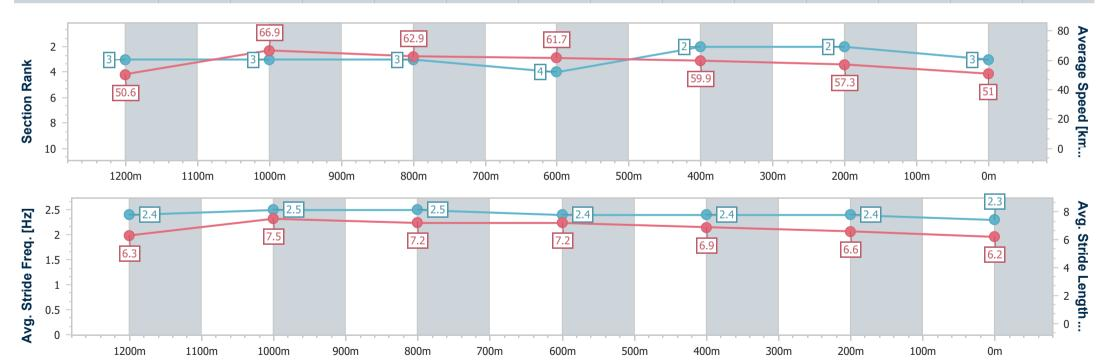
Page 5/11

TRIPLESDATA

Track Rating: Heavy 10, Weather: Overcast, Rail Position: +1.5m 1000m-930m, +0m Remainder

Section	Overall	1200m	1000m	800m	600m	400m	200m			
Section Times	1:26.91 [3] (0:14.16)	1:12.75 [3] (0:10.53)	1:02.22 [3] (0:11.51)	0:50.71 [3] (0:11.64)	0:39.07 [4] (0:12.20)	0:26.87 [2] (0:12.79)	0:14.08 [2] (0:14.08)			
Average Speed [km/h]	50.6	66.9	62.9	61.7	59.9	57.3	51.0			
Top Speed [km/h]	70.8	70.2	65.1	63.5	61.8	58.9	54.6			
Avg. Dist. to Rail [m]	7.6	6.6	1.7	2.3	1.9	7.0	7.3			
Avg. Stride Freq. [Hz]	2.4	2.5	2.5	2.4	2.4	2.4	2.3			
Avg. Stride Length [m]	6.3	7.5	7.2	7.2	6.9	6.6	6.2			

RACING



Report Created: Sat 1 June 2024 16:37 GMT+10

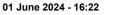
[] Ranking at each section and finish

-:--- No data available at this section

NA No data available

Horse/Jockey Name	Acctories
Final Rank	4
Fastest Section Time (Section)	0:10.37 (1200m)
Top Speed [km/h] (Section)	71.3 (1200m)
Race State	Finished

Race 6: Cairns Hardware BENCHMARK 55 Handicap - 1400m

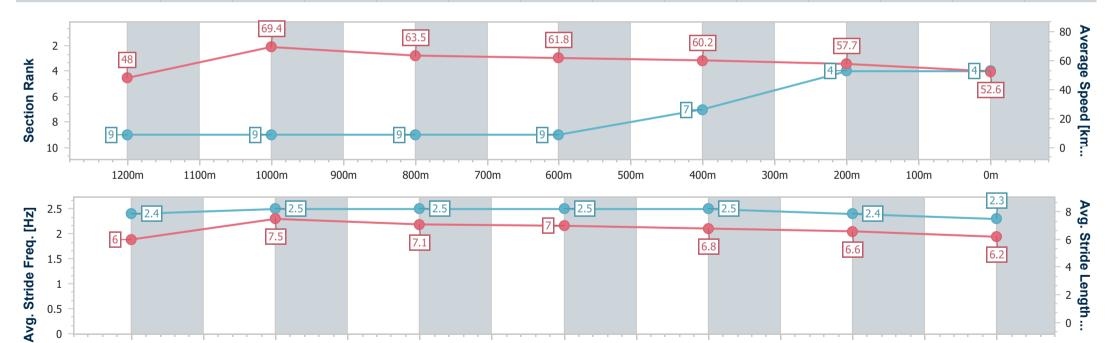


RNS

Track Rating: Heavy 10, Weather: Overcast, Rail Position: +1.5m 1000m-930m, +0m Remainder

	Section	Overall	1200m	1000m	800m	600m	400m	200m			
	Section Times	1:27.06 [4] (0:14.98)	1:12.08 [9] (0:10.37)	1:01.71 [9] (0:11.35)	0:50.36 [9] (0:11.67)	0:38.69 [9] (0:12.25)	0:26.44 [7] (0:12.77)	0:13.67 [4] (0:13.67)			
Ave	erage Speed [km/h]	48.0	69.4	63.5	61.8	60.2	57.7	52.6			
٦	op Speed [km/h]	68.7	71.3	67.7	63.0	62.6	58.7	54.3			
Av	/g. Dist. to Rail [m]	4.7	2.2	1.9	5.5	4.1	8.3	8.2			
Av	g. Stride Freq. [Hz]	2.4	2.5	2.5	2.5	2.5	2.4	2.3			
Αν	g. Stride Length [m]	6.0	7.5	7.1	7.0	6.8	6.6	6.2			

RACING



600m

500m

400m

300m

200m

data processed by

100m

0m

TRIPLESDATA

Page 6/11

Report Created: Sat 1 June 2024 16:37 GMT+10

1100m

1000m

900m

800m

700m

1200m


[] Ranking at each section and finish

-:--- No data available at this section

NA No data available

Little Red Pepper
5
0:10.63 (1200m)
69.7 (Overall)
Finished

Race 6: Cairns Hardware BENCHMARK 55 Handicap - 1400m

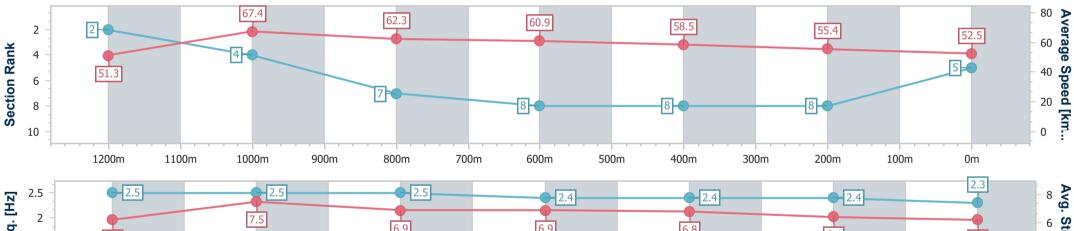


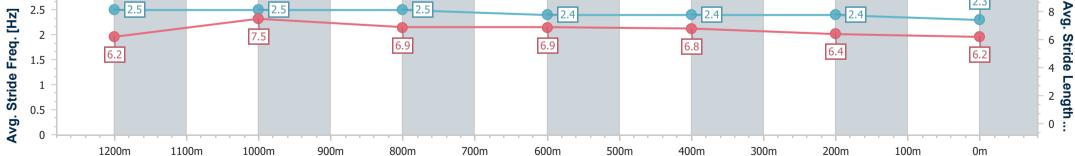
RNS

Track Rating: Heavy 10, Weather: Overcast, Rail Position: +1.5m 1000m-930m, +0m Remainder

Section	Overall	1200m	1000m	800m	600m	400m	200m
Section Times	1:27.55 [5] (0:14.10)	1:13.45 [2] (0:10.63)	1:02.82 [4] (0:11.67)	0:51.15 [7] (0:11.80)	0:39.35 [8] (0:12.46)	0:26.89 [8] (0:13.17)	0:13.72 [8] (0:13.72)
Average Speed [km/h]	51.3	67.4	62.3	60.9	58.5	55.4	52.5
Top Speed [km/h]	69.7	69.0	66.5	63.3	60.8	57.2	54.0
Avg. Dist. to Rail [m]	1.4	0.9	2.3	3.3	1.6	7.1	11.4
Avg. Stride Freq. [Hz]	2.5	2.5	2.5	2.4	2.4	2.4	2.3
Avg. Stride Length [m]	6.2	7.5	6.9	6.9	6.8	6.4	6.2

RACING





Report Created: Sat 1 June 2024 16:37 GMT+10

[] Ranking at each section and finish

-:--- No data available at this section

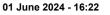
NA No data available



Page 7/11

Horse/Jockey Name	Specialtie
Final Rank	6
Fastest Section Time (Section)	0:10.53 (1200m)
Top Speed [km/h] (Section)	70.1 (1200m)
Race State	Finished

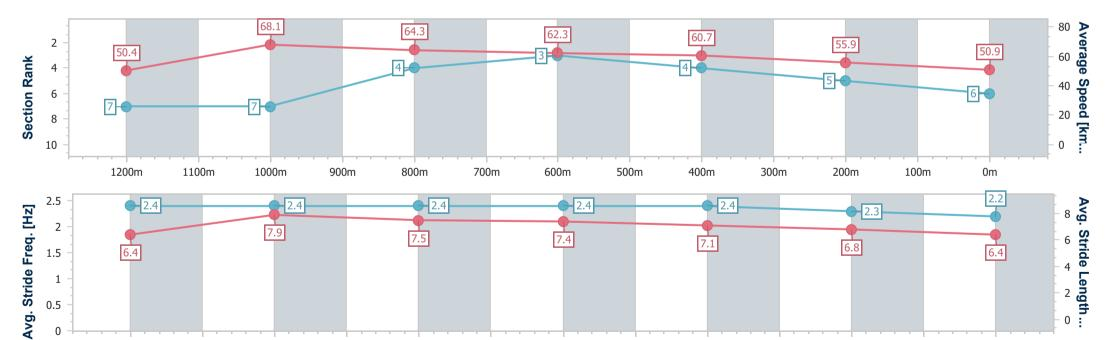
Race 6: Cairns Hardware BENCHMARK 55 Handicap - 1400m



Track Rating: Heavy 10, Weather: Overcast, Rail Position: +1.5m 1000m-930m, +0m Remainder

Section	Overall	1200m	1000m	800m	600m	400m	200m	
Section Times	1:27.58 [6] (0:14.33)	1:13.25 [7] (0:10.53)	1:02.72 [7] (0:11.39)	0:51.33 [4] (0:11.54)	0:39.79 [3] (0:12.42)	0:27.37 [4] (0:13.21)	0:14.16 [5] (0:14.16)	
Average Speed [km/h]	50.4	68.1	64.3	62.3	60.7	55.9	50.9	
Top Speed [km/h]	69.8	70.1	66.6	63.7	61.9	59.4	54.2	
Avg. Dist. to Rail [m]	3.5	1.0	2.9	7.1	7.8	8.6	8.2	
Avg. Stride Freq. [Hz]	2.4	2.4	2.4	2.4	2.4	2.3	2.2	
Avg. Stride Length [m]	6.4	7.9	7.5	7.4	7.1	6.8	6.4	

RACING



600m

400m

500m

300m

200m

data processed by

100m

0m

TRIPLESDATA

Page 8/11

Report Created: Sat 1 June 2024 16:37 GMT+10

1100m

1000m

900m

800m

700m

1200m

[] Ranking at each section and finish


No data available at this section $\{a_i^*\}_{i=1,\dots,n-1}$

NA No data available

0

Ferus
7
0:10.39 (1200m)
70.2 (Overall)
Finished

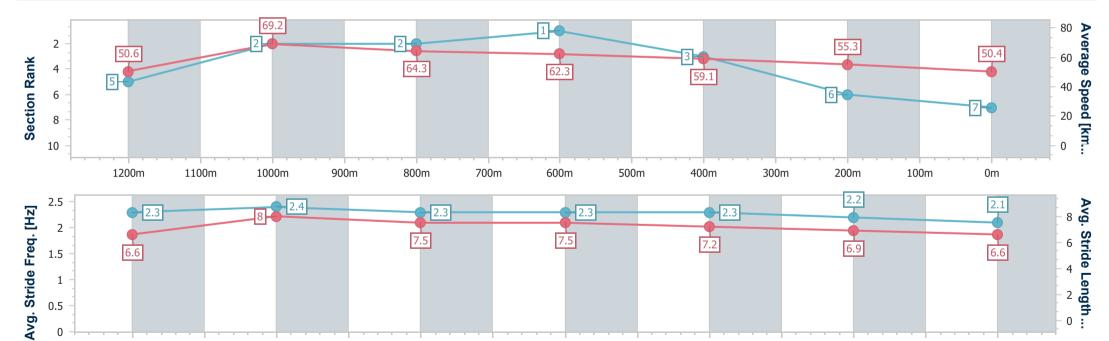
Race 6: Cairns Hardware BENCHMARK 55 Handicap - 1400m



Track Rating: Heavy 10, Weather: Overcast, Rail Position: +1.5m 1000m-930m, +0m Remainder

Section	Overall	1200m	1000m	800m	600m	400m	200m			
Section Times	1:27.75 [7] (0:14.22)	1:13.53 [5] (0:10.39)	1:03.14 [2] (0:11.37)	0:51.77 [2] (0:11.55)	0:40.22 [1] (0:12.65)	0:27.57 [3] (0:13.33)	0:14.24 [6] (0:14.24)			
Average Speed [km/h]	50.6	69.2	64.3	62.3	59.1	55.3	50.4			
Top Speed [km/h]	70.2	70.1	66.4	64.2	60.7	57.6	52.8			
Avg. Dist. to Rail [m]	3.1	1.3	3.3	6.7	6.3	7.7	7.1			
Avg. Stride Freq. [Hz]	2.3	2.4	2.3	2.3	2.3	2.2	2.1			
Avg. Stride Length [m]	6.6	8.0	7.5	7.5	7.2	6.9	6.6			

RACING



600m

500m

400m

300m

200m

data processed by

100m

0m

Page 9/11

Report Created: Sat 1 June 2024 16:37 GMT+10

1100m

1000m

900m

800m

700m

1200m


[] Ranking at each section and finish

-:--- No data available at this section

NA No data available

Borlotti Beans
8
0:10.61 (1200m)
70.1 (1200m)
Finished

Race 6: Cairns Hardware BENCHMARK 55 Handicap - 1400m

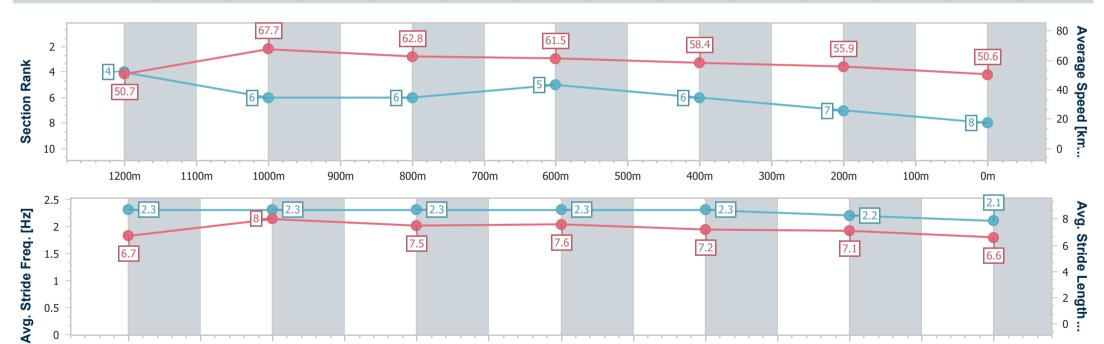


RNS

Track Rating: Heavy 10, Weather: Overcast, Rail Position: +1.5m 1000m-930m, +0m Remainder

Section	Overall	1200m	1000m	800m	600m	400m	200m			
Section Times	1:27.81 [8] (0:14.20)	1:13.61 [4] (0:10.61)	1:03.00 [6] (0:11.53)	0:51.47 [6] (0:11.73)	0:39.74 [5] (0:12.51)	0:27.23 [6] (0:13.03)	0:14.20 [7] (0:14.20)			
Average Speed [km/h]	50.7	67.7	62.8	61.5	58.4	55.9	50.6			
Top Speed [km/h]	69.2	70.1	65.3	62.5	60.6	58.3	54.2			
Avg. Dist. to Rail [m]	2.1	1.1	1.9	2.8	2.6	5.3	6.5			
Avg. Stride Freq. [Hz]	2.3	2.3	2.3	2.3	2.3	2.2	2.1			
Avg. Stride Length [m]	6.7	8.0	7.5	7.6	7.2	7.1	6.6			

RACING



600m

500m

400m

300m

200m

Report Created: Sat 1 June 2024 16:37 GMT+10

1100m

1000m

900m

800m

700m

1200m

[] Ranking at each section and finish

-:--- No data available at this section

NA No data available




0m

Page 10/11

100m

Mishani Menace
9
0:10.66 (1200m)
69.7 (1200m)
Finished

Race 6: Cairns Hardware BENCHMARK 55 Handicap - 1400m



data processed by

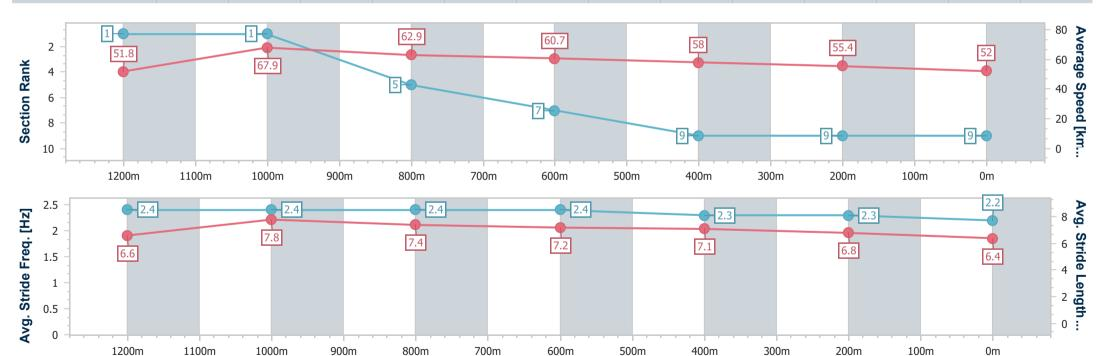
RNS

Page 11/11

Track Rating: Heavy 10, Weather: Overcast, Rail Position: +1.5m 1000m-930m, +0m Remainder

Section	Overall	1200m	1000m	800m	600m	400m	200m
Section Times	1:27.89 [9] (0:13.93)	1:13.96 [1] (0:10.66)	1:03.30 [1] (0:11.68)	0:51.62 [5] (0:11.86)	0:39.76 [7] (0:12.71)	0:27.05 [9] (0:13.20)	0:13.85 [9] (0:13.85)
Average Speed [km/h]	51.8	67.9	62.9	60.7	58.0	55.4	52.0
Top Speed [km/h]	69.3	69.7	66.6	62.2	60.1	57.2	54.3
Avg. Dist. to Rail [m]	5.1	2.1	4.1	6.1	4.0	4.3	2.4
Avg. Stride Freq. [Hz]	2.4	2.4	2.4	2.4	2.3	2.3	2.2
Avg. Stride Length [m]	6.6	7.8	7.4	7.2	7.1	6.8	6.4

RACING



Report Created: Sat 1 June 2024 16:37 GMT+10

[] Ranking at each section and finish

-:--- No data available at this section

NA No data available



Ladbrokes Cannon Park QLD Professional Race 7: CENTURY CRANES NORTHERN JEWEL QTIS 3YO Handicap -1400m 01 June 2024 - 17:07



Track Rating: Heavy 10, Weather: Overcast, Rail Position: +1.5m 1000m-930m, +0m Remainder

Section Field		5				Overall 1:26.11 (0:14.01)	1200m 1:12.10 (0:10.81)	1000m 1:01.29 (0:11.92)	800m 0:49.37 (0:11.81)	600m 0:37.56 (0:12.19)	400m 0:25.37 (0:12.35)	Last 600m 0:37.56	
Rank	TAE	Horse/Jockey	Barrier	Top Speed [km/h]	Fastest Section								Distance Travelled [m]
1	2	SWEET KISSES	3	70.9	0:10.64	1:26.11 [1]	1:11.93 [2]	1:01.29 [1]	0:49.37 [1]	0:37.56 [1]	0:25.37 [1]	0:37.56	
		Jackson Murphy		Overall	1200m	(0:14.18)	(0:10.64)	(0:11.92)	(0:11.81)	(0:12.19)	(0:12.35)		
2	1	READY TO PARDON	9	69.2	0:11.07	1:26.80 [2]	1:12.79 [1]	1:01.72 [2]	0:49.76 [4]	0:38.00 [4]	0:25.83 [3]	0:38.00	+9
		Ryan Wiggins		Overall	1200m	(0:14.01)	(0:11.07)	(0:11.96)	(0:11.76)	(0:12.17)	(0:12.54)		
3	7	PURPOSE 'N' VISION	7	67.2	0:10.89	1:26.82 [3]	1:12.52 [3]	1:01.63 [4]	0:49.79 [3]	0:38.07 [2]	0:25.91 [2]	0:38.07	+10
		Jason Taylor		1200m	1200m	(0:14.30)	(0:10.89)	(0:11.84)	(0:11.72)	(0:12.16)	(0:12.76)		
4	5	YELLOWSTONE BETH	5	69.1	0:10.74	1:26.82 [4]	1:12.12 [7]	1:01.38 [8]	0:49.49 [8]	0:37.74 [7]	0:25.14 [6]	0:37.74	+10
		Gabrielle Semmens		1200m	1200m	(0:14.70)	(0:10.74)	(0:11.89)	(0:11.75)	(0:12.60)	(0:12.42)		
5	3	BETTA AL	2	70.5	0:10.50	1:27.47 [5]	1:12.69 [8]	1:02.19 [6]	0:50.42 [5]	0:38.49 [5]	0:26.30 [5]	0:38.49	-6
		Nathan Day		1200m	1200m	(0:14.78)	(0:10.50)	(0:11.77)	(0:11.93)	(0:12.19)	(0:12.96)		
6	8	MOON MISSILE	8	67.8	0:10.96	1:27.88 [6]	1:13.55 [4]	1:02.59 [7]	0:50.74 [6]	0:38.77 [8]	0:25.97 [7]	0:38.77	+9
		Zac Sprie		1200m	1200m	(0:14.33)	(0:10.96)	(0:11.85)	(0:11.97)	(0:12.80)	(0:12.93)		
7	6	MISHANI LIGHT	10	70.8	0:10.54	1:27.96 [7]	1:13.28 [6]	1:02.74 [5]	0:51.11 [2]	0:39.20 [3]	0:26.85 [4]	0:39.20	+6
		Erin Molloy		Overall	1200m	(0:14.68)	(0:10.54)	(0:11.63)	(0:11.91)	(0:12.35)	(0:12.98)		
8	9	KING CANUTE	4	69.3	0:10.60	1:32.32 [8]	1:17.74 [5]	1:07.14 [3]	0:55.16 [7]	0:43.24 [6]	0:30.41 [7]	0:43.24	-3
		Tyler Leslight		Overall	1200m	(0:14.58)	(0:10.60)	(0:11.98)	(0:11.92)	(0:12.83)	(0:13.38)		

Scratched: Miss Farstar (#10), Decrypting Gold (#4)

Report Created: Sat 1 June 2024 17:31 GMT+10 (Note: Timing is based on position data)

[] Ranking at each section and finish

No data available at this section -0-----

No data available NA

SCN Saddle cloth number DNF Did not finish

DNT

Did not track



Page 1/10



Ladbrokes Cannon Park QLD Professional Race 7: CENTURY CRANES NORTHERN JEWEL QTIS 3YO Handicap -1400m 01 June 2024 - 17:07



Track Rating: Heavy 10, Weather: Overcast, Rail Position: +1.5m 1000m-930m, +0m Remainder

Section Field		5				200m 0:13.02 (0:13.02)			Last 600m 0:37.56	
Rank	TAE	B Horse/Jockey	Barrier	Top Speed [km/h]	Fastest Section		Margin			Distance Travelled [m]
1	2	SWEET KISSES	3	70.9	0:10.64	0:13.02 [1]	1:26.11		0:37.56	
		Jackson Murphy		Overall	1200m	(0:13.02)				
2	1	READY TO PARDON	9	69.2	0:11.07	0:13.29 [2]	4.08L		0:38.00	+9
		Ryan Wiggins		Overall	1200m	(0:13.29)				
3	7	PURPOSE 'N' VISION	7	67.2	0:10.89	0:13.15 [3]	4.19L		0:38.07	+10
		Jason Taylor		1200m	1200m	(0:13.15)				
4	5	YELLOWSTONE BETH	5	69.1	0:10.74	0:12.72 [5]	4.2L		0:37.74	+10
		Gabrielle Semmens		1200m	1200m	(0:12.72)				
5	3	BETTA AL	2	70.5	0:10.50	0:13.34 [6]	7.98L		0:38.49	-6
		Nathan Day		1200m	1200m	(0:13.34)				
6	8	MOON MISSILE	8	67.8	0:10.96	0:13.04 [7]	10.39L		0:38.77	+9
		Zac Sprie		1200m	1200m	(0:13.04)				
7	6	MISHANI LIGHT	10	70.8	0:10.54	0:13.87 [4]	10.88L		0:39.20	+6
		Erin Molloy		Overall	1200m	(0:13.87)				
8	9	KING CANUTE	4	69.3	0:10.60	0:17.03 [8]	36.49L		0:43.24	-3
		Tyler Leslight		Overall	1200m	(0:17.03)				

Scratched: Miss Farstar (#10), Decrypting Gold (#4)

Report Created: Sat 1 June 2024 17:31 GMT+10 (Note: Timing is based on position data)

- [] Ranking at each section and finish
- -:--- No data available at this section

NA No data available

SCNSaddle cloth numberDNFDid not finish

DNT Did not track



Page 2/10

Horse/Jockey Name	Sweet Kisses
Final Rank	1
Fastest Section Time (Section)	0:10.64 (1200m)
Top Speed [km/h] (Section)	70.9 (Overall)
Race State	Finished

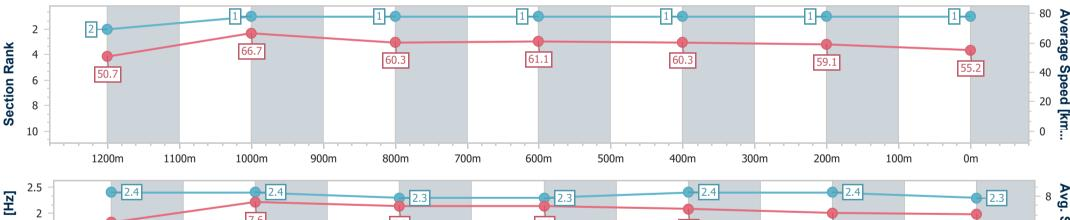
Race 7: CENTURY CRANES NORTHERN JEWEL QTIS 3YO Handicap - 1400m 01 June 2024 - 17:07

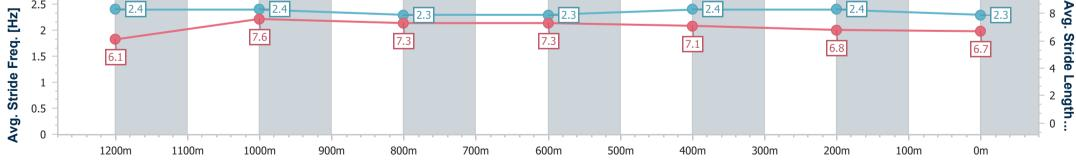


Track Rating: Heavy 10, Weather: Overcast, Rail Position: +1.5m 1000m-930m, +0m Remainder

Section	Overall	1200m	1000m	800m	600m	400m	200m			
Section Times	1:26.11 [1] (0:14.18)	1:11.93 [2] (0:10.64)	1:01.29 [1] (0:11.92)	0:49.37 [1] (0:11.81)	0:37.56 [1] (0:12.19)	0:25.37 [1] (0:12.35)	0:13.02 [1] (0:13.02)			
Average Speed [km/h]	50.7	66.7	60.3	61.1	60.3	59.1	55.2			
Top Speed [km/h]	70.9	70.4	64.0	63.0	61.9	60.0	58.3			
Avg. Dist. to Rail [m]	7.7	5.7	1.4	3.2	3.5	5.8	9.0			
Avg. Stride Freq. [Hz]	2.4	2.4	2.3	2.3	2.4	2.4	2.3			
Avg. Stride Length [m]	6.1	7.6	7.3	7.3	7.1	6.8	6.7			

RACING





Report Created: Sat 1 June 2024 17:31 GMT+10

[] Ranking at each section and finish

-:--- No data available at this section

NA No data available



Page 3/10

Horse/Jockey Name	Ready To Pardon
Final Rank	2
Fastest Section Time (Section)	0:11.07 (1200m)
Top Speed [km/h] (Section)	69.2 (Overall)
Race State	Finished

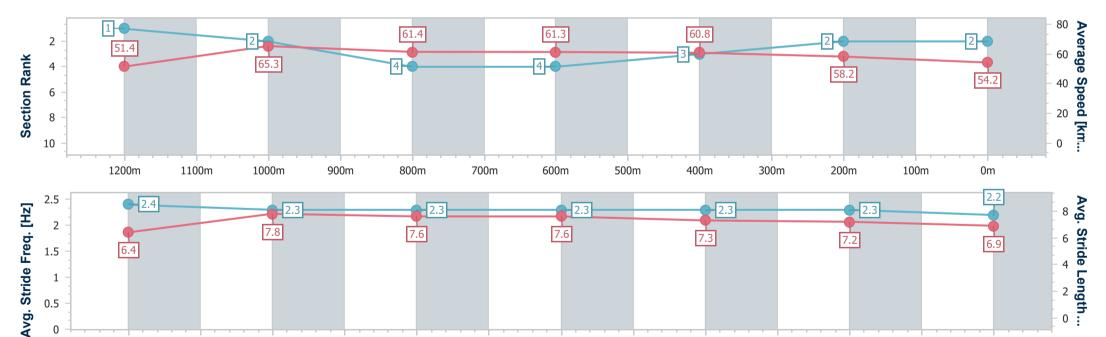
Handicap - 1400m 01 June 2024 - 17:07



Track Rating: Heavy 10, Weather: Overcast, Rail Position: +1.5m 1000m-930m, +0m Remainder

Section	Overall	1200m	1000m	800m	600m	400m	200m		
Section Times	1:26.80 [2] (0:14.01)	1:12.79 [1] (0:11.07)	1:01.72 [2] (0:11.96)	0:49.76 [4] (0:11.76)	0:38.00 [4] (0:12.17)	0:25.83 [3] (0:12.54)	0:13.29 [2] (0:13.29)		
Average Speed [km/h]	51.4	65.3	61.4	61.3	60.8	58.2	54.2		
Top Speed [km/h]	69.2	69.0	63.4	62.0	61.4	60.9	55.9		
Avg. Dist. to Rail [m]	2.7	1.4	3.0	4.8	4.4	7.5	9.0		
Avg. Stride Freq. [Hz]	2.4	2.3	2.3	2.3	2.3	2.3	2.2		
Avg. Stride Length [m]	6.4	7.8	7.6	7.6	7.3	7.2	6.9		

RACING



600m

500m

400m

300m

200m

Report Created: Sat 1 June 2024 17:31 GMT+10

1100m

1000m

900m

800m

700m

1200m

[] Ranking at each section and finish

No data available at this section $\{a_i^*\}_{i=1,\dots,n-1}$

NA No data available

0



0m

Page 4/10

100m

Horse/Jockey Name	Purpose 'N' Vision
Final Rank	3
Fastest Section Time (Section)	0:10.89 (1200m)
Top Speed [km/h] (Section)	67.2 (1200m)
Race State	Finished

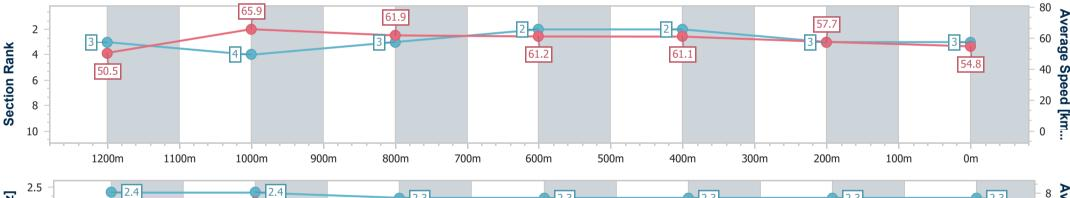
Race /: CENTURY CRANES NORTHERN JEWEL QTIS 3YO Handicap - 1400m 01 June 2024 - 17:07

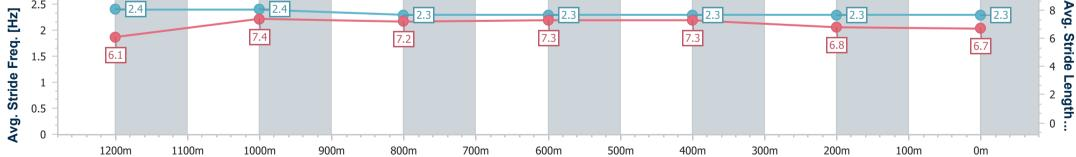


Track Rating: Heavy 10, Weather: Overcast, Rail Position: +1.5m 1000m-930m, +0m Remainder

Section	Overall	1200m	1000m	800m	600m	400m	200m			
Section Times	1:26.82 [3] (0:14.30)	1:12.52 [3] (0:10.89)	1:01.63 [4] (0:11.84)	0:49.79 [3] (0:11.72)	0:38.07 [2] (0:12.16)	0:25.91 [2] (0:12.76)	0:13.15 [3] (0:13.15)			
Average Speed [km/h]	50.5	65.9	61.9	61.2	61.1	57.7	54.8			
Top Speed [km/h]	66.4	67.2	63.5	61.9	62.4	60.0	57.0			
Avg. Dist. to Rail [m]	2.2	1.0	2.9	4.9	4.5	9.2	10.7			
Avg. Stride Freq. [Hz]	2.4	2.4	2.3	2.3	2.3	2.3	2.3			
Avg. Stride Length [m]	6.1	7.4	7.2	7.3	7.3	6.8	6.7			

RACING





Report Created: Sat 1 June 2024 17:31 GMT+10

[] Ranking at each section and finish

-:--- No data available at this section

NA No data available



Page 5/10

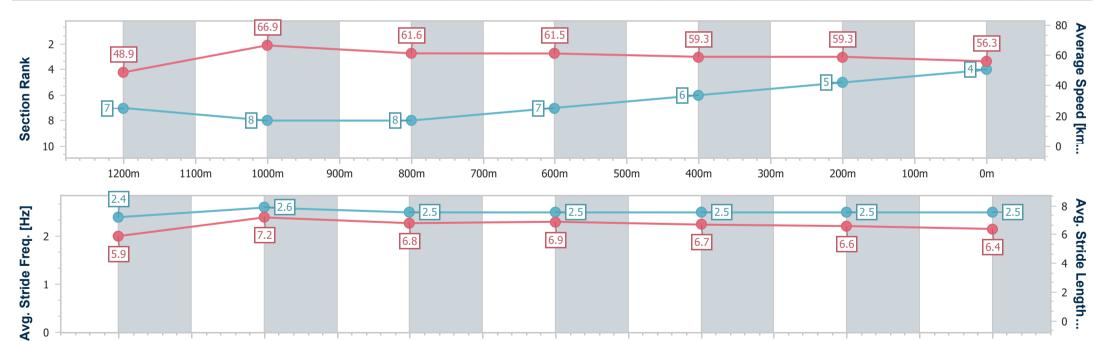
Horse/Jockey Name	Yellowstone Beth
Final Rank	4
Fastest Section Time (Section)	0:10.74 (1200m)
Top Speed [km/h] (Section)	69.1 (1200m)
Race State	Finished

Handicap - 1400m 01 June 2024 - 17:07



Track Rating: Heavy 10, Weather: Overcast, Rail Position: +1.5m 1000m-930m, +0m Remainder

	Section	Overall	1200m	1000m	800m	600m	400m	200m			
	Section Times	1:26.82 [4] (0:14.70)	1:12.12 [7] (0:10.74)	1:01.38 [8] (0:11.89)	0:49.49 [8] (0:11.75)	0:37.74 [7] (0:12.60)	0:25.14 [6] (0:12.42)	0:12.72 [5] (0:12.72)			
A	verage Speed [km/h]	48.9	66.9	61.6	61.5	59.3	59.3	56.3			
	Top Speed [km/h]	67.0	69.1	64.4	62.8	61.7	59.7	58.6			
A	vg. Dist. to Rail [m]	3.1	1.8	3.3	7.7	6.7	8.9	11.6			
Α	vg. Stride Freq. [Hz]	2.4	2.6	2.5	2.5	2.5	2.5	2.5			
A	g. Stride Length [m]	5.9	7.2	6.8	6.9	6.7	6.6	6.4			



600m

500m

400m

300m

200m

data processed by

100m

0m

Page 6/10

Report Created: Sat 1 June 2024 17:31 GMT+10

1200m

[] Ranking at each section and finish

1100m

1000m

800m

900m

700m

No data available at this section $\{a_i^*\}_{i=1,\dots,n-1}$

No data available NA

0

Horse/Jockey Name	Betta Al
Final Rank	5
Fastest Section Time (Section)	0:10.50 (1200m)
Top Speed [km/h] (Section)	70.5 (1200m)
Race State	Finished

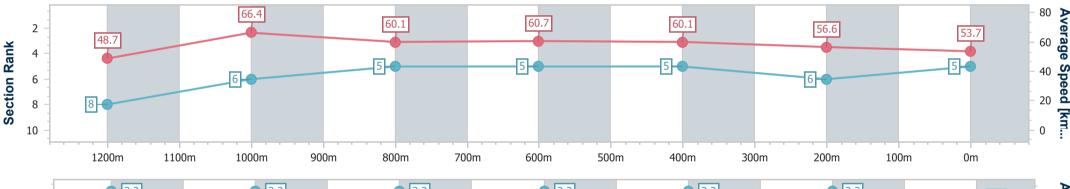
Handicap - 1400m 01 June 2024 - 17:07

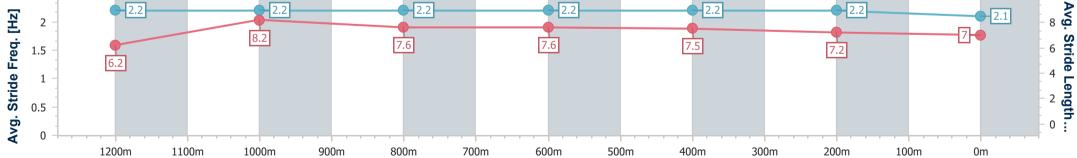


Track Rating: Heavy 10, Weather: Overcast, Rail Position: +1.5m 1000m-930m, +0m Remainder

See	ction	Overall	1200m	1000m	800m	600m	400m	200m			
Sectio	on Times	1:27.47 [5] (0:14.78)	1:12.69 [8] (0:10.50)	1:02.19 [6] (0:11.77)	0:50.42 [5] (0:11.93)	0:38.49 [5] (0:12.19)	0:26.30 [5] (0:12.96)	0:13.34 [6] (0:13.34)			
Average S	speed [km/h]	48.7	66.4	60.1	60.7	60.1	56.6	53.7			
Top Spe	ed [km/h]	69.8	70.5	62.7	61.7	61.7	58.9	55.0			
Avg. Dist.	. to Rail [m]	14.8	9.6	2.4	1.7	3.0	7.8	10.0			
Avg. Strid	le Freq. [Hz]	2.2	2.2	2.2	2.2	2.2	2.2	2.1			
Avg. Stride	e Length [m]	6.2	8.2	7.6	7.6	7.5	7.2	7.0			

RACING





Report Created: Sat 1 June 2024 17:31 GMT+10

[] Ranking at each section and finish

-:--- No data available at this section

NA No data available



Page 7/10

Moon Missile
6
0:10.96 (1200m)
67.8 (1200m)
Finished

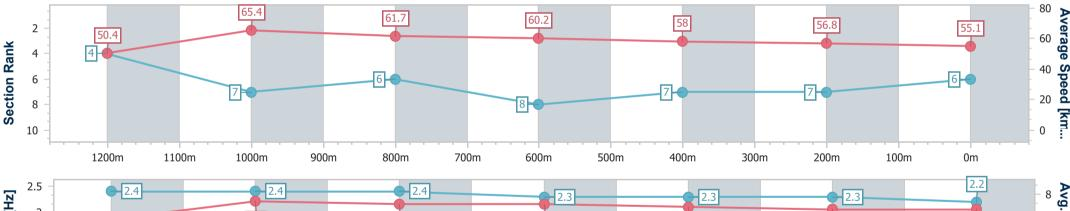
Race 7: CENTURY CRANES NORTHERN JEWEL QTIS 3YC Handicap - 1400m 01 June 2024 - 17:07

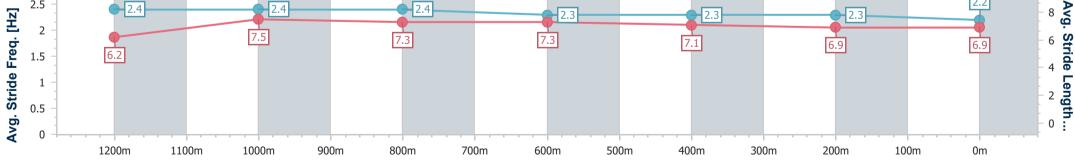


Track Rating: Heavy 10, Weather: Overcast, Rail Position: +1.5m 1000m-930m, +0m Remainder

Section	Overall	1200m	1000m	800m	600m	400m	200m			
Section Times	1:27.88 [6] (0:14.33)	1:13.55 [4] (0:10.96)	1:02.59 [7] (0:11.85)	0:50.74 [6] (0:11.97)	0:38.77 [8] (0:12.80)	0:25.97 [7] (0:12.93)	0:13.04 [7] (0:13.04)			
Average Speed [km/h]	50.4	65.4	61.7	60.2	58.0	56.8	55.1			
Top Speed [km/h]	67.8	67.8	63.5	61.2	60.2	57.9	57.0			
Avg. Dist. to Rail [m]	3.1	0.6	2.5	5.5	5.4	7.3	8.4			
Avg. Stride Freq. [Hz]	2.4	2.4	2.4	2.3	2.3	2.3	2.2			
Avg. Stride Length [m]	6.2	7.5	7.3	7.3	7.1	6.9	6.9			

RACING





Report Created: Sat 1 June 2024 17:31 GMT+10

[] Ranking at each section and finish

-:--- No data available at this section

NA No data available



Page 8/10

Mishani Light
7
0:10.54 (1200m)
70.8 (Overall)
Finished

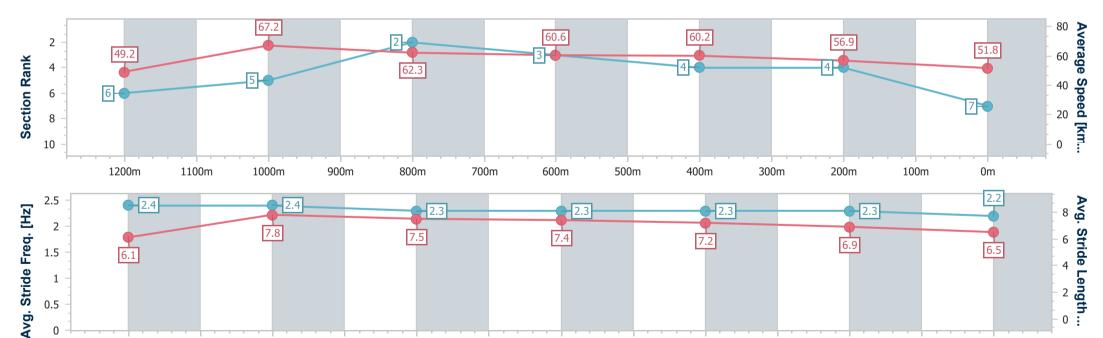
Handicap - 1400m 01 June 2024 - 17:07



Track Rating: Heavy 10, Weather: Overcast, Rail Position: +1.5m 1000m-930m, +0m Remainder

Section	Overall	1200m	1000m	800m	600m	400m	200m			
Section Times	1:27.96 [7] (0:14.68)	1:13.28 [6] (0:10.54)	1:02.74 [5] (0:11.63)	0:51.11 [2] (0:11.91)	0:39.20 [3] (0:12.35)	0:26.85 [4] (0:12.98)	0:13.87 [4] (0:13.87)			
Average Speed [km/h]	49.2	67.2	62.3	60.6	60.2	56.9	51.8			
Top Speed [km/h]	70.8	69.6	64.9	61.9	61.4	59.7	54.2			
Avg. Dist. to Rail [m]	3.4	3.8	1.7	5.5	5.7	8.8	9.9			
Avg. Stride Freq. [Hz]	2.4	2.4	2.3	2.3	2.3	2.3	2.2			
Avg. Stride Length [m]	6.1	7.8	7.5	7.4	7.2	6.9	6.5			

RACING



600m

500m

400m

300m

200m

Report Created: Sat 1 June 2024 17:31 GMT+10

1100m

1000m

900m

800m

700m

[] Ranking at each section and finish

1200m

No data available at this section $\{a_i^*\}_{i=1,\dots,n-1}$

NA No data available

0



0m

Page 9/10

100m

Horse/Jockey Name	King Canute
Final Rank	8
Fastest Section Time (Section)	0:10.60 (1200m)
Top Speed [km/h] (Section)	69.3 (Overall)
Race State	Finished

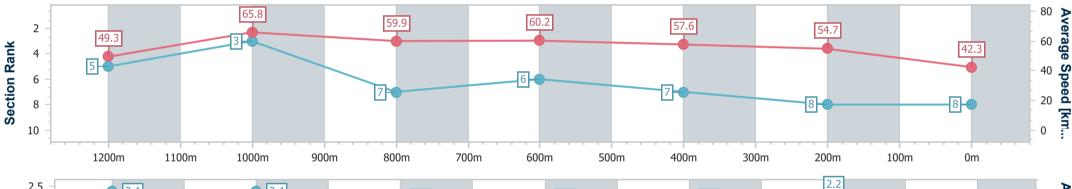
Handicap - 1400m 01 June 2024 - 17:07

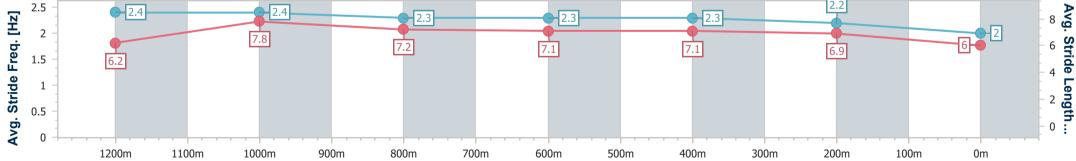


Track Rating: Heavy 10, Weather: Overcast, Rail Position: +1.5m 1000m-930m, +0m Remainder

Section	Overall	1200m	1000m	800m	600m	400m	200m			
Section Times	1:32.32 [8] (0:14.58)	1:17.74 [5] (0:10.60)	1:07.14 [3] (0:11.98)	0:55.16 [7] (0:11.92)	0:43.24 [6] (0:12.83)	0:30.41 [7] (0:13.38)	0:17.03 [8] (0:17.03)			
Average Speed [km/h]	49.3	65.8	59.9	60.2	57.6	54.7	42.3			
Top Speed [km/h]	69.3	69.1	62.8	62.3	61.7	57.4	50.2			
Avg. Dist. to Rail [m]	11.3	10.5	2.2	3.8	4.4	5.7	7.2			
Avg. Stride Freq. [Hz]	2.4	2.4	2.3	2.3	2.3	2.2	2.0			
Avg. Stride Length [m]	6.2	7.8	7.2	7.1	7.1	6.9	6.0			

RACING





Report Created: Sat 1 June 2024 17:31 GMT+10

[] Ranking at each section and finish

-:--- No data available at this section

NA No data available



Page 10/10