

Race 1: AMALGAMATED GROUP Maiden Plate - 1000m



15 February 2025 - 13:04

Track Rating: Soft 7, Weather: Overcast, Rail Position: +7m 800m-400m; +5m 400m-W/Post; +3m Remainder

Section Field		3				Overall 0:58.62 (0:13.47)	800m 0:45.15 (0:10.44)	600m 0:34.71 (0:10.98)	400m 0:23.73 (0:11.62)	200m 0:12.11 (0:12.11)		Last 600m 0:34.71	
Rank	TAB	B Horse/Jockey	Barrier	Top Speed [km/h]	Fastest Section						Margin		Distance Travelled [m]
1	8	RARE AND RELIABLE	2	70.4	0:10.41	0:58.62 [1]	0:44.83 [4]	0:34.42 [4]	0:23.47 [3]	0:12.06 [2]	0:58.62	0:34.42	
		Jace McMurray		800m	800m	(0:13.79)	(0:10.41)	(0:10.95)	(0:11.41)	(0:12.06)			
2	2	ZOUCHASE	3	71.3	0:10.44	0:58.86 [2]	0:45.39 [2]	0:34.95 [1]	0:23.92 [2]	0:12.35 [1]	1.3L	0:34.95	+3
		Tiffani Brooker		Overall	800m	(0:13.47)	(0:10.44)	(0:11.03)	(0:11.57)	(0:12.35)			
3	3	PEARL IN HAY	1	71.1	0:10.43	0:58.90 [3]	0:45.03 [5]	0:34.60 [6]	0:23.67 [5]	0:12.20 [4]	1.5L	0:34.60	-1
		Jaden Lloyd		800m	800m	(0:13.87)	(0:10.43)	(0:10.93)	(0:11.47)	(0:12.20)			
4	11	KICK AND RUN	5	70.7	0:10.32	0:59.23 [4]	0:45.10 [7]	0:34.78 [7]	0:23.95 [6]	0:12.50 [5]	3.3L	0:34.78	+0
		Adin Thompson		800m	800m	(0:14.13)	(0:10.32)	(0:10.83)	(0:11.45)	(0:12.50)			
5	13	REMOMIA	7	69.7	0:10.45	0:59.39 [5]	0:45.92 [1]	0:35.47 [2]	0:24.50 [1]	0:12.77 [3]	4.1L	0:35.47	-4
		Jai Williams		800m	800m	(0:13.47)	(0:10.45)	(0:10.97)	(0:11.73)	(0:12.77)			
6	6	FANCI FLEUR	8	71.3	0:10.41	1:00.06 [6]	0:46.54 [3]	0:36.13 [3]	0:24.89 [4]	0:13.09 [6]	7.9L	0:36.13	+4
		Rob Thorburn		Overall	800m	(0:13.52)	(0:10.41)	(0:11.24)	(0:11.80)	(0:13.09)			
7	9	SHADES OF SUMMER	4	70.7	0:10.32	1:00.29 [7]	0:46.40 [6]	0:36.08 [5]	0:24.89 [7]	0:12.99 [7]	9.2L	0:36.08	+1
		Les Tilley		800m	800m	(0:13.89)	(0:10.32)	(0:11.19)	(0:11.90)	(0:12.99)			

Scratched: Padam Padam (#1), Deep Stealth (#4), Egzakly (#5), Point Two (#7), Spiethtacular (#10), Relatives (#12)







Horse/Jockey Name Rare And Reliable Final Rank 1 Fastest Section Time (Section) 0:10.41 (800m) Top Speed [km/h] (Section) 70.4 (800m) Race State Finished



Aguis Park Gold Coast QLD Professional

Race 1: AMALGAMATED GROUP Maiden Plate - 1000m



15 February 2025 - 13:04

Track Rating: Soft 7, Weather: Overcast, Rail Position: +7m 800m-400m; +5m 400m-W/Post; +3m Remainder

Section	Overall	800m	600m	400m	200m							
Section Times	0:58.62 [1] (0:13.79)	0:44.83 [4] (0:10.41)	0:34.42 [4] (0:10.95)	0:23.47 [3] (0:11.41)	0:12.06 [2] (0:12.06)							
verage Speed [km/h]	52.5	69.1	66.2	63.3	59.6							
Top Speed [km/h]	68.9	70.4	67.3	65.1	61.7							
Avg. Dist. to Rail [m]	5.0	0.6	1.6	2.2	3.5							
Avg. Stride Freq. [Hz]	2.3	2.5	2.4	2.4	2.3							
vg. Stride Length [m]	6.5	7.7	7.6	7.4	7.3							
3 - 4 6 - 52.5 9 - 12 -			4			3			63.3		59.6	- 80 - 60 - 40 . - 20
800m	70	00m	600m	50	00m	400m	30	00m	200m	100m	0m	
2.5 - 2.3 2 - 1.5 - 6.5 1 - 0.5 - 0			7.7]		7.6			7.4		7.3	- 8 6 - 6 - 4 - 2 6

400m

300m

200m

Report Created: Sat 15 February 2025 13:44 GMT+10

700m

600m

500m

[] Ranking at each section and finish

-:--- No data available at this section

800m

NA No data available



0m



Horse/Jockey Name Zouchase Final Rank 2 Fastest Section Time (Section) 0:10.44 (800m) Top Speed [km/h] (Section) 71.3 (Overall) Race State Finished



Aquis Park Gold Coast QLD Professional

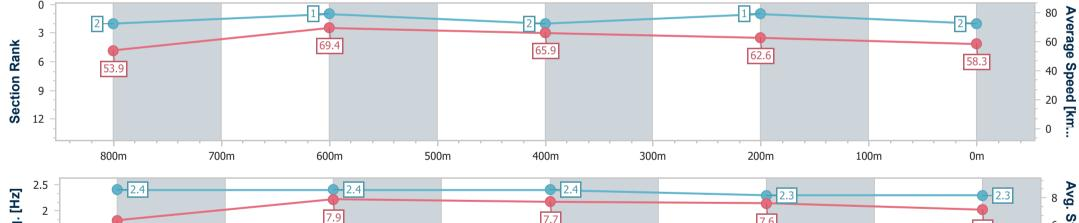
Race 1: AMALGAMATED GROUP Maiden Plate - 1000m

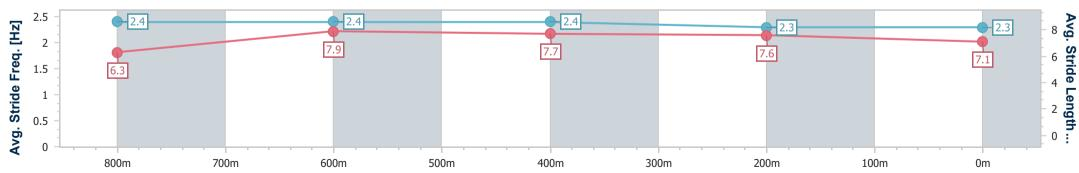


15 February 2025 - 13:04

Track Rating: Soft 7, Weather: Overcast, Rail Position: +7m 800m-400m; +5m 400m-W/Post; +3m Remainder

Section	Overall	800m	600m	400m	200m				
Section Times	0:58.86 [2] (0:13.47)	0:45.39 [2] (0:10.44)	0:34.95 [1] (0:11.03)	0:23.92 [2] (0:11.57)	0:12.35 [1] (0:12.35)				
Average Speed [km/h]	53.9	69.4	65.9	62.6	58.3				
Top Speed [km/h]	71.3	70.5	68.7	63.9	60.1				
Avg. Dist. to Rail [m]	6.5	1.5	2.2	2.7	1.6				
Avg. Stride Freq. [Hz]	2.4	2.4	2.4	2.3	2.3				
Avg. Stride Length [m]	6.3	7.9	7.7	7.6	7.1				





Report Created: Sat 15 February 2025 13:44 GMT+10

[] Ranking at each section and finish

-:--- No data available at this section

NA No data available





Horse/Jockey Name Pearl In Hay Final Rank 3 Fastest Section Time (Section) 0:10.43 (800m) Top Speed [km/h] (Section) 71.1 (800m) Race State Finished



Aquis Park Gold Coast QLD Professional

Race 1: AMALGAMATED GROUP Maiden Plate - 1000m



15 February 2025 - 13:04

200m

Track Rating: Soft 7, Weather: Overcast, Rail Position: +7m 800m-400m; +5m 400m-W/Post; +3m Remainder

Section	Overall	800m	600m	400m	200m							
Section Times	0:58.90 [3] (0:13.87)	0:45.03 [5] (0:10.43)	0:34.60 [6] (0:10.93)	0:23.67 [5] (0:11.47)	0:12.20 [4] (0:12.20)							
Average Speed [km/h]	52.1	69.3	65.9	62.8	59.3							
Top Speed [km/h]	68.5	71.1	67.2	64.5	60.1							
Avg. Dist. to Rail [m]	5.1	0.8	0.3	1.6	3.8							
Avg. Stride Freq. [Hz]	2.3	2.5	2.4	2.4	2.3							
Avg. Stride Length [m]	6.4	7.6	7.5	7.3	7.1							
3 - 552.1 Section Rank			69.3			5			62.8		59.3	80 Average Speed [km
800m	70	00m	600m	50	00m	400m	30	00m	200m	100m	0m	
2.5 - 2.3 -			7.6			7.5			7.3		7.1	Avg. Stride Length

400m

300m

Report Created: Sat 15 February 2025 13:44 GMT+10

700m

600m

500m

[] Ranking at each section and finish

-:--- No data available at this section

800m

NA No data available



0m



Horse/Jockey Name	Kick And Run
Final Rank	4
Fastest Section Time (Section)	0:10.32 (800m)
Top Speed [km/h] (Section)	70.7 (800m)
Race State	Finished



Race 1: AMALGAMATED GROUP Maiden Plate - 1000m



15 February 2025 - 13:04

Track Rating: Soft 7, Weather: Overcast, Rail Position: +7m 800m-400m; +5m 400m-W/Post; +3m Remainder

Section	Overall	800m	600m	400m	200m								
Section Times	0:59.23 [4] (0:14.13)	0:45.10 [7] (0:10.32)	0:34.78 [7] (0:10.83)	0:23.95 [6] (0:11.45)	0:12.50 [5] (0:12.50)								
Average Speed [km/h]	51.2	70.0	66.6	63.1	57.6								
Top Speed [km/h]	68.9	70.7	69.6	64.2	60.4								
Avg. Dist. to Rail [m]	6.9	0.5	1.1	3.8	5.8								
Avg. Stride Freq. [Hz]	2.4	2.6	2.6	2.5	2.4								
vg. Stride Length [m]	5.9	7.5	7.3	6.9	6.7								
3 - 51.2 6 - 7			7			6			5			57.6	- 80 Average - 40 Per - 20 Kin.
800m	70	00m	600m	50	00m	400m	30	00m	200m	100r	m	0m	
2.4			7.5			7.3			6.9			6.7	8 8 6 6 4 Length

400m

300m

200m

Report Created: Sat 15 February 2025 13:44 GMT+10

700m

600m

500m

[] Ranking at each section and finish

-:--- No data available at this section

800m

NA No data available



0m



Horse/Jockey Name	Remomia
Final Rank	5
Fastest Section Time (Section)	0:10.45 (800m)
Top Speed [km/h] (Section)	69.7 (800m)
Race State	Finished



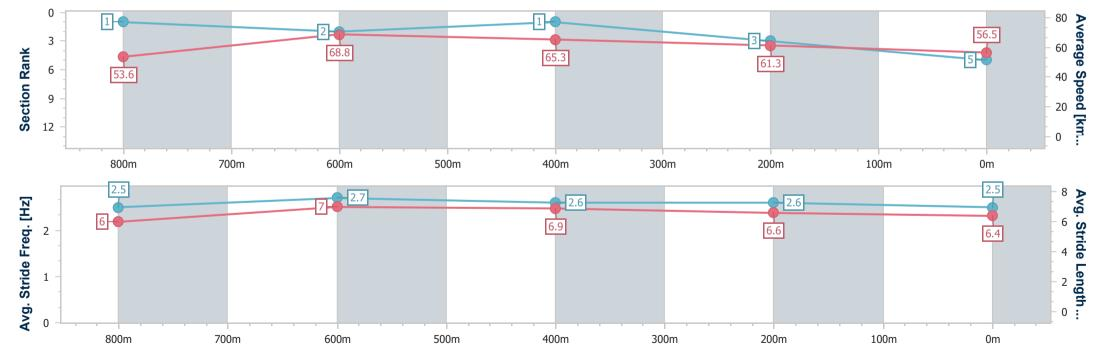
Race 1: AMALGAMATED GROUP Maiden Plate - 1000m



15 February 2025 - 13:04

Track Rating: Soft 7, Weather: Overcast, Rail Position: +7m 800m-400m; +5m 400m-W/Post; +3m Remainder

Section	Overall	800m	600m	400m	200m
Section Times	0:59.39 [5] (0:13.47)	0:45.92 [1] (0:10.45)	0:35.47 [2] (0:10.97)	0:24.50 [1] (0:11.73)	0:12.77 [3] (0:12.77)
Average Speed [km/h	53.6	68.8	65.3	61.3	56.5
Top Speed [km/h]	68.5	69.7	67.3	63.9	58.9
Avg. Dist. to Rail [m]	6.3	0.6	0.8	0.5	0.4
Avg. Stride Freq. [Hz]	2.5	2.7	2.6	2.6	2.5
Avg. Stride Length [m	6.0	7.0	6.9	6.6	6.4



Report Created: Sat 15 February 2025 13:44 GMT+10

[] Ranking at each section and finish

-:--- No data available at this section

NA No data available





Horse/Jockey Name	Fanci Fleur
Final Rank	6
Fastest Section Time (Section)	0:10.41 (800m)
Top Speed [km/h] (Section)	71.3 (Overall)
Race State	Finished



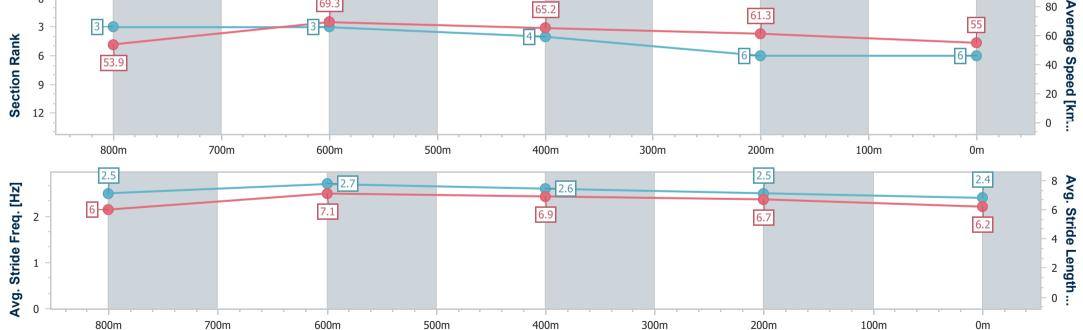
Race 1: AMALGAMATED GROUP Maiden Plate - 1000m



15 February 2025 - 13:04

Track Rating: Soft 7, Weather: Overcast, Rail Position: +7m 800m-400m; +5m 400m-W/Post; +3m Remainder

						400m, Om 400m-W/ Ost, Om Remainder
Section	Overall	800m	600m	400m	200m	
Section Times	1:00.06 [6] (0:13.52)	0:46.54 [3] (0:10.41)	0:36.13 [3] (0:11.24)	0:24.89 [4] (0:11.80)	0:13.09 [6] (0:13.09)	
Average Speed [km/h]	53.9	69.3	65.2	61.3	55.0	
Top Speed [km/h]	71.3	70.6	67.4	63.6	58.6	
Avg. Dist. to Rail [m]	8.0	1.3	2.5	5.0	5.0	
Avg. Stride Freq. [Hz]	2.5	2.7	2.6	2.5	2.4	
Avg. Stride Length [m]	6.0	7.1	6.9	6.7	6.2	



Report Created: Sat 15 February 2025 13:44 GMT+10

[] Ranking at each section and finish

-:--- No data available at this section

NA No data available





Horse/Jockey Name	Shades Of Summer
Final Rank	7
Fastest Section Time (Section)	0:10.32 (800m)
Top Speed [km/h] (Section)	70.7 (800m)
Pace State	Finished

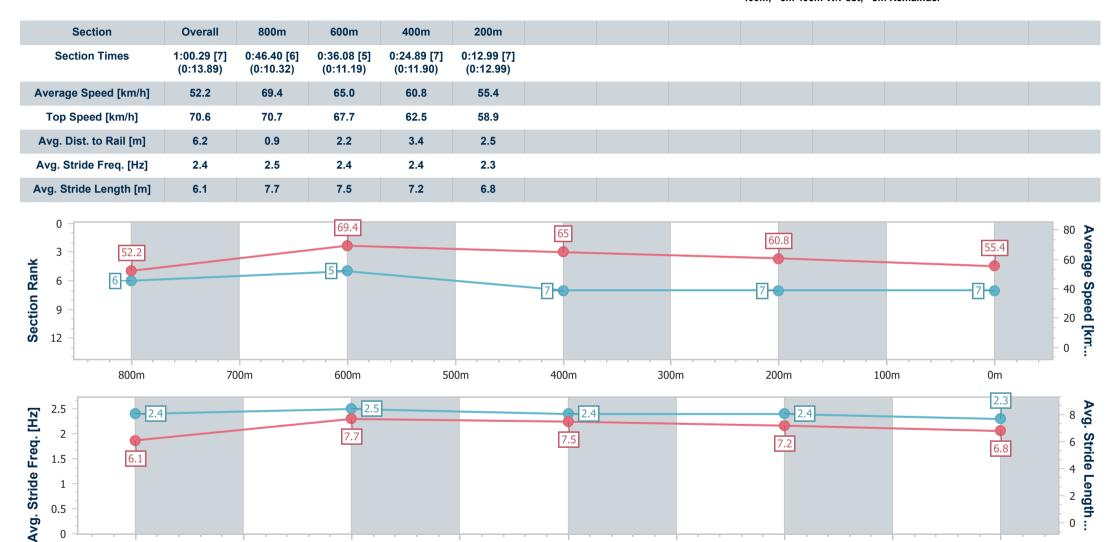


Race 1: AMALGAMATED GROUP Maiden Plate - 1000m



15 February 2025 - 13:04

Track Rating: Soft 7, Weather: Overcast, Rail Position: +7m 800m-400m; +5m 400m-W/Post; +3m Remainder



400m

300m

200m

Report Created: Sat 15 February 2025 13:44 GMT+10

700m

600m

500m

[] Ranking at each section and finish

No data available at this section

800m

NA No data available

0.5 0



0m



Aquis Park Gold Coast QLD Professional Race 2: TONY CARLTON BOOKMAKER 20 YEARS @ GCTC

BENCHMARK 65 Handicap - 1000m



15 February 2025 - 13:39

Track Rating: Soft 5, Weather: Overcast, Rail Position: +7m 800m-400m; +5m 400m-W/Post; +3m Remainder

Section Field		s				Overall 0:57.99 (0:13.47)	800m 0:44.52 (0:10.55)	600m 0:33.97 (0:10.89)	400m 0:23.08 (0:11.16)	200m 0:11.92 (0:11.92)		Last 600m 0:33.97	
Rank	TAE	3 Horse/Jockey	Barrier	Top Speed [km/h]	Fastest Section						Margin		Distance Travelled [m]
1	6	GREYZOUS	5	71.0	0:10.38	0:57.99 [1]	0:44.26 [2]	0:33.88 [2]	0:23.08 [1]	0:11.92 [1]	0:57.99	0:33.88	
		Sean Cormack		800m	800m	(0:13.73)	(0:10.38)	(0:10.80)	(0:11.16)	(0:11.92)			
2	7	PLATINUM LIES	7	69.2	0:10.55	0:58.10 [2]	0:44.63 [1]	0:34.08 [1]	0:23.17 [2]	0:11.94 [2]	0.5L	0:34.08	-1
		Rob Thorburn		Overall	800m	(0:13.47)	(0:10.55)	(0:10.91)	(0:11.23)	(0:11.94)			
3	2	STAROSHKA	4	70.7	0:10.55	0:58.42 [3]	0:44.64 [3]	0:34.09 [4]	0:23.31 [4]	0:12.06 [3]	2.3L	0:34.09	+1
		Ryan Wiggins		800m	800m	(0:13.78)	(0:10.55)	(0:10.78)	(0:11.25)	(0:12.06)			
4	9	RUBYDOO	6	70.4	0:10.49	0:58.53 [4]	0:44.66 [5]	0:34.17 [5]	0:23.28 [5]	0:12.07 [4]	2.8L	0:34.17	+4
		Jace McMurray		800m	800m	(0:13.87)	(0:10.49)	(0:10.89)	(0:11.21)	(0:12.07)			
5	1	ZOURATA	3	71.6	0:10.26	0:58.59 [5]	0:44.34 [6]	0:34.08 [6]	0:23.23 [6]	0:12.08 [6]	3.1L	0:34.08	+1
		Jade Hampson		800m	800m	(0:14.25)	(0:10.26)	(0:10.85)	(0:11.15)	(0:12.08)			
6	4	RYLOV	2	70.9	0:10.47	0:58.79 [6]	0:44.94 [4]	0:34.47 [3]	0:23.69 [3]	0:12.33 [5]	4.1L	0:34.47	-6
		Jai Williams		800m	800m	(0:13.85)	(0:10.47)	(0:10.78)	(0:11.36)	(0:12.33)			

Scratched: Boom Court (#3), Fenton (#5), Who Shot Suzy (#8)

Report Created: Sat 15 February 2025 14:08 GMT+ (Note: Timing is based on position data)

[] Ranking at each section and finish .:-..- No data available at this section

No data available

NA

SCN Saddle cloth number
DNF Did not finish
DNT Did not track





Horse/Jockey Name	Greyzous
Final Rank	1
Fastest Section Time (Section)	0:10.38 (800m)
Top Speed [km/h] (Section)	71.0 (800m)
Race State	Finished



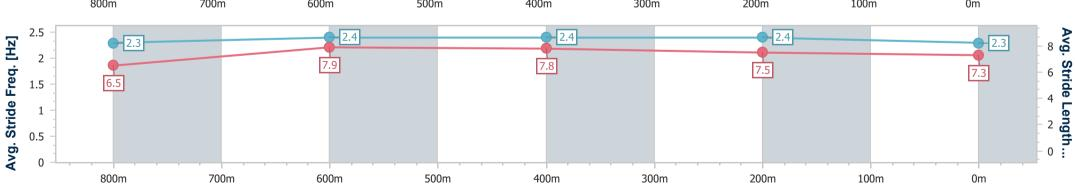
Race 2: TONY CARLTON BOOKMAKER 20 YEARS @ GCTC BENCHMARK 65 Handicap - 1000m



15 February 2025 - 13:39

Track Rating: Soft 5, Weather: Overcast, Rail Position: +7m 800m-400m: +5m 400m-W/Post: +3m Remainder

			·						400m; +5m 40	0m-W/Post; +3n	n Remainder		
Section	Overall	800m	600m	400m	200m								
Section Times	0:57.99 [1] (0:13.73)	0:44.26 [2] (0:10.38)	0:33.88 [2] (0:10.80)	0:23.08 [1] (0:11.16)	0:11.92 [1] (0:11.92)								
Average Speed [km/h]	52.8	69.7	66.9	64.7	60.3								
Top Speed [km/h]	70.5	71.0	67.9	66.1	62.9								
Avg. Dist. to Rail [m]	6.0	1.2	1.2	2.9	3.9								
Avg. Stride Freq. [Hz]	2.3	2.4	2.4	2.4	2.3								
Avg. Stride Length [m]	6.5	7.9	7.8	7.5	7.3								
2 - 2 - 2 - 2 - 2 - 2 - 2 - 2 - 2 - 2 -			69.7			66.9			64.7			60.3	- 80 - 60 - 40 - 20 - 0
800m	70	0m	600m	50	0m	400m	300)m	200m	10)0m	0m	



Report Created: Sat 15 February 2025 14:08 GMT+10

[] Ranking at each section and finish

-:--- No data available at this section

NA No data available





Horse/Jockey Name	Platinum Lies
Final Rank	2
Fastest Section Time (Section)	0:10.55 (800m)
Top Speed [km/h] (Section)	69.2 (Overall)
Race State	Finished



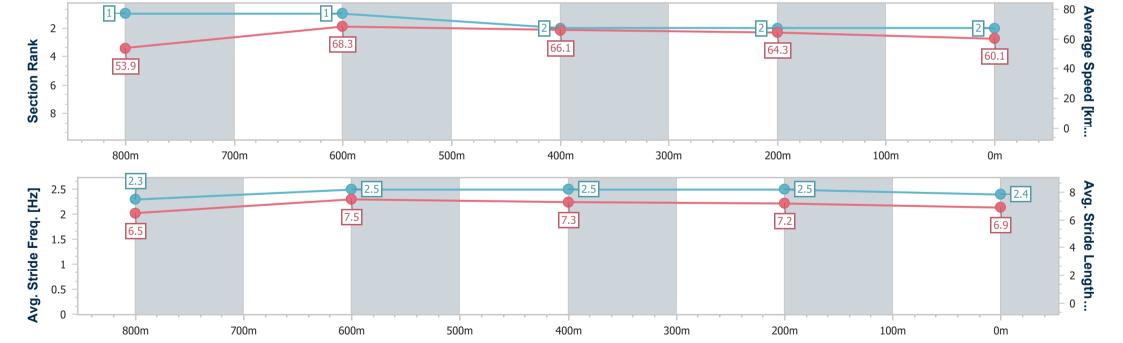
Race 2: TONY CARLTON BOOKMAKER 20 YEARS @ GCTC BENCHMARK 65 Handicap - 1000m



15 February 2025 - 13:39

Track Rating: Soft 5, Weather: Overcast, Rail Position: +7m 800m-400m; +5m 400m-W/Post; +3m Remainder

Section	Overall	800m	600m	400m	200m
Section Times	0:58.10 [2] (0:13.47)	0:44.63 [1] (0:10.55)	0:34.08 [1] (0:10.91)	0:23.17 [2] (0:11.23)	0:11.94 [2] (0:11.94)
Average Speed [km/h]	53.9	68.3	66.1	64.3	60.1
Top Speed [km/h]	69.2	69.1	67.6	65.0	66.5
Avg. Dist. to Rail [m]	8.0	0.4	1.1	0.6	1.7
Avg. Stride Freq. [Hz]	2.3	2.5	2.5	2.5	2.4
Avg. Stride Length [m]	6.5	7.5	7.3	7.2	6.9



Report Created: Sat 15 February 2025 14:08 GMT+10

[] Ranking at each section and finish

-:--- No data available at this section

NA No data available



Page 3/7



Horse/Jockey Name	Staroshka
Final Rank	3
Fastest Section Time (Section)	0:10.55 (800m)
Top Speed [km/h] (Section)	70.7 (800m)
Race State	Finished



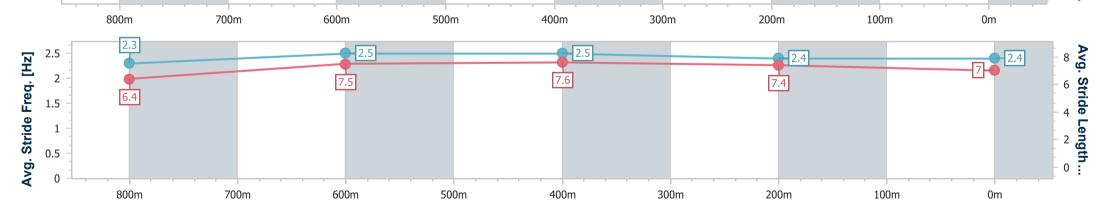
Race 2: TONY CARLTON BOOKMAKER 20 YEARS @ GCTC BENCHMARK 65 Handicap - 1000m



15 February 2025 - 13:39

Track Rating: Soft 5, Weather: Overcast, Rail Position: +7m 800m-400m: +5m 400m-W/Post: +3m Remainder

								400m; +5m 40	0m-W/Post; +3i	m Remainder		
Section	Overall	800m	600m	400m	200m							
Section Times	0:58.42 [3] (0:13.78)	0:44.64 [3] (0:10.55)	0:34.09 [4] (0:10.78)	0:23.31 [4] (0:11.25)	0:12.06 [3] (0:12.06)							
Average Speed [km/h]	52.7	68.6	67.0	64.2	59.8							
Top Speed [km/h]	70.7	70.7	68.1	65.9	61.8							
Avg. Dist. to Rail [m]	5.5	1.5	0.8	2.7	4.7							
Avg. Stride Freq. [Hz]	2.3	2.5	2.5	2.4	2.4							
Avg. Stride Length [m]	6.4	7.5	7.6	7.4	7.0							
2 - Year 19 19 19 19 19 19 19 19 19 19 19 19 19 			68.6			67		64.2			59.8	- 80 - 60 - 40 - 20



Report Created: Sat 15 February 2025 14:08 GMT+10

[] Ranking at each section and finish

-:--- No data available at this section

NA No data available





Horse/Jockey Name	Rubydoo
Final Rank	4
Fastest Section Time (Section)	0:10.49 (800m)
Top Speed [km/h] (Section)	70.4 (800m)
Race State	Finished



Race 2: TONY CARLTON BOOKMAKER 20 YEARS @ GCTC BENCHMARK 65 Handicap - 1000m



15 February 2025 - 13:39

Track Rating: Soft 5, Weather: Overcast, Rail Position: +7m 800m-400m; +5m 400m-W/Post; +3m Remainder

Section	Overall	800m	600m	400m	200m						
Section Times	0:58.53 [4] (0:13.87)	0:44.66 [5] (0:10.49)	0:34.17 [5] (0:10.89)	0:23.28 [5] (0:11.21)	0:12.07 [4] (0:12.07)						
Average Speed [km/h]	52.7	69.1	66.6	64.7	59.5						
Top Speed [km/h]	69.2	70.4	68.5	65.8	62.7						
Avg. Dist. to Rail [m]	7.5	2.5	1.8	3.6	6.6						
Avg. Stride Freq. [Hz]	2.4	2.7	2.6	2.6	2.5						
Avg. Stride Length [m]	6.1	7.2	7.1	6.9	6.6						
Section Rank 4 -			5			5		4		4	- 80 - 60 - 40 - - 20 - 0
800m	700	0m	600m	50	0m	400m	300m	200m	100m	0m	

400m

300m

200m

Report Created: Sat 15 February 2025 14:08 GMT+10

700m

600m

500m

[] Ranking at each section and finish

:--.-- No data available at this section

800m

NA No data available



0m



Horse/Jockey Name	Zourata
Final Rank	5
Fastest Section Time (Section)	0:10.26 (800m)
Top Speed [km/h] (Section)	71.6 (800m)
Race State	Finished



Race 2: TONY CARLTON BOOKMAKER 20 YEARS @ GCTC BENCHMARK 65 Handicap - 1000m



15 February 2025 - 13:39

Track Rating: Soft 5, Weather: Overcast, Rail Position: +7m 800m-400m: +5m 400m-W/Post: +3m Remainder

								40	0m; +5m 400m	n-W/Post; +3m	Remainder		
Section	Overall	800m	600m	400m	200m								
Section Times	0:58.59 [5] (0:14.25)	0:44.34 [6] (0:10.26)	0:34.08 [6] (0:10.85)	0:23.23 [6] (0:11.15)	0:12.08 [6] (0:12.08)								
Average Speed [km/h]	51.0	70.4	66.4	65.0	59.6								
Top Speed [km/h]	69.4	71.6	67.6	66.7	62.5								
Avg. Dist. to Rail [m]	5.8	0.7	1.1	4.9	7.2								
Avg. Stride Freq. [Hz]	2.3	2.5	2.3	2.4	2.3								
vg. Stride Length [m]	6.1	8.0	7.8	7.5	7.2								
2 - 51 4 - 6 - 6 8 -			6			6			6			59.6	- 80 - 60 - 40 - 20 - 0
800m	70	0m	600m	50)m	400m	300	m	200m	100	m	0m	
2.5 2 1.5 1 - 6.1			8 2.5			7.8			7.5			7.2	- 6 - 2

400m

300m

200m

Report Created: Sat 15 February 2025 14:08 GMT+10

700m

600m

500m

[] Ranking at each section and finish

-:--- No data available at this section

800m

NA No data available



0m



Horse/Jockey Name Rylov

Final Rank 6

Fastest Section Time (Section) 0:10.47 (800m)

Top Speed [km/h] (Section) 70.9 (800m)

Race State Finished



Aquis Park Gold Coast QLD Professional

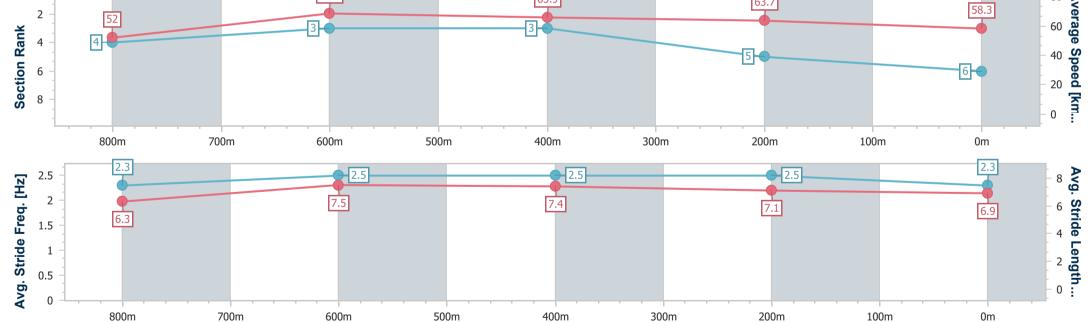
Race 2: TONY CARLTON BOOKMAKER 20 YEARS @ GCTC BENCHMARK 65 Handicap - 1000m



15 February 2025 - 13:39

Track Rating: Soft 5, Weather: Overcast, Rail Position: +7m 800m-400m; +5m 400m-W/Post; +3m Remainder

Section	Overall	800m	600m	400m	200m				
Section Times	0:58.79 [6] (0:13.85)	0:44.94 [4] (0:10.47)	0:34.47 [3] (0:10.78)	0:23.69 [3] (0:11.36)	0:12.33 [5] (0:12.33)				
Average Speed [km/h]	52.0	68.6	65.9	63.7	58.3				
Top Speed [km/h]	68.0	70.9	67.4	65.6	61.4				
Avg. Dist. to Rail [m]	3.6	1.1	1.4	0.5	0.7				
Avg. Stride Freq. [Hz]	2.3	2.5	2.5	2.5	2.3				
Avg. Stride Length [m]	6.3	7.5	7.4	7.1	6.9				



Report Created: Sat 15 February 2025 14:08 GMT+10

[] Ranking at each section and finish

-:--- No data available at this section

NA No data available



Page 7/7



Aquis Park Gold Coast QLD Professional Race 3: HAPPY BIRTHDAY ROSS COOK RATINGS BAND 0 - 58 Handicap - 1000m



15 February 2025 - 14:14

Track Rating: Soft 5, Weather: Overcast, Rail Position: +7m 800m-400m; +5m 400m-W/Post; +3m Remainder

Section Field						Overall 0:58.10 (0:13.33)	800m 0:44.77 (0:10.31)	600m 0:34.46 (0:10.95)	400m 0:23.51 (0:11.54)	200m 0:11.97 (0:11.97)		Last 600m 0:34.46	
Rank	TAB	Horse/Jockey	Barrier	Top Speed [km/h]	Fastest Section						Margin		Distance Travelled [m]
1	4	MAKE IT SO	4	70.4	0:10.37	0:58.10 [1]	0:44.57 [3]	0:34.20 [4]	0:23.31 [3]	0:11.97 [1]	0:58.10	0:34.20	
		Ryan Wiggins		800m	800m	(0:13.53)	(0:10.37)	(0:10.89)	(0:11.34)	(0:11.97)			
2	13	EAGLE'S FIRE	3	71.9	0:10.31	0:58.48 [2]	0:45.15 [1]	0:34.84 [1]	0:23.89 [1]	0:12.31 [2]	2L	0:34.84	+3
		Nozi Tomizawa		Overall	800m	(0:13.33)	(0:10.31)	(0:10.95)	(0:11.58)	(0:12.31)			
3	8	HIT	7	71.0	0:10.44	0:58.49 [3]	0:44.84 [6]	0:34.40 [6]	0:23.38 [6]	0:11.99 [3]	2.1L	0:34.40	+5
		Dale Smith		800m	800m	(0:13.65)	(0:10.44)	(0:11.02)	(0:11.39)	(0:11.99)			
4	15	VELVET	5	71.5	0:10.21	0:58.52 [4]	0:44.94 [4]	0:34.73 [3]	0:23.66 [4]	0:12.02 [4]	2.3L	0:34.73	+0
		Jade Hampson		800m	800m	(0:13.58)	(0:10.21)	(0:11.07)	(0:11.64)	(0:12.02)			
5	5	MISS SHA BLUE	6	70.4	0:10.37	0:58.92 [5]	0:45.31 [5]	0:34.94 [5]	0:23.83 [5]	0:12.29 [6]	4.6L	0:34.94	+6
		Sariah Champkin		800m	800m	(0:13.61)	(0:10.37)	(0:11.11)	(0:11.54)	(0:12.29)			
6	9	RUMI STAR	8	70.1	0:10.58	0:59.06 [6]	0:45.32 [8]	0:34.74 [8]	0:23.80 [7]	0:12.16 [7]	5.4L	0:34.74	+4
		Jace McMurray		800m	800m	(0:13.74)	(0:10.58)	(0:10.94)	(0:11.64)	(0:12.16)			
7	3	FLYING MILO	1	72.0	0:10.25	0:59.56 [7]	0:46.16 [2]	0:35.91 [2]	0:24.95 [2]	0:12.96 [5]	8.2L	0:35.91	-1
		Courtney Bellamy		800m	800m	(0:13.40)	(0:10.25)	(0:10.96)	(0:11.99)	(0:12.96)			
8	1	COPPER SUNSET	2	70.8	0:10.46	0:59.57 [8]	0:45.89 [7]	0:35.43 [7]	0:24.30 [8]	0:12.36 [8]	8.3L	0:35.43	-2
		Luke Dempsey		800m	800m	(0:13.68)	(0:10.46)	(0:11.13)	(0:11.94)	(0:12.36)			

Scratched: Framed It (#10), Curry Legend (#2), Quality Miss (#7), Ready To Boom (#6), Kernel Boom (#11), Snow Falcon (#12), Maltali (#14), Sonic Arrow (#16), Surcote (#17), Magic Talent (#18)

Report Created: Sat 15 February 2025 15:16 GMT+ (Note: Timing is based on position data)

[] Ranking at each section and finish .:-..- No data available at this section

No data available

NA

DNF Did not finishDNT Did not track

Saddle cloth number

SCN





Horse/Jockey Name	Make It So
Final Rank	1
Fastest Section Time (Section)	0:10.37 (800m)
Top Speed [km/h] (Section)	70.4 (800m)
Race State	Finished



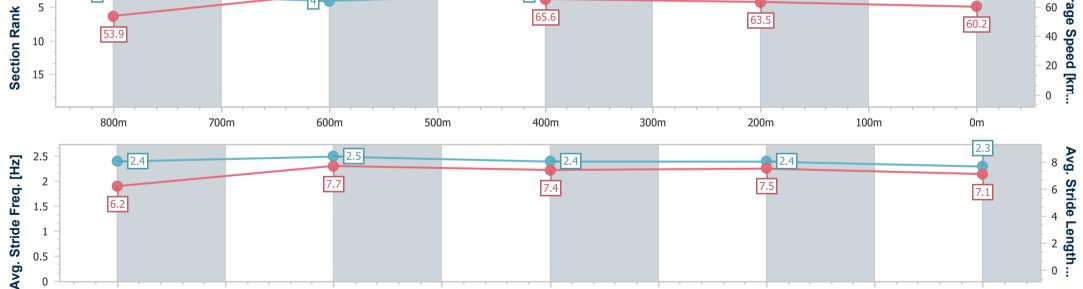
Race 3: HAPPY BIRTHDAY ROSS COOK RATINGS BAND 0 - 58 AQUIS PARK
Handicap - 1000m



15 February 2025 - 14:14

Track Rating: Soft 5, Weather: Overcast, Rail Position: +7m 800m-400m; +5m 400m-W/Post; +3m Remainder

						Toom, Tom Toom Till Cos, Tom Tomania.
Section	Overall	800m	600m	400m	200m	
Section Times	0:58.10 [1] (0:13.53)	0:44.57 [3] (0:10.37)	0:34.20 [4] (0:10.89)	0:23.31 [3] (0:11.34)	0:11.97 [1] (0:11.97)	
Average Speed [km/h]	53.9	69.2	65.6	63.5	60.2	
Top Speed [km/h]	70.4	70.4	67.6	65.5	62.5	
Avg. Dist. to Rail [m]	7.9	0.8	1.5	0.5	1.5	
Avg. Stride Freq. [Hz]	2.4	2.5	2.4	2.4	2.3	
Avg. Stride Length [m]	6.2	7.7	7.4	7.5	7.1	
<u>د</u> 5 - <u>ا</u>			69.2			80



400m

300m

200m

Report Created: Sat 15 February 2025 15:16 GMT+10

700m

600m

500m

Ranking at each section and finish []

No data available at this section -:----

800m

No data available NA



0m



Horse/Jockey Name	Eagle's Fire
Final Rank	2
Fastest Section Time (Section)	0:10.31 (800m)
Top Speed [km/h] (Section)	71.9 (Overall)
Race State	Finished



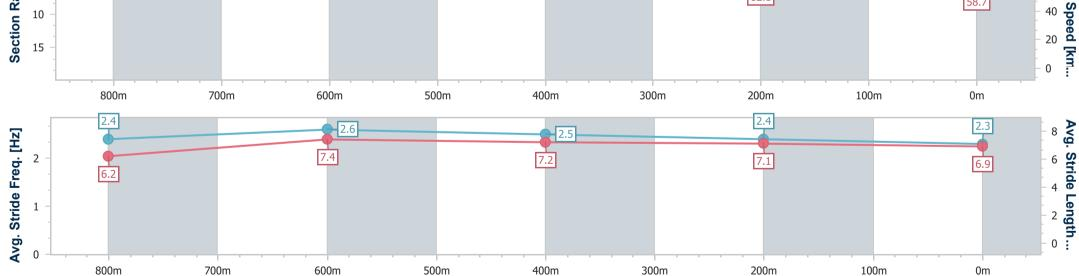
Race 3: HAPPY BIRTHDAY ROSS COOK RATINGS BAND 0 - 58 AQUIS PARK
Handicap - 1000m



15 February 2025 - 14:14

Track Rating: Soft 5, Weather: Overcast, Rail Position: +7m 800m-

			·				400m; +5m 400m-W/Post; +3m Remainder						
Section	Overall	800m	600m	400m	200m								
Section Times	0:58.48 [2] (0:13.33)	0:45.15 [1] (0:10.31)	0:34.84 [1] (0:10.95)	0:23.89 [1] (0:11.58)	0:12.31 [2] (0:12.31)								
Average Speed [km/h]	54.5	70.0	66.3	62.1	58.7								
Top Speed [km/h]	71.9	71.9	69.0	63.7	60.4								
Avg. Dist. to Rail [m]	5.1	0.8	1.5	1.5	1.3								
Avg. Stride Freq. [Hz]	2.4	2.6	2.5	2.4	2.3								
Avg. Stride Length [m]	6.2	7.4	7.2	7.1	6.9								
0 - 10 - 54.5			70			66.3			62.1			2 58.7	- 80 - 60 - 40



Report Created: Sat 15 February 2025 15:16 GMT+10

Ranking at each section and finish []

No data available at this section -:----

No data available NA





Horse/Jockey Name	Hit
Final Rank	3
Fastest Section Time (Section)	0:10.44 (800m)
Top Speed [km/h] (Section)	71.0 (800m)
Race State	Finished



Race 3: HAPPY BIRTHDAY ROSS COOK RATINGS BAND 0 - 58 AQUIS PARK
Handicap - 1000m



15 February 2025 - 14:14

Track Rating: Soft 5, Weather: Overcast, Rail Position: +7m 800m-400m; +5m 400m-W/Post; +3m Remainder

								400111, +5111 400111-77/1	ost, +3iii Keillailluei		
Section	Overall	800m	600m	400m	200m						
Section Times	0:58.49 [3] (0:13.65)	0:44.84 [6] (0:10.44)	0:34.40 [6] (0:11.02)	0:23.38 [6] (0:11.39)	0:11.99 [3] (0:11.99)				<u>'</u>		
verage Speed [km/h]	53.2	69.4	65.9	63.5	60.0						
Top Speed [km/h]	69.1	71.0	67.8	64.6	62.5						
lvg. Dist. to Rail [m]	7.5	2.1	1.9	2.8	4.1						
vg. Stride Freq. [Hz]	2.3	2.4	2.4	2.4	2.3						
g. Stride Length [m]	6.6	8.0	7.8	7.4	7.2						
5 - 6 - 53.2 - 15 - 800m	70	00m	600m	50	00m	400m	300m	63.5 200m	100m	60 0m	- 80 - 60 - 40 - 20
2.5 - 2.3 2 - 1.5 - 6.6 1 - 0.5 -			8 2.4			7.8	39011	7.4	Toom	7.2	- 8 c - 4 c - 2 c c - 2 c - 2 c c - 2 c

400m

300m

200m

Report Created: Sat 15 February 2025 15:16 GMT+10

700m

600m

500m

Ranking at each section and finish []

No data available at this section -:----

800m

No data available NA



0m



Horse/Jockey Name	Velvet
Final Rank	4
Fastest Section Time (Section)	0:10.21 (800m)
Top Speed [km/h] (Section)	71.5 (800m)
Race State	Finished



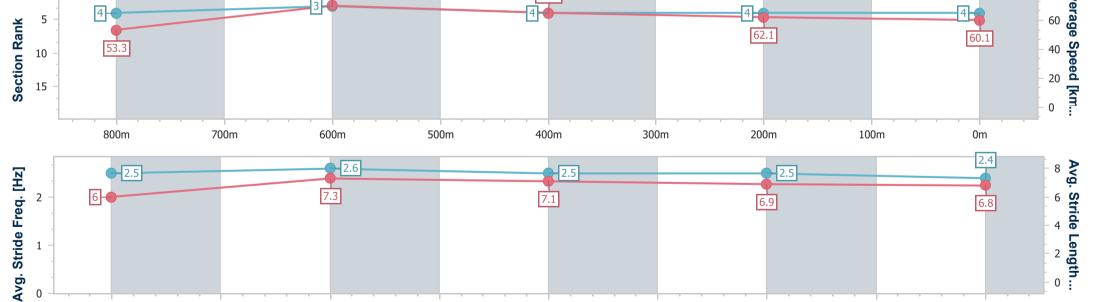
Race 3: HAPPY BIRTHDAY ROSS COOK RATINGS BAND 0 - 58 AQUIS PARK
Handicap - 1000m



15 February 2025 - 14:14

Track Rating: Soft 5, Weather: Overcast, Rail Position: +7m 800m-400m; +5m 400m-W/Post; +3m Remainder

Section	Overall	800m	600m	400m	200m				
Section Times	0:58.52 [4] (0:13.58)	0:44.94 [4] (0:10.21)	0:34.73 [3] (0:11.07)	0:23.66 [4] (0:11.64)	0:12.02 [4] (0:12.02)				
verage Speed [km/h]	53.3	70.0	65.1	62.1	60.1				
Top Speed [km/h]	70.0	71.5	67.3	62.9	62.6				
Avg. Dist. to Rail [m]	6.1	1.8	2.0	3.6	5.3				
vg. Stride Freq. [Hz]	2.5	2.6	2.5	2.5	2.4				
vg. Stride Length [m]	6.0	7.3	7.1	6.9	6.8				



400m

300m

200m

Report Created: Sat 15 February 2025 15:16 GMT+10

700m

600m

500m

[] Ranking at each section and finish

No data available at this section -0----

800m

No data available NA



0m

Page 5/9



Horse/Jockey Name	Miss Sha Blue
Final Rank	5
Fastest Section Time (Section)	0:10.37 (800m)
Top Speed [km/h] (Section)	70.4 (800m)
Race State	Finished



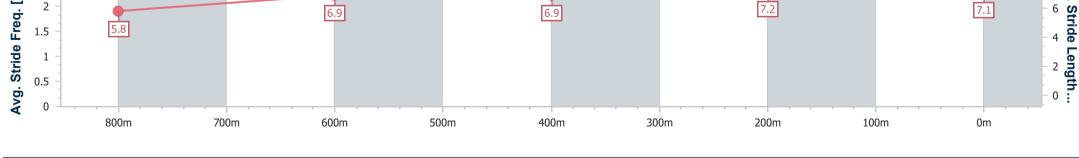
Race 3: HAPPY BIRTHDAY ROSS COOK RATINGS BAND 0 - 58 AQUIS PARK
Handicap - 1000m



15 February 2025 - 14:14

Track Rating: Soft 5, Weather: Overcast, Rail Position: +7m 800m-

					400m; +5m 400m-W/Post; +3m Remainder							
Section	Overall	800m	600m	400m	200m							
Section Times	0:58.92 [5] (0:13.61)	0:45.31 [5] (0:10.37)	0:34.94 [5] (0:11.11)	0:23.83 [5] (0:11.54)	0:12.29 [6] (0:12.29)							
verage Speed [km/h]	53.4	69.6	65.8	62.7	58.6							
Top Speed [km/h]	70.2	70.4	67.4	63.9	60.2							
Avg. Dist. to Rail [m]	7.2	1.6	3.2	2.1	2.7							
Avg. Stride Freq. [Hz]	2.3	2.5	2.5	2.4	2.3							
vg. Stride Length [m]	5.8	6.9	6.9	7.2	7.1							
0 - 5 - 10 - 15 -			69.6			5		62.7		58.6	- 80 - 60 - 40 - 20	
800m	70	00m	600m	50	00m	400m	300m	200m	100m	0m		
2.5			2.5]		2.5		7.2		7.1	- 8	



Report Created: Sat 15 February 2025 15:16 GMT+10

Ranking at each section and finish []

No data available at this section -:----

No data available NA





Horse/Jockey Name	Rumi Star
Final Rank	6
Fastest Section Time (Section)	0:10.58 (800m)
Top Speed [km/h] (Section)	70.1 (800m)
Race State	Finished



Race 3: HAPPY BIRTHDAY ROSS COOK RATINGS BAND 0 - 58 AQUIS PARK Handicap - 1000m



15 February 2025 - 14:14

Track Rating: Soft 5, Weather: Overcast, Rail Position: +7m 800m-400m; +5m 400m-W/Post; +3m Remainder

								400111, 1 3111 4001111	W/Fost, ion Remainde	•	
Section	Overall	800m	600m	400m	200m						
Section Times	0:59.06 [6] (0:13.74)	0:45.32 [8] (0:10.58)	0:34.74 [8] (0:10.94)	0:23.80 [7] (0:11.64)	0:12.16 [7] (0:12.16)						
Average Speed [km/h]	53.3	68.6	65.5	62.1	59.2						
Top Speed [km/h]	68.4	70.1	67.1	63.9	60.0				·		
Avg. Dist. to Rail [m]	9.9	1.7	0.9	1.1	1.6						
Avg. Stride Freq. [Hz]	2.4	2.6	2.5	2.5	2.4				·		
Avg. Stride Length [m]	6.0	7.0	6.7	6.8	6.8						
5 - 8 - 8 - 10 - 15 -			8			7		7		59.2	- 80 - 60 - 40 - 20
800m	70	00m	600m	50	00m	400m	300m	200m	100m	0m	
2 - 6			7 2.6			6.7		6.8		6.8	- 8 - 6 - 4 - 2

400m

300m

200m

Report Created: Sat 15 February 2025 15:16 GMT+10

700m

600m

500m

Ranking at each section and finish []

No data available at this section -:----

800m

No data available NA



0m



Horse/Jockey Name	Flying Milo
Final Rank	7
Fastest Section Time (Section)	0:10.25 (800m)
Top Speed [km/h] (Section)	72.0 (800m)
Race State	Finished



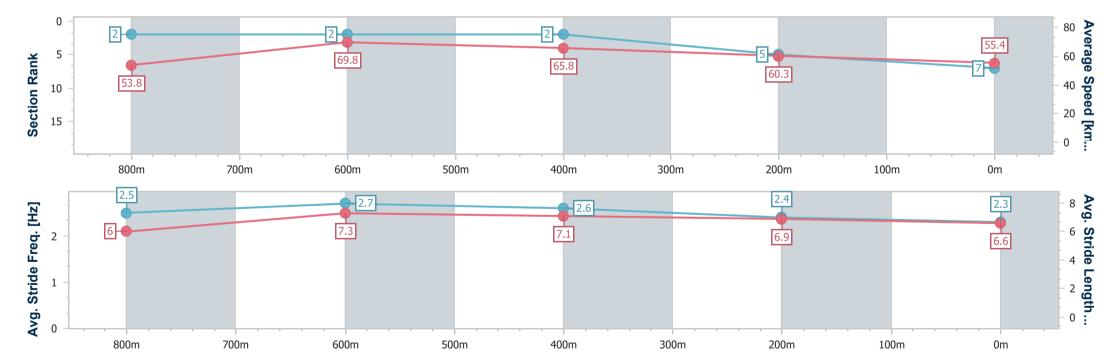
Race 3: HAPPY BIRTHDAY ROSS COOK RATINGS BAND 0 - 58 AQUIS PARK Handicap - 1000m



15 February 2025 - 14:14

Track Rating: Soft 5, Weather: Overcast, Rail Position: +7m 800m-400m; +5m 400m-W/Post; +3m Remainder

Section	Overall	800m	600m	400m	200m
Section Times	0:59.56 [7] (0:13.40)	0:46.16 [2] (0:10.25)	0:35.91 [2] (0:10.96)	0:24.95 [2] (0:11.99)	0:12.96 [5] (0:12.96)
Average Speed [km/h]	53.8	69.8	65.8	60.3	55.4
Top Speed [km/h]	71.5	72.0	68.7	62.3	57.9
Avg. Dist. to Rail [m]	3.8	0.6	1.0	1.1	0.6
Avg. Stride Freq. [Hz]	2.5	2.7	2.6	2.4	2.3
Avg. Stride Length [m]	6.0	7.3	7.1	6.9	6.6



Report Created: Sat 15 February 2025 15:16 GMT+10

[] Ranking at each section and finish

No data available at this section -0----

No data available NA



Page 8/9



Horse/Jockey Name	Copper Sunset
Final Rank	8
Fastest Section Time (Section)	0:10.46 (800m)
Top Speed [km/h] (Section)	70.8 (800m)
Race State	Finished



Race 3: HAPPY BIRTHDAY ROSS COOK RATINGS BAND 0 - 58 AQUIS PARK Handicap - 1000m



15 February 2025 - 14:14

Track Rating: Soft 5, Weather: Overcast, Rail Position: +7m 800m-400m; +5m 400m-W/Post; +3m Remainder

								,			
Section	Overall	800m	600m	400m	200m						
Section Times	0:59.57 [8] (0:13.68)	0:45.89 [7] (0:10.46)	0:35.43 [7] (0:11.13)	0:24.30 [8] (0:11.94)	0:12.36 [8] (0:12.36)						
Average Speed [km/h]	52.7	68.7	64.2	60.3	58.4						
Top Speed [km/h]	70.8	70.8	66.8	61.4	59.7						
Avg. Dist. to Rail [m]	4.9	0.8	1.0	0.4	1.7						
Avg. Stride Freq. [Hz]	2.4	2.6	2.5	2.4	2.3						
vg. Stride Length [m]	6.3	7.4	7.1	6.9	6.9						
5 - 7 7 10 - 15 -			7			8		8		8	- 80 - 60 - 40 - 20
800m	70	00m	600m	50	00m	400m	300m	200m	100m	0m	
2.4			7.4			2.5		2.4		2.3	8
2 - 6.3								[0.9]		0.3	- 6 - 4 - 2 - 0

400m

300m

200m

Report Created: Sat 15 February 2025 15:16 GMT+10

700m

600m

500m

[] Ranking at each section and finish

No data available at this section -:----

800m

No data available NA



0m



Aquis Park Gold Coast QLD Professional Race 4: RPG AUSTRALIA SOCIAL CLUB BENCHMARK 62 Handicap - 2230m



15 February 2025 - 14:49

Track Rating: Soft 5, Weather: Overcast, Rail Position: +7m 800m-400m; +5m 400m-W/Post; +3m Remainder

Section Field		S				Overall 2:20.18 (0:15.63)	2000m 2:04.55 (0:11.51)	1800m 1:53.04 (0:12.55)	1600m 1:40.49 (0:13.03)	1400m 1:27.46 (0:12.75)	1200m 1:14.71 (0:12.48)	1000m 1:02.23 (0:12.64)	Last 600m 0:37.41	
Rank	TAB	B Horse/Jockey	Barrier	Top Speed [km/h]	Fastest Section									Distance Travelled [m]
1	14	AMALGAMATION	3	62.3	0:11.89	2:20.18 [1]	2:04.19 [3]	1:52.30 [5]	1:39.82 [6]	1:26.84 [6]	1:13.85 [6]	1:01.26 [7]	0:36.63	
		Jai Williams		Overall	2000m	(0:15.99)	(0:11.89)	(0:12.48)	(0:12.98)	(0:12.99)	(0:12.59)	(0:12.57)		
2	2	DEVOCEAN	1	63.0	0:11.88	2:20.37 [2]	2:04.37 [4]	1:52.49 [4]	1:39.96 [7]	1:26.99 [7]	1:14.01 [7]	1:01.57 [6]	0:37.09	-6
		Dylan Turner		Overall	2000m	(0:16.00)	(0:11.88)	(0:12.53)	(0:12.97)	(0:12.98)	(0:12.44)	(0:12.52)		
3	1	ROLLER COASTER	2	62.9	0:11.85	2:20.55 [3]	2:04.24 [8]	1:52.39 [8]	1:39.90 [8]	1:26.94 [8]	1:13.95 [8]	1:01.41 [9]	0:37.29	+6
		Corey Sutherland		Overall	2000m	(0:16.31)	(0:11.85)	(0:12.49)	(0:12.96)	(0:12.99)	(0:12.54)	(0:12.23)		
4	5	GIDDY GAN'S JOY	5	62.6	0:11.85	2:20.59 [4]	2:04.54 [6]	1:52.69 [6]	1:40.43 [4]	1:27.55 [4]	1:14.70 [3]	1:02.21 [4]	0:37.56	+3
		Ryan Curatolo		2000m	2000m	(0:16.05)	(0:11.85)	(0:12.26)	(0:12.88)	(0:12.85)	(0:12.49)	(0:12.58)		
5	12	MAGADAN	10	62.9	0:11.77	2:20.85 [5]	2:04.11 [9]	1:52.34 [10]	1:39.90 [9]	1:26.93 [10]	1:14.01 [10]	1:01.45 [10]	0:37.13	+2
		Elione Chaves		2000m	2000m	(0:16.74)	(0:11.77)	(0:12.44)	(0:12.97)	(0:12.92)	(0:12.56)	(0:12.31)		
6	6	RADEGAST	6	63.9	0:11.78	2:21.02 [6]	2:05.09 [2]	1:53.31 [3]	1:40.84 [5]	1:27.96 [5]	1:14.98 [5]	1:02.35 [5]	0:37.67	-6
		Anthony Allen		Overall	2000m	(0:15.93)	(0:11.78)	(0:12.47)	(0:12.88)	(0:12.98)	(0:12.63)	(0:12.63)		
7	11	FORUM ONE	7	63.4	0:11.86	2:21.34 [7]	2:04.49 [11]	1:52.63 [11]	1:40.35 [10]	1:27.60 [9]	1:14.68 [9]	1:02.22 [8]	0:37.87	-4
		Luke Rolls		2000m	2000m	(0:16.85)	(0:11.86)	(0:12.28)	(0:12.75)	(0:12.92)	(0:12.46)	(0:12.34)		
8	10	DECARBONISE	4	67.1	0:11.59	2:21.39 [8]	2:05.38 [5]	1:53.79 [2]	1:41.31 [3]	1:28.36 [3]	1:15.47 [4]	1:03.01 [3]	0:38.35	-7
		Courtney Bellamy		2000m	2000m	(0:16.01)	(0:11.59)	(0:12.48)	(0:12.95)	(0:12.89)	(0:12.46)	(0:12.57)		
9	15	BLUEPRINT	11	63.6	0:11.66	2:21.40 [9]	2:04.62 [10]	1:52.96 [9]	1:40.33 [11]	1:27.31 [11]	1:14.44 [11]	1:01.88 [11]	0:37.41	-3
		Chelsea Baker		2000m	2000m	(0:16.78)	(0:11.66)	(0:12.63)	(0:13.02)	(0:12.87)	(0:12.56)	(0:12.34)		
10	4	SECURITY ADVISOR	9	65.6	0:11.51	2:21.48 [10]	2:05.85 [1]	1:54.34 [1]	1:41.79 [1]	1:28.76 [1]	1:15.96 [2]	1:03.49 [2]	0:38.71	-6
		Rob Thorburn		2000m	2000m	(0:15.63)	(0:11.51)	(0:12.55)	(0:13.03)	(0:12.80)	(0:12.47)	(0:12.64)		

Scratched: Nitroglycerine (#16), Alecia (#9), Kovanos (#3), Imezaaki (#8), Tuqiri (#13), Watermelon (#7)

Report Created: Sat 15 February 2025 15:17 GMT+ (Note: Timing is based on position data)

[] Ranking at each section and finish .:-..- No data available at this section

NA No data available

SCN Saddle cloth number
DNF Did not finish

DNT Did not track



Page 1/15



Race 4: RPG AUSTRALIA SOCIAL CLUB BENCHMARK 62 Handicap - 2230m



15 February 2025 - 14:49

Track Rating: Soft 5, Weather: Overcast, Rail Position: +7m 800m-400m; +5m 400m-W/Post; +3m Remainder

Section Field		5				Overall 2:20.18 (0:15.63)	2000m 2:04.55 (0:11.51)	1800m 1:53.04 (0:12.55)	1600m 1:40.49 (0:13.03)	1400m 1:27.46 (0:12.75)	1200m 1:14.71 (0:12.48)	1000m 1:02.23 (0:12.64)	Last 600m 0:37.41	
Rank	TAE	Horse/Jockey	Barrier	Top Speed [km/h]	Fastest Section									Distance Travelled [m]
11	17	CHIEF COMMAND	8	63.3	0:11.86	2:22.23 [11]	2:06.09 [7]	1:54.23 [7]	1:42.27 [2]	1:29.45 [2]	1:16.76 [1]	1:04.28 [1]	0:39.41	+0
		Jade Hampson		1800m	2000m	(0:16.14)	(0:11.86)	(0:11.96)	(0:12.82)	(0:12.69)	(0:12.48)	(0:12.64)		

Scratched: Nitroglycerine (#16), Alecia (#9), Kovanos (#3), Imezaaki (#8), Tuqiri (#13), Watermelon (#7)



Report Created: Sat 15 February 2025 15:17 GMT+ (Note: Timing is based on position data)

[] Ranking at each section and finish .:-..- No data available at this section

No data available

NA

SCN Saddle cloth number

DNF DNT

Did not finish Did not track





Aquis Park Gold Coast QLD Professional Race 4: RPG AUSTRALIA SOCIAL CLUB BENCHMARK 62 Handicap - 2230m



15 February 2025 - 14:49

Track Rating: Soft 5, Weather: Overcast, Rail Position: +7m 800m-400m; +5m 400m-W/Post; +3m Remainder

Section Field		5				800m 0:49.59 (0:12.18)	600m 0:37.41 (0:12.54)	400m 0:24.87 (0:12.53)	200m 0:12.34 (0:12.34)		Last 600m 0:37.41	
Rank	TAB	B Horse/Jockey	Barrier	Top Speed [km/h]	Fastest Section					Margin		Distance Travelled [m]
1	14	AMALGAMATION	3	62.3	0:11.89	0:48.69 [9]	0:36.63 [9]	0:24.48 [7]	0:12.34 [1]	2:20.18	0:36.63	
		Jai Williams		Overall	2000m	(0:12.06)	(0:12.15)	(0:12.14)	(0:12.34)			
2	2	DEVOCEAN	1	63.0	0:11.88	0:49.05 [6]	0:37.09 [6]	0:24.78 [6]	0:12.35 [4]	1L	0:37.09	-6
		Dylan Turner		Overall	2000m	(0:11.96)	(0:12.31)	(0:12.43)	(0:12.35)			
3	1	ROLLER COASTER	2	62.9	0:11.85	0:49.18 [7]	0:37.29 [5]	0:25.14 [2]	0:12.65 [2]	2L	0:37.29	+6
		Corey Sutherland		Overall	2000m	(0:11.89)	(0:12.15)	(0:12.49)	(0:12.65)			
4	5	GIDDY GAN'S JOY	5	62.6	0:11.85	0:49.63 [4]	0:37.56 [3]	0:25.16 [4]	0:12.66 [3]	2.2L	0:37.56	+3
		Ryan Curatolo		2000m	2000m	(0:12.07)	(0:12.40)	(0:12.50)	(0:12.66)			
5	12	MAGADAN	10	62.9	0:11.77	0:49.14 [10]	0:37.13 [10]	0:24.92 [10]	0:12.68 [5]	3.7L	0:37.13	+2
		Elione Chaves		2000m	2000m	(0:12.01)	(0:12.21)	(0:12.24)	(0:12.68)			
6	6	RADEGAST	6	63.9	0:11.78	0:49.72 [5]	0:37.67 [7]	0:25.29 [8]	0:12.69 [7]	4.5L	0:37.67	-6
		Anthony Allen		Overall	2000m	(0:12.05)	(0:12.38)	(0:12.60)	(0:12.69)			
7	11	FORUM ONE	7	63.4	0:11.86	0:49.88 [8]	0:37.87 [8]	0:25.50 [9]	0:12.88 [9]	6.3L	0:37.87	-4
		Luke Rolls		2000m	2000m	(0:12.01)	(0:12.37)	(0:12.62)	(0:12.88)			
8	10	DECARBONISE	4	67.1	0:11.59	0:50.44 [3]	0:38.35 [4]	0:25.86 [5]	0:12.95 [8]	6.5L	0:38.35	-7
		Courtney Bellamy		2000m	2000m	(0:12.09)	(0:12.49)	(0:12.91)	(0:12.95)			
9	15	BLUEPRINT	11	63.6	0:11.66	0:49.54 [11]	0:37.41 [11]	0:25.30 [11]	0:12.72 [11]	6.6L	0:37.41	-3
		Chelsea Baker		2000m	2000m	(0:12.13)	(0:12.11)	(0:12.58)	(0:12.72)			
10	4	SECURITY ADVISOR	9	65.6	0:11.51	0:50.85 [2]	0:38.71 [1]	0:26.17 [1]	0:13.22 [6]	7L	0:38.71	-6
		Rob Thorburn		2000m	2000m	(0:12.14)	(0:12.54)	(0:12.95)	(0:13.22)			

Scratched: Nitroglycerine (#16), Alecia (#9), Kovanos (#3), Imezaaki (#8), Tuqiri (#13), Watermelon (#7)

Report Created: Sat 15 February 2025 15:17 GMT+ (Note: Timing is based on position data)

[] Ranking at each section and finish .:-..- No data available at this section

NA No data available

SCN Saddle cloth number
DNF Did not finish
DNT Did not track





Race 4: RPG AUSTRALIA SOCIAL CLUB BENCHMARK 62 Handicap - 2230m



15 February 2025 - 14:49

Track Rating: Soft 5, Weather: Overcast, Rail Position: +7m 800m-400m; +5m 400m-W/Post; +3m Remainder

Section Field						800m 0:49.59 (0:12.18)	600m 0:37.41 (0:12.54)	400m 0:24.87 (0:12.53)	200m 0:12.34 (0:12.34)		Last 600m 0:37.41	
Rank	TAB	Horse/Jockey	Barrier	Top Speed [km/h]	Fastest Section					Margin		Distance Travelled [m]
11	17	CHIEF COMMAND	8	63.3	0:11.86	0:51.64 [1]	0:39.41 [2]	0:26.80 [3]	0:13.66 [10]	11.3L	0:39.41	+0
		Jade Hampson		1800m	2000m	(0:12.23)	(0:12.61)	(0:13.14)	(0:13.66)			

Scratched: Nitroglycerine (#16), Alecia (#9), Kovanos (#3), Imezaaki (#8), Tuqiri (#13), Watermelon (#7)







Horse/Jockey Name Amalgamation Final Rank 1 Fastest Section Time (Section) Top Speed [km/h] (Section) Race State Amalgamation 6 Country Coun



Aquis Park Gold Coast QLD Professional

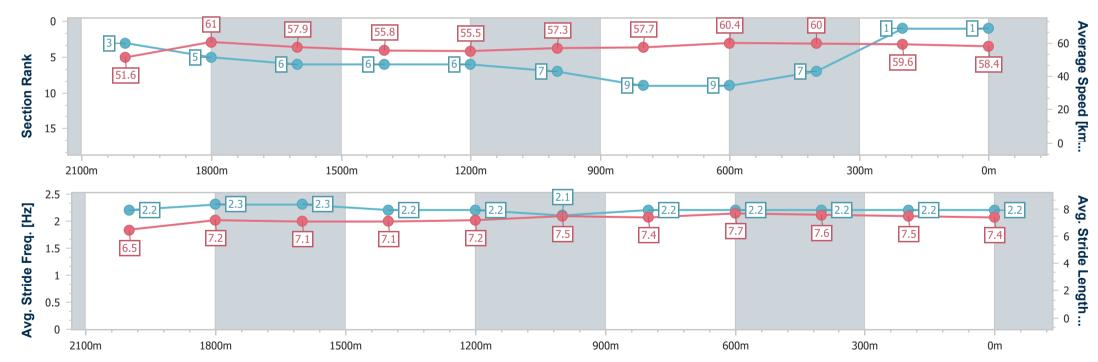
Race 4: RPG AUSTRALIA SOCIAL CLUB BENCHMARK 62 Handicap - 2230m



15 February 2025 - 14:49

Track Rating: Soft 5, Weather: Overcast, Rail Position: +7m 800m-400m; +5m 400m-W/Post; +3m Remainder

Section	Overall	2000m	1800m	1600m	1400m	1200m	1000m	800m	600m	400m	200m	
Section Times	2:20.18 [1] (0:15.99)	2:04.19 [3] (0:11.89)	1:52.30 [5] (0:12.48)	1:39.82 [6] (0:12.98)	1:26.84 [6] (0:12.99)	1:13.85 [6] (0:12.59)	1:01.26 [7] (0:12.57)	0:48.69 [9] (0:12.06)	0:36.63 [9] (0:12.15)	0:24.48 [7] (0:12.14)	0:12.34 [1] (0:12.34)	
Average Speed [km/h]	51.6	61.0	57.9	55.8	55.5	57.3	57.7	60.4	60.0	59.6	58.4	
Top Speed [km/h]	62.3	62.1	59.1	57.1	56.8	58.1	58.5	62.2	62.2	60.7	59.1	
Avg. Dist. to Rail [m]	3.4	2.2	0.5	1.4	2.0	2.2	1.8	2.1	2.9	4.3	3.3	
Avg. Stride Freq. [Hz]	2.2	2.3	2.3	2.2	2.2	2.1	2.2	2.2	2.2	2.2	2.2	
Avg. Stride Length [m]	6.5	7.2	7.1	7.1	7.2	7.5	7.4	7.7	7.6	7.5	7.4	



Report Created: Sat 15 February 2025 15:17 GMT+10

[] Ranking at each section and finish

-:--- No data available at this section

NA No data available



Page 5/15



Horse/Jockey Name Pinal Rank Final Rank 2 Fastest Section Time (Section) Top Speed [km/h] (Section) Race State Devocean 0:11.88 (2000m) 63.0 (Overall) Finished



Aquis Park Gold Coast QLD Professional

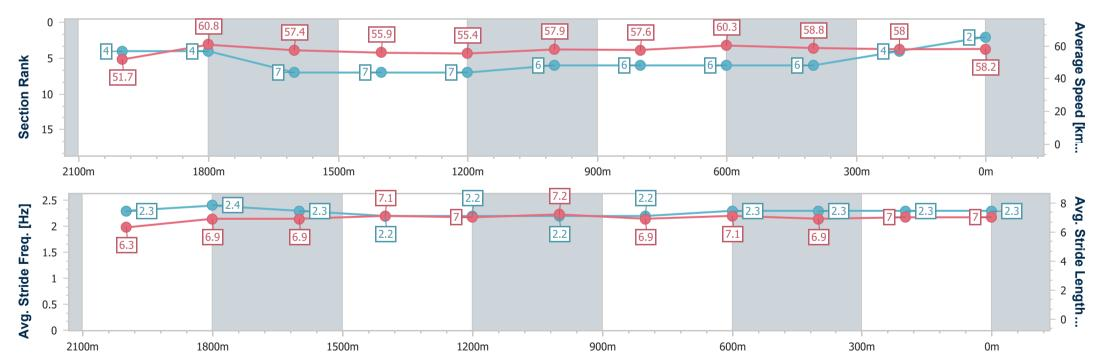
Race 4: RPG AUSTRALIA SOCIAL CLUB BENCHMARK 62 Handicap - 2230m



15 February 2025 - 14:49

Track Rating: Soft 5, Weather: Overcast, Rail Position: +7m 800m-400m; +5m 400m-W/Post; +3m Remainder

Section	Overall	2000m	1800m	1600m	1400m	1200m	1000m	800m	600m	400m	200m	
Section Times	2:20.37 [2] (0:16.00)	2:04.37 [4] (0:11.88)	1:52.49 [4] (0:12.53)	1:39.96 [7] (0:12.97)	1:26.99 [7] (0:12.98)	1:14.01 [7] (0:12.44)	1:01.57 [6] (0:12.52)	0:49.05 [6] (0:11.96)	0:37.09 [6] (0:12.31)	0:24.78 [6] (0:12.43)	0:12.35 [4] (0:12.35)	
Average Speed [km/h]	51.7	60.8	57.4	55.9	55.4	57.9	57.6	60.3	58.8	58.0	58.2	
Top Speed [km/h]	63.0	63.0	58.7	57.2	56.2	58.3	58.3	60.7	60.4	59.3	59.3	
Avg. Dist. to Rail [m]	1.7	1.1	0.3	1.1	0.7	0.7	0.6	0.7	1.5	1.9	0.7	
Avg. Stride Freq. [Hz]	2.3	2.4	2.3	2.2	2.2	2.2	2.2	2.3	2.3	2.3	2.3	
Avg. Stride Length [m]	6.3	6.9	6.9	7.1	7.0	7.2	6.9	7.1	6.9	7.0	7.0	



Report Created: Sat 15 February 2025 15:17 GMT+10

[] Ranking at each section and finish

-:--- No data available at this section

NA No data available



Page 6/15



Horse/Jockey Name Roller Coaster Final Rank 3 Fastest Section Time (Section) Top Speed [km/h] (Section) Race State Roller Coaster 62.9 (Overall) Finished



Aquis Park Gold Coast QLD Professional

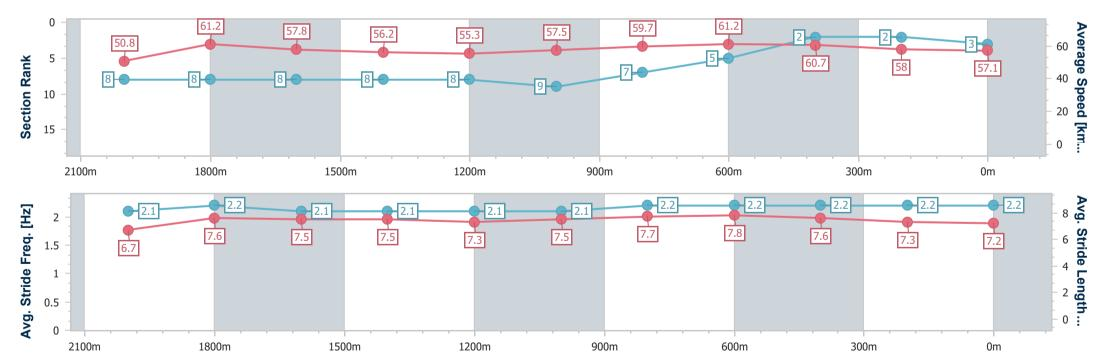
Race 4: RPG AUSTRALIA SOCIAL CLUB BENCHMARK 62 Handicap - 2230m



15 February 2025 - 14:49

Track Rating: Soft 5, Weather: Overcast, Rail Position: +7m 800m-400m; +5m 400m-W/Post; +3m Remainder

Section	Overall	2000m	1800m	1600m	1400m	1200m	1000m	800m	600m	400m	200m	
Section Times	2:20.55 [3] (0:16.31)	2:04.24 [8] (0:11.85)	1:52.39 [8] (0:12.49)	1:39.90 [8] (0:12.96)	1:26.94 [8] (0:12.99)	1:13.95 [8] (0:12.54)	1:01.41 [9] (0:12.23)	0:49.18 [7] (0:11.89)	0:37.29 [5] (0:12.15)	0:25.14 [2] (0:12.49)	0:12.65 [2] (0:12.65)	
Average Speed [km/h]	50.8	61.2	57.8	56.2	55.3	57.5	59.7	61.2	60.7	58.0	57.1	
Top Speed [km/h]	62.9	62.8	59.3	56.9	57.0	58.7	61.0	62.2	61.8	59.0	57.6	
Avg. Dist. to Rail [m]	3.3	2.3	1.1	1.5	1.5	1.9	2.5	2.9	4.0	7.6	8.6	
Avg. Stride Freq. [Hz]	2.1	2.2	2.1	2.1	2.1	2.1	2.2	2.2	2.2	2.2	2.2	
Avg. Stride Length [m]	6.7	7.6	7.5	7.5	7.3	7.5	7.7	7.8	7.6	7.3	7.2	



Report Created: Sat 15 February 2025 15:17 GMT+10

[] Ranking at each section and finish

-:--.- No data available at this section

NA No data available



Page 7/15



Horse/Jockey Name Giddy Gan's Joy Final Rank 4 Fastest Section Time (Section) 0:11.85 (2000m) Top Speed [km/h] (Section) 62.6 (2000m) Race State Finished



Aguis Park Gold Coast QLD Professional

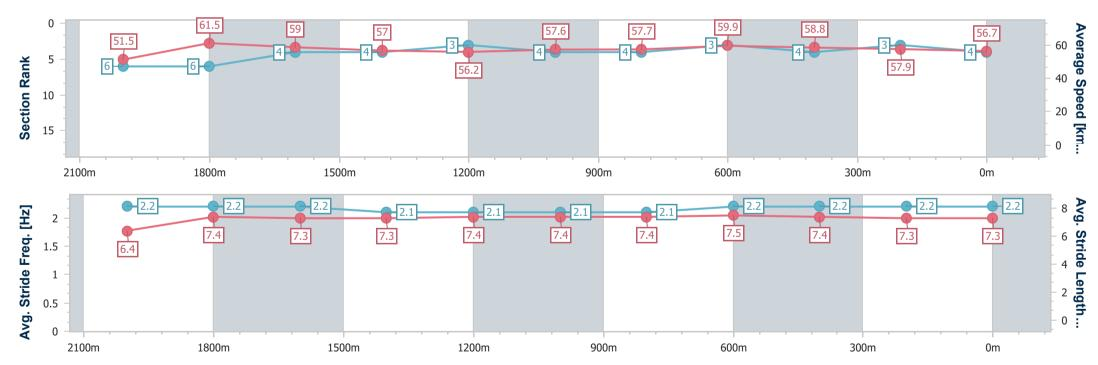
Race 4: RPG AUSTRALIA SOCIAL CLUB BENCHMARK 62 Handicap - 2230m



15 February 2025 - 14:49

Track Rating: Soft 5, Weather: Overcast, Rail Position: +7m 800m-400m; +5m 400m-W/Post; +3m Remainder

Section	Overall	2000m	1800m	1600m	1400m	1200m	1000m	800m	600m	400m	200m	
Section Times	2:20.59 [4] (0:16.05)	2:04.54 [6] (0:11.85)	1:52.69 [6] (0:12.26)	1:40.43 [4] (0:12.88)	1:27.55 [4] (0:12.85)	1:14.70 [3] (0:12.49)	1:02.21 [4] (0:12.58)	0:49.63 [4] (0:12.07)	0:37.56 [3] (0:12.40)	0:25.16 [4] (0:12.50)	0:12.66 [3] (0:12.66)	
Average Speed [km/h]	51.5	61.5	59.0	57.0	56.2	57.6	57.7	59.9	58.8	57.9	56.7	
Top Speed [km/h]	62.3	62.6	60.2	57.9	57.4	58.1	58.6	60.5	59.8	58.2	57.8	
Avg. Dist. to Rail [m]	5.0	3.5	2.1	2.9	2.6	1.8	1.2	1.2	2.4	3.0	2.6	
Avg. Stride Freq. [Hz]	2.2	2.2	2.2	2.1	2.1	2.1	2.1	2.2	2.2	2.2	2.2	
Avg. Stride Length [m]	6.4	7.4	7.3	7.3	7.4	7.4	7.4	7.5	7.4	7.3	7.3	



Report Created: Sat 15 February 2025 15:17 GMT+10

[] Ranking at each section and finish

-:--- No data available at this section

NA No data available



Page 8/15



Horse/Jockey Name	Magadan
Final Rank	5
Fastest Section Time (Section)	0:11.77 (2000m)
Top Speed [km/h] (Section)	62.9 (2000m)
Race State	Finished



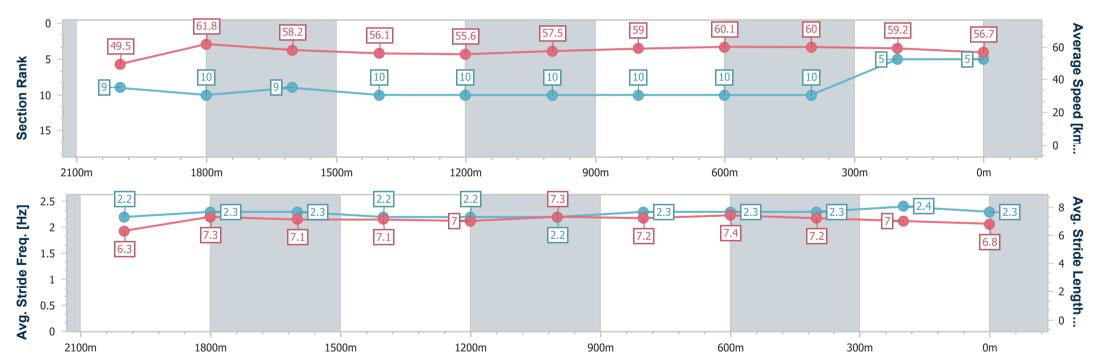
Race 4: RPG AUSTRALIA SOCIAL CLUB BENCHMARK 62 Handicap - 2230m



15 February 2025 - 14:49

Track Rating: Soft 5, Weather: Overcast, Rail Position: +7m 800m-400m: +5m 400m-W/Post; +3m Remainder

Section	Overall	2000m	1800m	1600m	1400m	1200m	1000m	800m	600m	400m	200m	
Section Times	2:20.85 [5] (0:16.74)	2:04.11 [9] (0:11.77)	1:52.34 [10] (0:12.44)	1:39.90 [9] (0:12.97)	1:26.93 [10] (0:12.92)	1:14.01 [10] (0:12.56)	1:01.45 [10] (0:12.31)	0:49.14 [10] (0:12.01)	0:37.13 [10] (0:12.21)	0:24.92 [10] (0:12.24)	0:12.68 [5] (0:12.68)	
Average Speed [km/h]	49.5	61.8	58.2	56.1	55.6	57.5	59.0	60.1	60.0	59.2	56.7	
Top Speed [km/h]	62.0	62.9	60.3	57.4	56.9	58.9	60.8	62.2	61.8	60.5	58.5	
Avg. Dist. to Rail [m]	8.0	2.9	1.5	1.4	1.3	1.3	1.6	1.7	2.7	5.9	6.7	
Avg. Stride Freq. [Hz]	2.2	2.3	2.3	2.2	2.2	2.2	2.3	2.3	2.3	2.4	2.3	
Avg. Stride Length [m]	6.3	7.3	7.1	7.1	7.0	7.3	7.2	7.4	7.2	7.0	6.8	



Report Created: Sat 15 February 2025 15:17 GMT+10

[] Ranking at each section and finish

-:--- No data available at this section

NA No data available





Horse/Jockey Name	Radegast
Final Rank	6
Fastest Section Time (Section)	0:11.78 (2000m)
Top Speed [km/h] (Section)	63.9 (Overall)
Race State	Finished



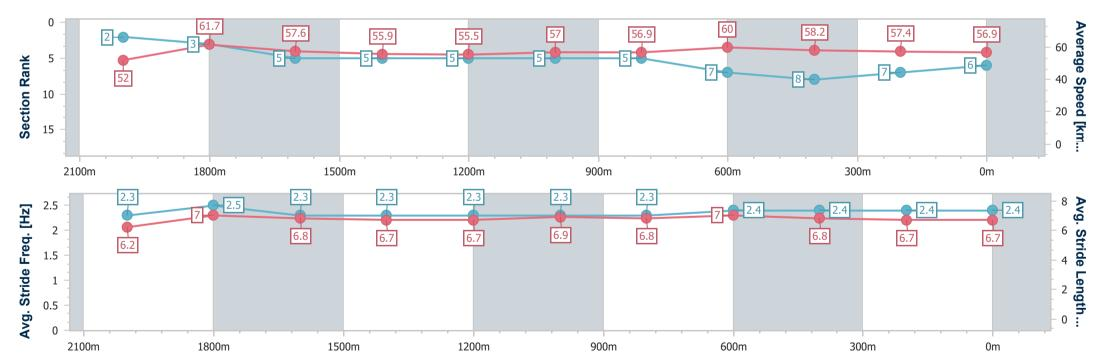
Race 4: RPG AUSTRALIA SOCIAL CLUB BENCHMARK 62 Handicap - 2230m



15 February 2025 - 14:49

Track Rating: Soft 5, Weather: Overcast, Rail Position: +7m 800m-400m; +5m 400m-W/Post; +3m Remainder

Section	Overall	2000m	1800m	1600m	1400m	1200m	1000m	800m	600m	400m	200m	
Section Times	2:21.02 [6] (0:15.93)	2:05.09 [2] (0:11.78)	1:53.31 [3] (0:12.47)	1:40.84 [5] (0:12.88)	1:27.96 [5] (0:12.98)	1:14.98 [5] (0:12.63)	1:02.35 [5] (0:12.63)	0:49.72 [5] (0:12.05)	0:37.67 [7] (0:12.38)	0:25.29 [8] (0:12.60)	0:12.69 [7] (0:12.69)	
Average Speed [km/h]	52.0	61.7	57.6	55.9	55.5	57.0	56.9	60.0	58.2	57.4	56.9	
Top Speed [km/h]	63.9	63.5	59.1	57.4	56.7	57.5	57.8	61.4	60.3	59.0	57.8	
Avg. Dist. to Rail [m]	6.0	3.3	0.3	0.6	0.4	0.6	0.6	0.5	1.3	3.9	5.6	
Avg. Stride Freq. [Hz]	2.3	2.5	2.3	2.3	2.3	2.3	2.3	2.4	2.4	2.4	2.4	
Avg. Stride Length [m]	6.2	7.0	6.8	6.7	6.7	6.9	6.8	7.0	6.8	6.7	6.7	



Report Created: Sat 15 February 2025 15:17 GMT+10

[] Ranking at each section and finish

-:--- No data available at this section

NA No data available



Page 10/15



Horse/Jockey Name Forum One Final Rank 7 Fastest Section Time (Section) 0:11.86 (2000m) Top Speed [km/h] (Section) 63.4 (2000m) Race State Finished



Aquis Park Gold Coast QLD Professional

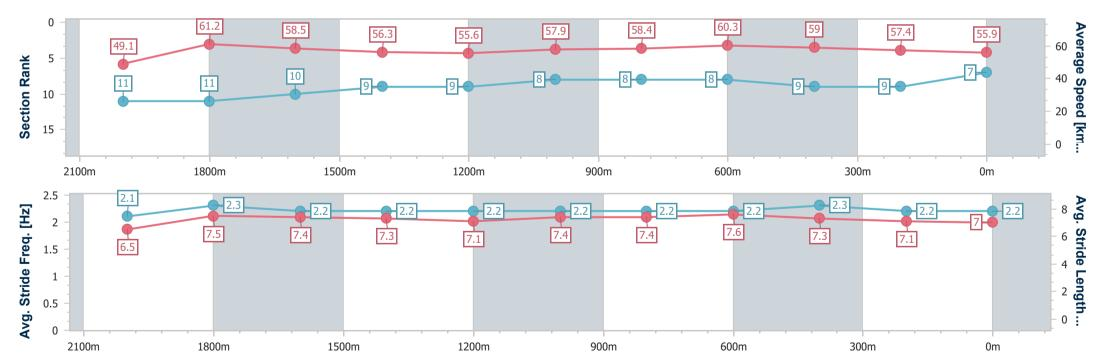
Race 4: RPG AUSTRALIA SOCIAL CLUB BENCHMARK 62 Handicap - 2230m



15 February 2025 - 14:49

Track Rating: Soft 5, Weather: Overcast, Rail Position: +7m 800m-400m; +5m 400m-W/Post; +3m Remainder

Section	Overall	2000m	1800m	1600m	1400m	1200m	1000m	800m	600m	400m	200m	
Section Times	2:21.34 [7] (0:16.85)	2:04.49 [11] (0:11.86)	1:52.63 [11] (0:12.28)	1:40.35 [10] (0:12.75)	1:27.60 [9] (0:12.92)	1:14.68 [9] (0:12.46)	1:02.22 [8] (0:12.34)	0:49.88 [8] (0:12.01)	0:37.87 [8] (0:12.37)	0:25.50 [9] (0:12.62)	0:12.88 [9] (0:12.88)	
Average Speed [km/h]	49.1	61.2	58.5	56.3	55.6	57.9	58.4	60.3	59.0	57.4	55.9	
Top Speed [km/h]	61.9	63.4	60.4	57.7	56.9	59.0	59.3	61.4	60.4	58.0	57.2	
Avg. Dist. to Rail [m]	5.6	2.4	0.5	0.6	0.3	0.3	0.7	1.7	2.8	3.7	4.3	
Avg. Stride Freq. [Hz]	2.1	2.3	2.2	2.2	2.2	2.2	2.2	2.2	2.3	2.2	2.2	
Avg. Stride Length [m]	6.5	7.5	7.4	7.3	7.1	7.4	7.4	7.6	7.3	7.1	7.0	



Report Created: Sat 15 February 2025 15:17 GMT+10

[] Ranking at each section and finish

-:--.- No data available at this section

NA No data available



Page 11/15



Horse/Jockey Name Final Rank Fastest Section Time (Section) Top Speed [km/h] (Section) Race State Decarbonise 8 67.1 (2000m) Finished



Aquis Park Gold Coast QLD Professional

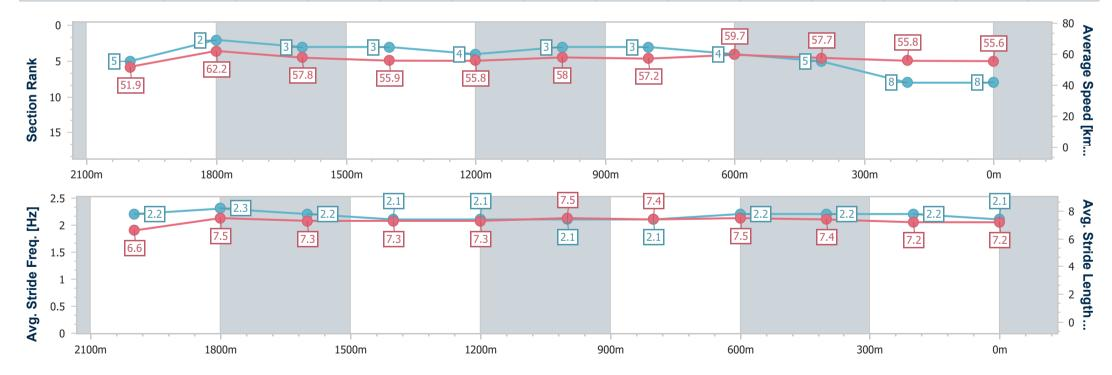
Race 4: RPG AUSTRALIA SOCIAL CLUB BENCHMARK 62 Handicap - 2230m



15 February 2025 - 14:49

Track Rating: Soft 5, Weather: Overcast, Rail Position: +7m 800m-400m; +5m 400m-W/Post; +3m Remainder

Section	Overall	2000m	1800m	1600m	1400m	1200m	1000m	800m	600m	400m	200m	
Section Times	2:21.39 [8] (0:16.01)	2:05.38 [5] (0:11.59)	1:53.79 [2] (0:12.48)	1:41.31 [3] (0:12.95)	1:28.36 [3] (0:12.89)	1:15.47 [4] (0:12.46)	1:03.01 [3] (0:12.57)	0:50.44 [3] (0:12.09)	0:38.35 [4] (0:12.49)	0:25.86 [5] (0:12.91)	0:12.95 [8] (0:12.95)	
Average Speed [km/h]	51.9	62.2	57.8	55.9	55.8	58.0	57.2	59.7	57.7	55.8	55.6	
Top Speed [km/h]	63.7	67.1	58.7	57.1	58.0	58.2	58.1	60.6	59.4	57.3	56.5	
Avg. Dist. to Rail [m]	4.1	2.3	0.4	0.9	0.6	0.6	0.6	0.6	1.0	0.5	0.4	
Avg. Stride Freq. [Hz]	2.2	2.3	2.2	2.1	2.1	2.1	2.1	2.2	2.2	2.2	2.1	
Avg. Stride Length [m]	6.6	7.5	7.3	7.3	7.3	7.5	7.4	7.5	7.4	7.2	7.2	



Report Created: Sat 15 February 2025 15:17 GMT+10

[] Ranking at each section and finish

-:--- No data available at this section

NA No data available



Page 12/15



Horse/Jockey Name Final Rank 9 Fastest Section Time (Section) Top Speed [km/h] (Section) Race State Blueprint 9 0:11.66 (2000m) Finished



Aquis Park Gold Coast QLD Professional

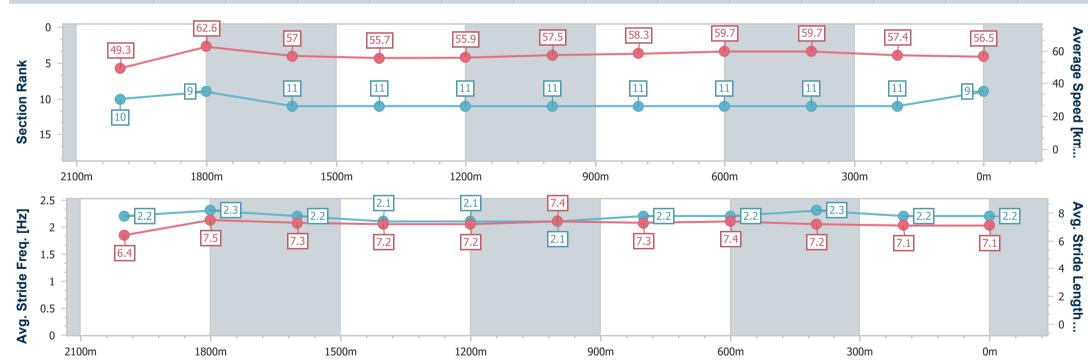
Race 4: RPG AUSTRALIA SOCIAL CLUB BENCHMARK 62 Handicap - 2230m



15 February 2025 - 14:49

Track Rating: Soft 5, Weather: Overcast, Rail Position: +7m 800m-400m; +5m 400m-W/Post; +3m Remainder

Section	Overall	2000m	1800m	1600m	1400m	1200m	1000m	800m	600m	400m	200m	
Section Times	2:21.40 [9] (0:16.78)	2:04.62 [10] (0:11.66)	1:52.96 [9] (0:12.63)	1:40.33 [11] (0:13.02)	1:27.31 [11] (0:12.87)	1:14.44 [11] (0:12.56)	1:01.88 [11] (0:12.34)	0:49.54 [11] (0:12.13)	0:37.41 [11] (0:12.11)	0:25.30 [11] (0:12.58)	0:12.72 [11] (0:12.72)	
Average Speed [km/h]	49.3	62.6	57.0	55.7	55.9	57.5	58.3	59.7	59.7	57.4	56.5	
Top Speed [km/h]	62.7	63.6	59.5	56.1	57.2	58.8	61.2	60.7	60.2	59.0	57.6	
Avg. Dist. to Rail [m]	8.9	3.6	1.1	1.1	0.6	0.4	1.0	1.0	1.2	1.1	2.7	
Avg. Stride Freq. [Hz]	2.2	2.3	2.2	2.1	2.1	2.1	2.2	2.2	2.3	2.2	2.2	
Avg. Stride Length [m]	6.4	7.5	7.3	7.2	7.2	7.4	7.3	7.4	7.2	7.1	7.1	



Report Created: Sat 15 February 2025 15:17 GMT+10

[] Ranking at each section and finish

-:--- No data available at this section

NA No data available



Page 13/15



Horse/Jockey Name	Security Advisor
Final Rank	10
Fastest Section Time (Section)	0:11.51 (2000m)
Top Speed [km/h] (Section)	65.6 (2000m)
Race State	Finished



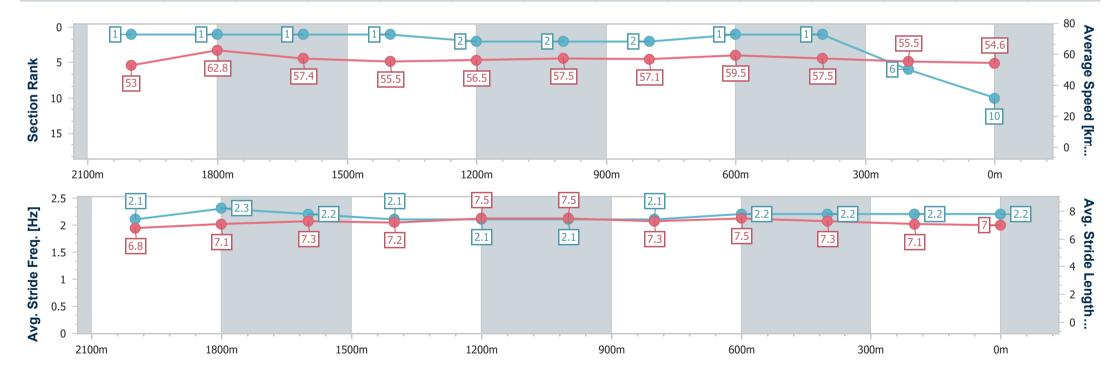
Race 4: RPG AUSTRALIA SOCIAL CLUB BENCHMARK 62 Handicap - 2230m



15 February 2025 - 14:49

Track Rating: Soft 5, Weather: Overcast, Rail Position: +7m 800m-400m; +5m 400m-W/Post; +3m Remainder

Section	Overall	2000m	1800m	1600m	1400m	1200m	1000m	800m	600m	400m	200m	
Section Times	2:21.48 [10] (0:15.63)	2:05.85 [1] (0:11.51)	1:54.34 [1] (0:12.55)	1:41.79 [1] (0:13.03)	1:28.76 [1] (0:12.80)	1:15.96 [2] (0:12.47)	1:03.49 [2] (0:12.64)	0:50.85 [2] (0:12.14)	0:38.71 [1] (0:12.54)	0:26.17 [1] (0:12.95)	0:13.22 [6] (0:13.22)	
Average Speed [km/h]	53.0	62.8	57.4	55.5	56.5	57.5	57.1	59.5	57.5	55.5	54.6	
Top Speed [km/h]	65.5	65.6	59.3	57.6	57.5	58.0	58.6	60.3	58.8	56.1	55.4	
Avg. Dist. to Rail [m]	9.3	3.0	0.5	1.2	0.9	1.2	0.6	0.8	1.0	0.6	1.4	
Avg. Stride Freq. [Hz]	2.1	2.3	2.2	2.1	2.1	2.1	2.1	2.2	2.2	2.2	2.2	
Avg. Stride Length [m]	6.8	7.1	7.3	7.2	7.5	7.5	7.3	7.5	7.3	7.1	7.0	



Report Created: Sat 15 February 2025 15:17 GMT+10

[] Ranking at each section and finish

-:--- No data available at this section

NA No data available



Page 14/15



Horse/Jockey Name Chief Command Final Rank 11 Fastest Section Time (Section) Top Speed [km/h] (Section) Race State Chief Command 63.3 (1800m) Finished



Aquis Park Gold Coast QLD Professional

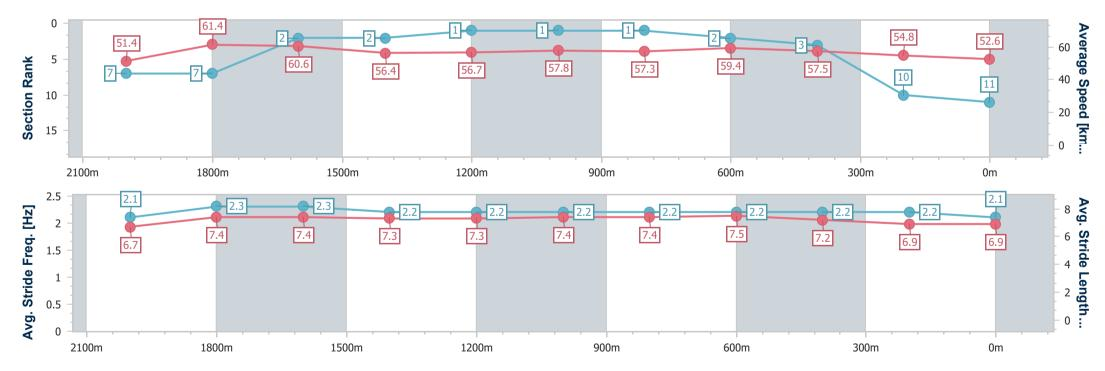
Race 4: RPG AUSTRALIA SOCIAL CLUB BENCHMARK 62 Handicap - 2230m



15 February 2025 - 14:49

Track Rating: Soft 5, Weather: Overcast, Rail Position: +7m 800m-400m; +5m 400m-W/Post; +3m Remainder

Section	Overall	2000m	1800m	1600m	1400m	1200m	1000m	800m	600m	400m	200m	
Section Times	2:22.23 [11] (0:16.14)	2:06.09 [7] (0:11.86)	1:54.23 [7] (0:11.96)	1:42.27 [2] (0:12.82)	1:29.45 [2] (0:12.69)	1:16.76 [1] (0:12.48)	1:04.28 [1] (0:12.64)	0:51.64 [1] (0:12.23)	0:39.41 [2] (0:12.61)	0:26.80 [3] (0:13.14)	0:13.66 [10] (0:13.66)	
Average Speed [km/h]	51.4	61.4	60.6	56.4	56.7	57.8	57.3	59.4	57.5	54.8	52.6	
Top Speed [km/h]	62.5	62.9	63.3	57.8	57.7	58.2	58.2	59.9	59.5	55.8	53.6	
Avg. Dist. to Rail [m]	6.8	4.0	1.8	0.8	0.6	0.8	1.2	2.5	1.5	1.0	0.6	
Avg. Stride Freq. [Hz]	2.1	2.3	2.3	2.2	2.2	2.2	2.2	2.2	2.2	2.2	2.1	
Avg. Stride Length [m]	6.7	7.4	7.4	7.3	7.3	7.4	7.4	7.5	7.2	6.9	6.9	



Report Created: Sat 15 February 2025 15:17 GMT+10

[] Ranking at each section and finish

-:--- No data available at this section

NA No data available



Page 15/15



Race 5: STUART JAMES MEMORIAL BENCHMARK 58 Handicap - 1800m



15 February 2025 - 15:26

Track Rating: Soft 5, Weather: Overcast, Rail Position: +7m 800m-400m; +5m 400m-W/Post; +3m Remainder

Section Field		5				Overall 1:50.47 (0:13.78)	1600m 1:36.69 (0:11.38)	1400m 1:25.31 (0:11.38)	1200m 1:13.93 (0:11.22)	1000m 1:02.71 (0:11.80)	800m 0:50.91 (0:12.17)	600m 0:38.74 (0:12.59)	Last 600m 0:38.74	
Rank	TAE	B Horse/Jockey	Barrier	Top Speed [km/h]	Fastest Section									Distance Travelled [m]
1	3	THE CLAIMANT	11	65.5	0:11.43	1:50.47 [1]	1:36.01 [8]	1:24.44 [8]	1:12.95 [8]	1:01.52 [8]	0:49.81 [8]	0:37.76 [8]	0:37.76	
		Jace McMurray		Overall	1200m	(0:14.46)	(0:11.57)	(0:11.49)	(0:11.43)	(0:11.71)	(0:12.05)	(0:12.27)		
2	9	TIGON PRINCESS	5	64.7	0:11.34	1:50.99 [2]	1:36.68 [7]	1:25.21 [7]	1:13.83 [6]	1:02.49 [6]	0:50.60 [6]	0:38.45 [5]	0:38.45	+3
		Ryan Wiggins		1400m	1200m	(0:14.31)	(0:11.47)	(0:11.38)	(0:11.34)	(0:11.89)	(0:12.15)	(0:12.20)		
3	11	MILEY'S MEMORY	9	68.1	0:11.19	1:51.37 [3]	1:37.36 [3]	1:26.02 [3]	1:14.80 [2]	1:03.61 [1]	0:51.81 [1]	0:39.64 [1]	0:39.64	+0
		Nozi Tomizawa		Overall	1200m	(0:14.01)	(0:11.34)	(0:11.22)	(0:11.19)	(0:11.80)	(0:12.17)	(0:12.59)		
4	6	IMEZAAKI	8	66.4	0:11.30	1:51.66 [4]	1:37.11 [10]	1:25.37 [9]	1:13.74 [10]	1:02.44 [9]	0:50.91 [9]	0:38.80 [10]	0:38.80	-3
		Sean Cormack		Overall	1200m	(0:14.55)	(0:11.74)	(0:11.63)	(0:11.30)	(0:11.53)	(0:12.11)	(0:12.41)		
5	15	DROP THE PILOT	10	65.1	0:11.46	1:51.77 [5]	1:37.20 [11]	1:25.16 [11]	1:13.51 [11]	1:02.05 [11]	0:50.36 [11]	0:38.61 [11]	0:38.61	+0
		Les Tilley		Overall	1200m	(0:14.57)	(0:12.04)	(0:11.65)	(0:11.46)	(0:11.69)	(0:11.75)	(0:12.39)		
6	13	ARCHERS REIGN	6	68.2	0:11.29	1:51.79 [6]	1:37.91 [2]	1:26.52 [2]	1:15.11 [3]	1:03.82 [3]	0:51.99 [3]	0:39.89 [2]	0:39.89	-4
		Courtney Bellamy		Overall	1200m	(0:13.88)	(0:11.39)	(0:11.41)	(0:11.29)	(0:11.83)	(0:12.10)	(0:12.65)		
7	4	PRINCETON AWARD	12	68.0	0:11.35	1:51.89 [7]	1:37.39 [9]	1:25.58 [10]	1:13.98 [9]	1:02.63 [10]	0:50.94 [10]	0:39.08 [9]	0:39.08	+2
		Jai Williams		Overall	1200m	(0:14.50)	(0:11.81)	(0:11.60)	(0:11.35)	(0:11.69)	(0:11.86)	(0:12.26)		
8	7	AUTUNNO	2	64.9	0:11.50	1:52.54 [8]	1:37.91 [12]	1:25.79 [12]	1:14.15 [12]	1:02.65 [12]	0:51.09 [12]	0:39.37 [12]	0:39.37	-6
		Micheal Hellyer		Overall	1200m	(0:14.63)	(0:12.12)	(0:11.64)	(0:11.50)	(0:11.56)	(0:11.72)	(0:12.39)		
9	2	RUSSIAN MYSTIC	3	66.1	0:11.33	1:52.74 [9]	1:38.46 [6]	1:27.01 [6]	1:15.51 [7]	1:04.18 [7]	0:52.33 [7]	0:40.12 [7]	0:40.12	-6
		Chelsea Baker		Overall	1200m	(0:14.28)	(0:11.45)	(0:11.50)	(0:11.33)	(0:11.85)	(0:12.21)	(0:12.54)		
10	20	PARCHEMIN	7	66.4	0:11.22	1:52.99 [10]	1:38.78 [5]	1:27.29 [5]	1:16.07 [4]	1:04.75 [4]	0:52.87 [4]	0:40.63 [4]	0:40.63	-1
		Elione Chaves		Overall	1400m	(0:14.21)	(0:11.49)	(0:11.22)	(0:11.32)	(0:11.88)	(0:12.24)	(0:12.81)		

Scratched: Kaiwi (#17), Tennessee Whiskey (#8), Tuqiri (#16), The Khan (#18), Aces Up (#19), Decarbonise (#14), Hurricane Rosie (#10), Lip Smacker (#12)

Report Created: Sat 15 February 2025 17:32 GMT+ (Note: Timing is based on position data)

[] Ranking at each section and finish .:-..- No data available at this section

NA No data available

SCN Saddle cloth number
DNF Did not finish
DNT Did not track

data processed by TRIPLESDATA

Page 1/16



Race 5: STUART JAMES MEMORIAL BENCHMARK 58 Handicap - 1800m



15 February 2025 - 15:26

Track Rating: Soft 5, Weather: Overcast, Rail Position: +7m 800m-400m; +5m 400m-W/Post; +3m Remainder

Section Field		s				Overall 1:50.47 (0:13.78)	1600m 1:36.69 (0:11.38)	1400m 1:25.31 (0:11.38)	1200m 1:13.93 (0:11.22)	1000m 1:02.71 (0:11.80)	800m 0:50.91 (0:12.17)	600m 0:38.74 (0:12.59)	Last 600m 0:38.74	
Rank	TA	B Horse/Jockey	Barrier	Top Speed [km/h]	Fastest Section									Distance Travelled [m]
11	1	KOZANI	4	66.3	0:11.32	1:53.03 [11]	1:38.89 [4]	1:27.48 [4]	1:16.07 [5]	1:04.75 [5]	0:52.84 [5]	0:40.47 [6]	0:40.47	-7
		Corey Sutherland		Overall	1200m	(0:14.14)	(0:11.41)	(0:11.41)	(0:11.32)	(0:11.91)	(0:12.37)	(0:12.95)		
12	5	CONEY ISLAND BABY	1	69.0	0:11.37	1:55.13 [12]	1:41.35 [1]	1:29.97 [1]	1:18.59 [1]	1:07.22 [2]	0:55.36 [2]	0:42.92 [3]	0:42.92	-9
		Amy Graham		Overall	1200m	(0:13.78)	(0:11.38)	(0:11.38)	(0:11.37)	(0:11.86)	(0:12.44)	(0:13.08)		

Scratched: Kaiwi (#17), Tennessee Whiskey (#8), Tuqiri (#16), The Khan (#18), Aces Up (#19), Decarbonise (#14), Hurricane Rosie (#10), Lip Smacker (#12)







Race 5: STUART JAMES MEMORIAL BENCHMARK 58 Handicap - 1800m



15 February 2025 - 15:26

Track Rating: Soft 5, Weather: Overcast, Rail Position: +7m 800m-400m; +5m 400m-W/Post; +3m Remainder

Section Field		s				400m 0:26.15 (0:13.09)	200m 0:13.06 (0:13.06)		Last 600m 0:38.74	
Rank	TAB	Horse/Jockey	Barrier	Top Speed [km/h]	Fastest Section			Margin		Distance Travelled [m]
1	3	THE CLAIMANT	11	65.5	0:11.43	0:25.49 [4]	0:13.05 [2]	1:50.47	0:37.76	
		Jace McMurray		Overall	1200m	(0:12.44)	(0:13.05)			
2	9	TIGON PRINCESS	5	64.7	0:11.34	0:26.25 [3]	0:13.58 [1]	3L	0:38.45	+3
		Ryan Wiggins		1400m	1200m	(0:12.67)	(0:13.58)			
3	11	MILEY'S MEMORY	9	68.1	0:11.19	0:27.05 [1]	0:13.87 [3]	5L	0:39.64	+0
		Nozi Tomizawa		Overall	1200m	(0:13.18)	(0:13.87)			
4	6	IMEZAAKI	8	66.4	0:11.30	0:26.39 [8]	0:13.59 [5]	6.5L	0:38.80	-3
		Sean Cormack		Overall	1200m	(0:12.80)	(0:13.59)			
5	15	DROP THE PILOT	10	65.1	0:11.46	0:26.22 [11]	0:13.52 [7]	7L	0:38.61	+0
		Les Tilley		Overall	1200m	(0:12.70)	(0:13.52)			
6	13	ARCHERS REIGN	6	68.2	0:11.29	0:27.24 [2]	0:13.93 [4]	7.1L	0:39.89	-4
		Courtney Bellamy		Overall	1200m	(0:13.31)	(0:13.93)			
7	4	PRINCETON AWARD	12	68.0	0:11.35	0:26.82 [5]	0:13.69 [6]	7.6L	0:39.08	+2
		Jai Williams		Overall	1200m	(0:13.13)	(0:13.69)			
8	7	AUTUNNO	2	64.9	0:11.50	0:26.98 [12]	0:14.16 [8]	11.4L	0:39.37	-6
		Micheal Hellyer		Overall	1200m	(0:12.82)	(0:14.16)			
9	2	RUSSIAN MYSTIC	3	66.1	0:11.33	0:27.58 [6]	0:14.26 [9]	12.4L	0:40.12	-6
		Chelsea Baker		Overall	1200m	(0:13.32)	(0:14.26)			
10	20	PARCHEMIN	7	66.4	0:11.22	0:27.82 [7]	0:14.29 [10]	13.9L	0:40.63	-1
		Elione Chaves		Overall	1400m	(0:13.53)	(0:14.29)			

Scratched: Kaiwi (#17), Tennessee Whiskey (#8), Tuqiri (#16), The Khan (#18), Aces Up (#19), Decarbonise (#14), Hurricane Rosie (#10), Lip Smacker (#12)

Report Created: Sat 15 February 2025 17:32 GMT+ (Note: Timing is based on position data)

[] Ranking at each section and finish .:-..- No data available at this section

NA No data available





Race 5: STUART JAMES MEMORIAL BENCHMARK 58 Handicap - 1800m



15 February 2025 - 15:26

Track Rating: Soft 5, Weather: Overcast, Rail Position: +7m 800m-400m; +5m 400m-W/Post; +3m Remainder

Secti Field		s				400m 0:26.15 (0:13.09)	200m 0:13.06 (0:13.06)		Last 600m 0:38.74	
Rank	TAI	3 Horse/Jockey	Barrier	Top Speed [km/h]	Fastest Section			Margin		Distance Travelled [m]
11	1	KOZANI	4	66.3	0:11.32	0:27.52 [10]	0:13.98 [11]	14.1L	0:40.47	-7
		Corey Sutherland		Overall	1200m	(0:13.54)	(0:13.98)			
12	5	CONEY ISLAND BABY	1	69.0	0:11.37	0:29.84 [9]	0:15.67 [12]	26.4L	0:42.92	-9
		Amy Graham		Overall	1200m	(0:14.17)	(0:15.67)			

Scratched: Kaiwi (#17), Tennessee Whiskey (#8), Tuqiri (#16), The Khan (#18), Aces Up (#19), Decarbonise (#14), Hurricane Rosie (#10), Lip Smacker (#12)

Report Created: Sat 15 February 2025 17:32 GMT+ (Note: Timing is based on position data)

[] Ranking at each section and finish:---- No data available at this sectionNo data available





Horse/Jockey Name The Claimant Final Rank 1 Fastest Section Time (Section) Top Speed [km/h] (Section) Race State The Claimant 6 Claimant Final Rank Fina



Aquis Park Gold Coast QLD Professional

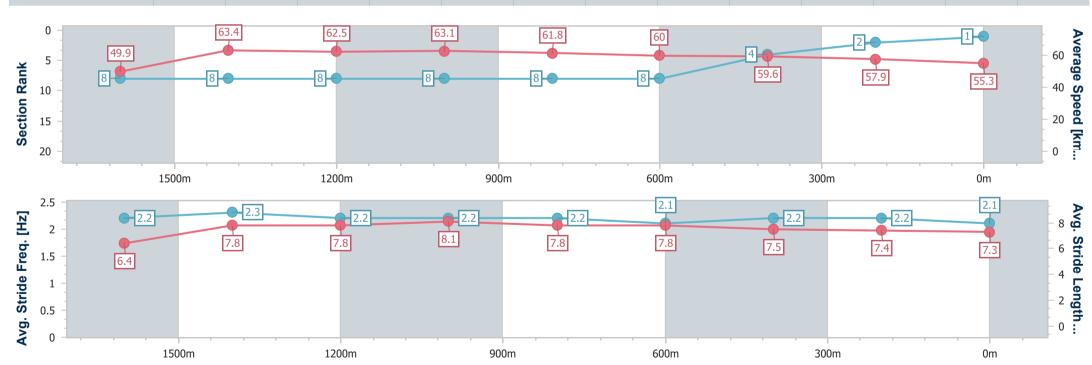
Race 5: STUART JAMES MEMORIAL BENCHMARK 58 Handicap - 1800m



15 February 2025 - 15:26

Track Rating: Soft 5, Weather: Overcast, Rail Position: +7m 800m-400m; +5m 400m-W/Post; +3m Remainder

Section	Overall	1600m	1400m	1200m	1000m	800m	600m	400m	200m		
Section Times	1:50.47 [1] (0:14.46)	1:36.01 [8] (0:11.57)	1:24.44 [8] (0:11.49)	1:12.95 [8] (0:11.43)	1:01.52 [8] (0:11.71)	0:49.81 [8] (0:12.05)	0:37.76 [8] (0:12.27)	0:25.49 [4] (0:12.44)	0:13.05 [2] (0:13.05)		
Average Speed [km/h]	49.9	63.4	62.5	63.1	61.8	60.0	59.6	57.9	55.3		
Top Speed [km/h]	65.5	65.5	63.8	63.8	63.4	61.0	60.3	59.3	57.3		
Avg. Dist. to Rail [m]	9.7	2.9	1.8	1.9	1.2	1.3	2.5	4.0	4.8		
Avg. Stride Freq. [Hz]	2.2	2.3	2.2	2.2	2.2	2.1	2.2	2.2	2.1		
Avg. Stride Length [m]	6.4	7.8	7.8	8.1	7.8	7.8	7.5	7.4	7.3		



Report Created: Sat 15 February 2025 17:32 GMT+10

[] Ranking at each section and finish

-:--- No data available at this section

NA No data available



Page 5/16



Horse/Jockey Name Tigon Princess Final Rank 2 Fastest Section Time (Section) Top Speed [km/h] (Section) Race State Tigon Princess 64.7 (1200m) Finished



Aquis Park Gold Coast QLD Professional

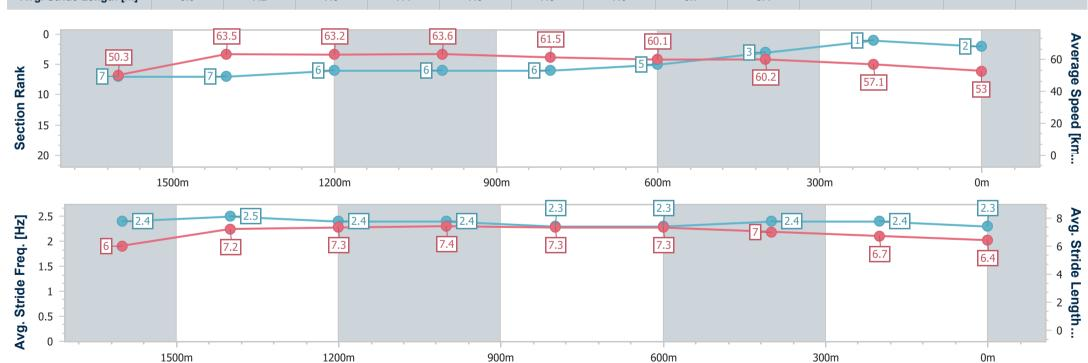
Race 5: STUART JAMES MEMORIAL BENCHMARK 58 Handicap - 1800m



15 February 2025 - 15:26

Track Rating: Soft 5, Weather: Overcast, Rail Position: +7m 800m-400m; +5m 400m-W/Post; +3m Remainder

Section	Overall	1600m	1400m	1200m	1000m	800m	600m	400m	200m		
Section Times	1:50.99 [2] (0:14.31)	1:36.68 [7] (0:11.47)	1:25.21 [7] (0:11.38)	1:13.83 [6] (0:11.34)	1:02.49 [6] (0:11.89)	0:50.60 [6] (0:12.15)	0:38.45 [5] (0:12.20)	0:26.25 [3] (0:12.67)	0:13.58 [1] (0:13.58)		
Average Speed [km/h]	50.3	63.5	63.2	63.6	61.5	60.1	60.2	57.1	53.0		
Top Speed [km/h]	64.5	64.4	64.7	64.7	62.6	61.5	62.4	58.0	55.1		
Avg. Dist. to Rail [m]	4.6	1.7	1.1	1.3	3.0	3.4	3.8	4.4	4.3		
Avg. Stride Freq. [Hz]	2.4	2.5	2.4	2.4	2.3	2.3	2.4	2.4	2.3		
Avg. Stride Length [m]	6.0	7.2	7.3	7.4	7.3	7.3	7.0	6.7	6.4		



Report Created: Sat 15 February 2025 17:32 GMT+10

[] Ranking at each section and finish

-:--- No data available at this section

NA No data available



Page 6/16



Horse/Jockey Name Miley's Memory Final Rank 3 Fastest Section Time (Section) 0:11.19 (1200m) Top Speed [km/h] (Section) 68.1 (Overall) Race State Finished



Aquis Park Gold Coast QLD Professional

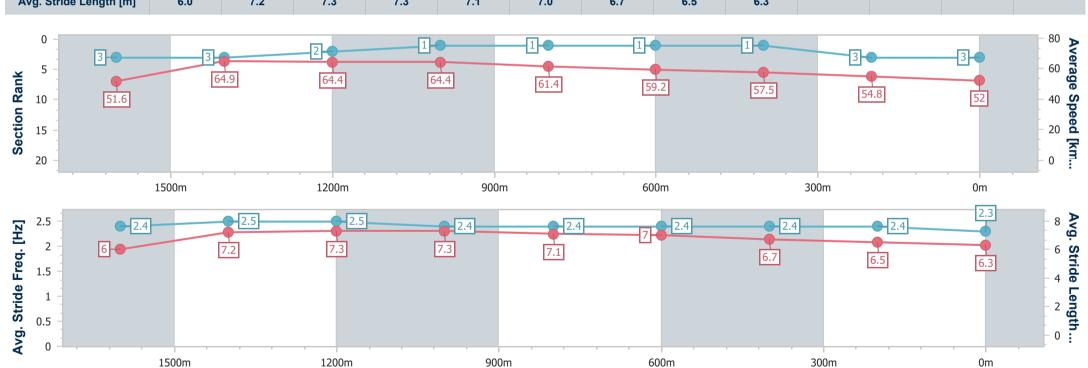
Race 5: STUART JAMES MEMORIAL BENCHMARK 58 Handicap - 1800m



15 February 2025 - 15:26

Track Rating: Soft 5, Weather: Overcast, Rail Position: +7m 800m-400m; +5m 400m-W/Post; +3m Remainder

Section	Overall	1600m	1400m	1200m	1000m	800m	600m	400m	200m		
Section Times	1:51.37 [3] (0:14.01)	1:37.36 [3] (0:11.34)	1:26.02 [3] (0:11.22)	1:14.80 [2] (0:11.19)	1:03.61 [1] (0:11.80)	0:51.81 [1] (0:12.17)	0:39.64 [1] (0:12.59)	0:27.05 [1] (0:13.18)	0:13.87 [3] (0:13.87)		
Average Speed [km/h]	51.6	64.9	64.4	64.4	61.4	59.2	57.5	54.8	52.0		
Top Speed [km/h]	68.1	66.8	65.5	65.7	62.8	59.9	58.4	55.3	53.6		
Avg. Dist. to Rail [m]	9.2	3.6	3.6	3.3	1.4	0.6	1.1	1.8	2.2		
Avg. Stride Freq. [Hz]	2.4	2.5	2.5	2.4	2.4	2.4	2.4	2.4	2.3		
Avg. Stride Length [m]	6.0	7.2	7.3	7.3	7.1	7.0	6.7	6.5	6.3		



Report Created: Sat 15 February 2025 17:32 GMT+10

[] Ranking at each section and finish

-:--- No data available at this section

NA No data available





Horse/Jockey Name Imezaaki Final Rank 4 Fastest Section Time (Section) 0:11.30 (1200m) Top Speed [km/h] (Section) 66.4 (Overall) Race State Finished



Aguis Park Gold Coast QLD Professional

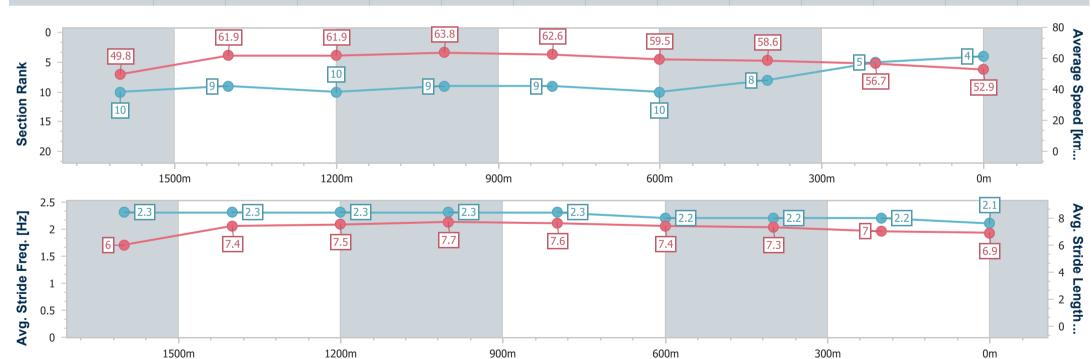
Race 5: STUART JAMES MEMORIAL BENCHMARK 58 Handicap - 1800m



15 February 2025 - 15:26

Track Rating: Soft 5, Weather: Overcast, Rail Position: +7m 800m-400m; +5m 400m-W/Post; +3m Remainder

Section	Overall	1600m	1400m	1200m	1000m	800m	600m	400m	200m		
Section Times	1:51.66 [4] (0:14.55)	1:37.11 [10] (0:11.74)	1:25.37 [9] (0:11.63)	1:13.74 [10] (0:11.30)	1:02.44 [9] (0:11.53)	0:50.91 [9] (0:12.11)	0:38.80 [10] (0:12.41)	0:26.39 [8] (0:12.80)	0:13.59 [5] (0:13.59)		
Average Speed [km/h]	49.8	61.9	61.9	63.8	62.6	59.5	58.6	56.7	52.9		
Top Speed [km/h]	66.4	64.9	63.0	64.3	63.6	61.2	59.1	57.6	54.7		
Avg. Dist. to Rail [m]	5.5	1.4	1.1	1.4	0.6	0.6	2.3	6.2	6.9		
Avg. Stride Freq. [Hz]	2.3	2.3	2.3	2.3	2.3	2.2	2.2	2.2	2.1		
Avg. Stride Length [m]	6.0	7.4	7.5	7.7	7.6	7.4	7.3	7.0	6.9		



Report Created: Sat 15 February 2025 17:32 GMT+10

[] Ranking at each section and finish

-:--- No data available at this section

NA No data available



Page 8/16



Horse/Jockey Name Final Rank Fastest Section Time (Section) Top Speed [km/h] (Section) Race State Drop The Pilot 5 0:11.46 (1200m) Finished



Aquis Park Gold Coast QLD Professional

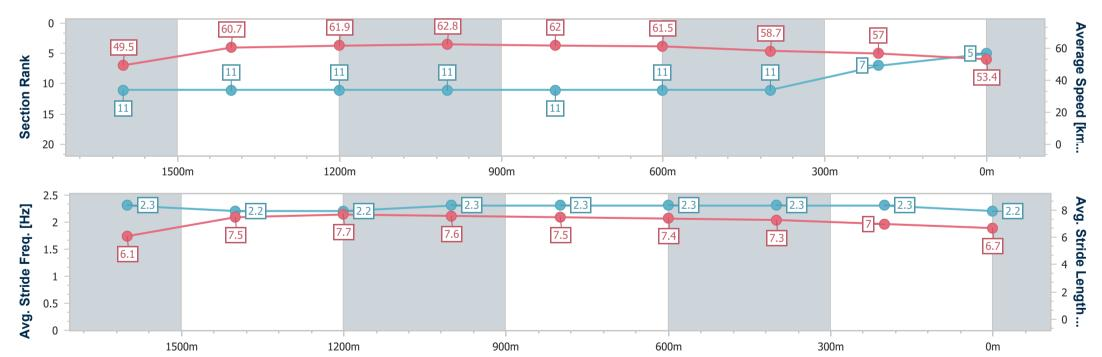
Race 5: STUART JAMES MEMORIAL BENCHMARK 58 Handicap - 1800m



15 February 2025 - 15:26

Track Rating: Soft 5, Weather: Overcast, Rail Position: +7m 800m-400m; +5m 400m-W/Post; +3m Remainder

Section	Overall	1600m	1400m	1200m	1000m	800m	600m	400m	200m		
Section Times	1:51.77 [5] (0:14.57)	1:37.20 [11] (0:12.04)	1:25.16 [11] (0:11.65)	1:13.51 [11] (0:11.46)	1:02.05 [11] (0:11.69)	0:50.36 [11] (0:11.75)	0:38.61 [11] (0:12.39)	0:26.22 [11] (0:12.70)	0:13.52 [7] (0:13.52)		
Average Speed [km/h]	49.5	60.7	61.9	62.8	62.0	61.5	58.7	57.0	53.4		
Top Speed [km/h]	65.1	63.2	62.6	63.3	62.6	62.4	60.5	57.8	55.4		
Avg. Dist. to Rail [m]	7.1	2.2	2.1	2.2	1.2	1.3	1.8	4.9	5.8		
Avg. Stride Freq. [Hz]	2.3	2.2	2.2	2.3	2.3	2.3	2.3	2.3	2.2		
Avg. Stride Length [m]	6.1	7.5	7.7	7.6	7.5	7.4	7.3	7.0	6.7		



Report Created: Sat 15 February 2025 17:32 GMT+10

[] Ranking at each section and finish

-:--- No data available at this section

NA No data available



Page 9/16



Horse/Jockey Name	Archers Reign
Final Rank	6
Fastest Section Time (Section)	0:11.29 (1200m)
Top Speed [km/h] (Section)	68.2 (Overall)
Pace State	Finished



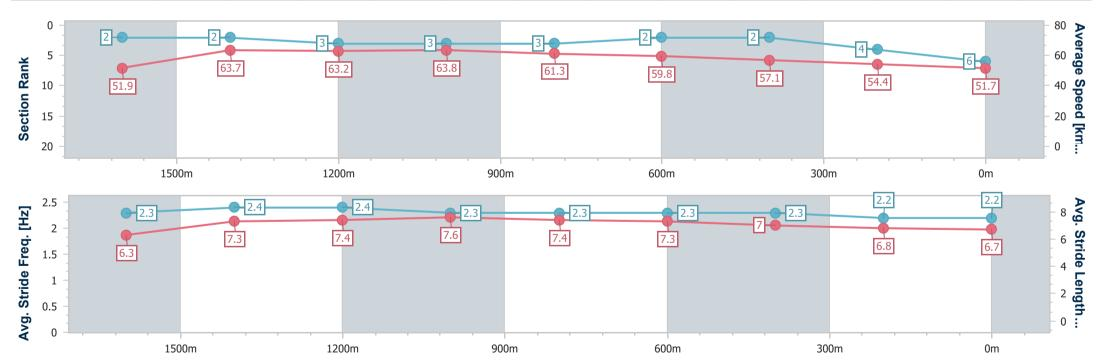
Race 5: STUART JAMES MEMORIAL BENCHMARK 58 Handicap - 1800m



15 February 2025 - 15:26

Track Rating: Soft 5, Weather: Overcast, Rail Position: +7m 800m-400m; +5m 400m-W/Post; +3m Remainder

Section	Overall	1600m	1400m	1200m	1000m	800m	600m	400m	200m		
Section Times	1:51.79 [6] (0:13.88)	1:37.91 [2] (0:11.39)	1:26.52 [2] (0:11.41)	1:15.11 [3] (0:11.29)	1:03.82 [3] (0:11.83)	0:51.99 [3] (0:12.10)	0:39.89 [2] (0:12.65)	0:27.24 [2] (0:13.31)	0:13.93 [4] (0:13.93)		
Average Speed [km/h]	51.9	63.7	63.2	63.8	61.3	59.8	57.1	54.4	51.7		
Top Speed [km/h]	68.2	67.7	64.2	65.1	62.5	61.1	59.0	55.2	53.1		
Avg. Dist. to Rail [m]	5.6	1.3	1.5	1.6	1.0	1.1	1.3	2.1	3.0		
Avg. Stride Freq. [Hz]	2.3	2.4	2.4	2.3	2.3	2.3	2.3	2.2	2.2		
Avg. Stride Length [m]	6.3	7.3	7.4	7.6	7.4	7.3	7.0	6.8	6.7		



Report Created: Sat 15 February 2025 17:32 GMT+10

[] Ranking at each section and finish

-:--- No data available at this section

NA No data available



Page 10/16



Horse/Jockey Name Princeton Award Final Rank 7 Fastest Section Time (Section) 0:11.35 (1200m) Top Speed [km/h] (Section) 68.0 (Overall) Race State Finished



Aquis Park Gold Coast QLD Professional

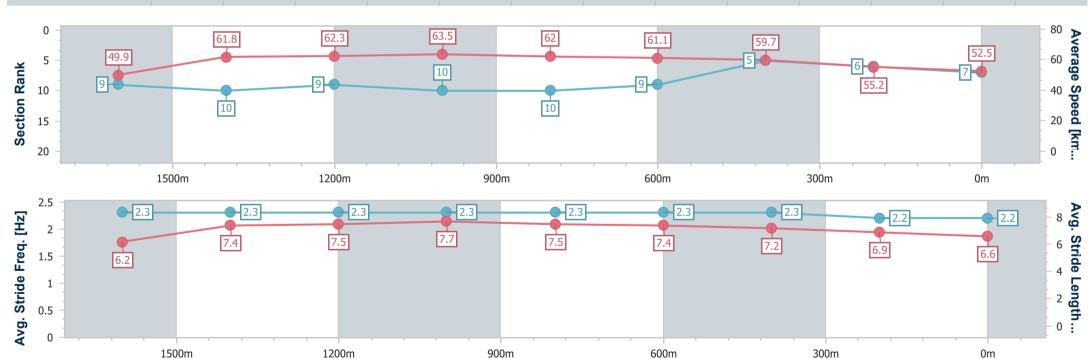
Race 5: STUART JAMES MEMORIAL BENCHMARK 58 Handicap - 1800m



15 February 2025 - 15:26

Track Rating: Soft 5, Weather: Overcast, Rail Position: +7m 800m-400m; +5m 400m-W/Post; +3m Remainder

Section	Overall	1600m	1400m	1200m	1000m	800m	600m	400m	200m		
Section Times	1:51.89 [7] (0:14.50)	1:37.39 [9] (0:11.81)	1:25.58 [10] (0:11.60)	1:13.98 [9] (0:11.35)	1:02.63 [10] (0:11.69)	0:50.94 [10] (0:11.86)	0:39.08 [9] (0:12.26)	0:26.82 [5] (0:13.13)	0:13.69 [6] (0:13.69)		
Average Speed [km/h]	49.9	61.8	62.3	63.5	62.0	61.1	59.7	55.2	52.5		
Top Speed [km/h]	68.0	64.6	63.1	63.9	62.8	62.0	61.3	56.8	53.5		
Avg. Dist. to Rail [m]	9.7	2.4	2.0	2.2	1.2	2.1	3.4	4.2	4.5		
Avg. Stride Freq. [Hz]	2.3	2.3	2.3	2.3	2.3	2.3	2.3	2.2	2.2		
Avg. Stride Length [m]	6.2	7.4	7.5	7.7	7.5	7.4	7.2	6.9	6.6		



Report Created: Sat 15 February 2025 17:32 GMT+10

[] Ranking at each section and finish

-:--- No data available at this section

NA No data available



Page 11/16



Horse/Jockey Name Autunno Final Rank 8 Fastest Section Time (Section) Top Speed [km/h] (Section) Race State Autunno 64.9 (Overall) Finished



Aquis Park Gold Coast QLD Professional

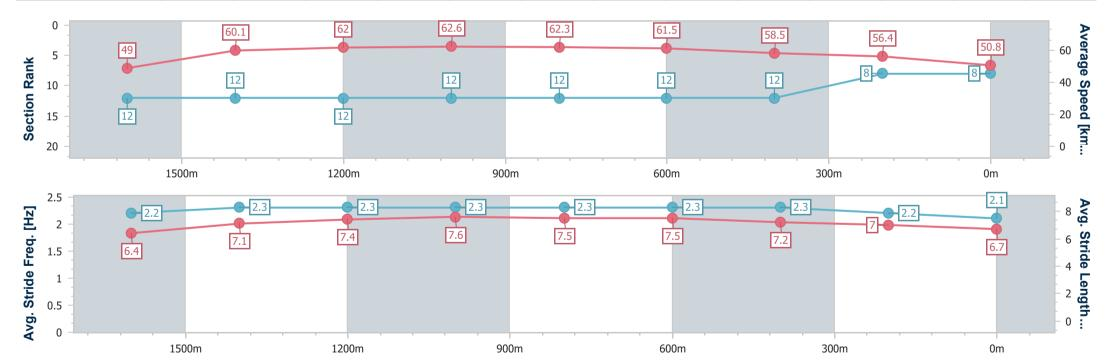
Race 5: STUART JAMES MEMORIAL BENCHMARK 58 Handicap - 1800m



15 February 2025 - 15:26

Track Rating: Soft 5, Weather: Overcast, Rail Position: +7m 800m-400m; +5m 400m-W/Post; +3m Remainder

Section	Overall	1600m	1400m	1200m	1000m	800m	600m	400m	200m		
Section Times	1:52.54 [8] (0:14.63)	1:37.91 [12] (0:12.12)	1:25.79 [12] (0:11.64)	1:14.15 [12] (0:11.50)	1:02.65 [12] (0:11.56)	0:51.09 [12] (0:11.72)	0:39.37 [12] (0:12.39)	0:26.98 [12] (0:12.82)	0:14.16 [8] (0:14.16)		
Average Speed [km/h]	49.0	60.1	62.0	62.6	62.3	61.5	58.5	56.4	50.8		
Top Speed [km/h]	64.9	62.3	62.9	63.0	62.9	62.8	59.5	57.7	53.8		
Avg. Dist. to Rail [m]	1.8	1.0	1.1	0.9	0.6	0.8	1.2	3.9	5.1		
Avg. Stride Freq. [Hz]	2.2	2.3	2.3	2.3	2.3	2.3	2.3	2.2	2.1		
Avg. Stride Length [m]	6.4	7.1	7.4	7.6	7.5	7.5	7.2	7.0	6.7		



Report Created: Sat 15 February 2025 17:32 GMT+10

[] Ranking at each section and finish

-:--- No data available at this section

NA No data available





Horse/Jockey Name Russian Mystic Final Rank 9 Fastest Section Time (Section) 0:11.33 (1200m) Top Speed [km/h] (Section) 66.1 (Overall) Race State Finished



Aquis Park Gold Coast QLD Professional

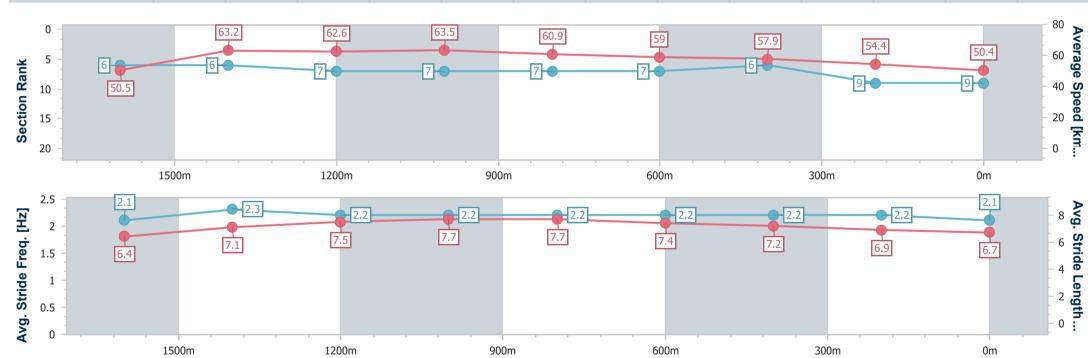
Race 5: STUART JAMES MEMORIAL BENCHMARK 58 Handicap - 1800m



15 February 2025 - 15:26

Track Rating: Soft 5, Weather: Overcast, Rail Position: +7m 800m-400m; +5m 400m-W/Post; +3m Remainder

Section	Overall	1600m	1400m	1200m	1000m	800m	600m	400m	200m		
Section Times	1:52.74 [9] (0:14.28)	1:38.46 [6] (0:11.45)	1:27.01 [6] (0:11.50)	1:15.51 [7] (0:11.33)	1:04.18 [7] (0:11.85)	0:52.33 [7] (0:12.21)	0:40.12 [7] (0:12.54)	0:27.58 [6] (0:13.32)	0:14.26 [9] (0:14.26)		
Average Speed [km/h]	50.5	63.2	62.6	63.5	60.9	59.0	57.9	54.4	50.4		
Top Speed [km/h]	66.1	65.3	64.1	64.6	62.3	60.1	59.0	55.6	52.0		
Avg. Dist. to Rail [m]	2.7	1.0	0.3	0.7	0.6	0.5	1.9	2.7	3.2		
Avg. Stride Freq. [Hz]	2.1	2.3	2.2	2.2	2.2	2.2	2.2	2.2	2.1		
Avg. Stride Length [m]	6.4	7.1	7.5	7.7	7.7	7.4	7.2	6.9	6.7		



Report Created: Sat 15 February 2025 17:32 GMT+10

[] Ranking at each section and finish

-:--- No data available at this section

NA No data available



Page 13/16



Horse/Jockey Name Parchemin Final Rank 10 Fastest Section Time (Section) 0:11.22 (1400m) Top Speed [km/h] (Section) 66.4 (Overall) Race State Finished



Aquis Park Gold Coast QLD Professional

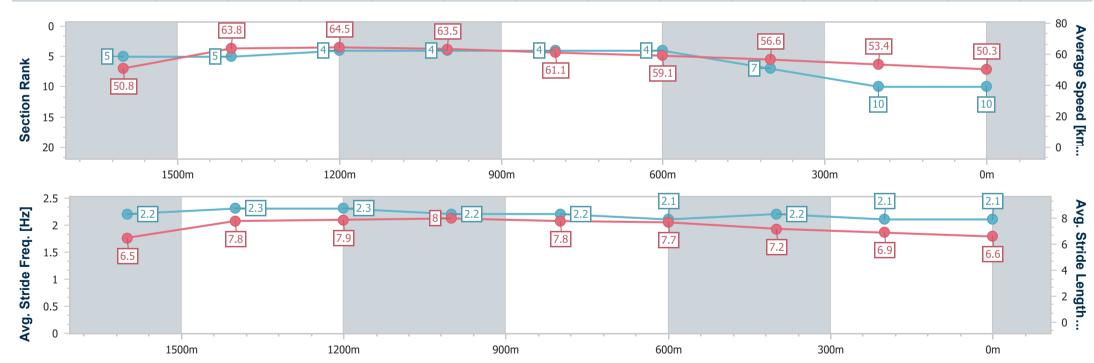
Race 5: STUART JAMES MEMORIAL BENCHMARK 58 Handicap - 1800m



15 February 2025 - 15:26

Track Rating: Soft 5, Weather: Overcast, Rail Position: +7m 800m-400m; +5m 400m-W/Post; +3m Remainder

Section	Overall	1600m	1400m	1200m	1000m	800m	600m	400m	200m		
Section Times	1:52.99 [10] (0:14.21)	1:38.78 [5] (0:11.49)	1:27.29 [5] (0:11.22)	1:16.07 [4] (0:11.32)	1:04.75 [4] (0:11.88)	0:52.87 [4] (0:12.24)	0:40.63 [4] (0:12.81)	0:27.82 [7] (0:13.53)	0:14.29 [10] (0:14.29)		
Average Speed [km/h]	50.8	63.8	64.5	63.5	61.1	59.1	56.6	53.4	50.3		
Top Speed [km/h]	66.4	65.8	65.5	65.1	61.8	60.0	58.1	54.5	51.3		
Avg. Dist. to Rail [m]	6.9	2.8	2.6	2.0	1.4	1.5	1.5	1.0	0.6		
Avg. Stride Freq. [Hz]	2.2	2.3	2.3	2.2	2.2	2.1	2.2	2.1	2.1		
Avg. Stride Length [m]	6.5	7.8	7.9	8.0	7.8	7.7	7.2	6.9	6.6		



Report Created: Sat 15 February 2025 17:32 GMT+10

[] Ranking at each section and finish

-:--- No data available at this section

NA No data available





Horse/Jockey Name Final Rank 11 Fastest Section Time (Section) Top Speed [km/h] (Section) Race State Kozani 11 66.3 (1200m) Finished



Aquis Park Gold Coast QLD Professional

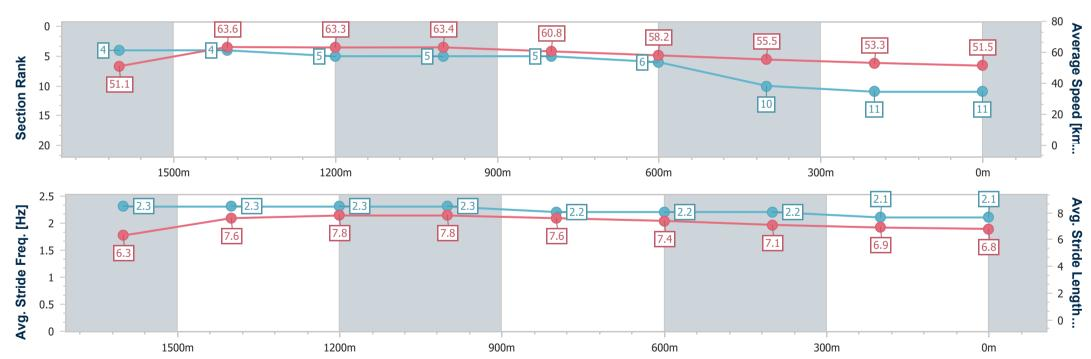
Race 5: STUART JAMES MEMORIAL BENCHMARK 58 Handicap - 1800m



15 February 2025 - 15:26

Track Rating: Soft 5, Weather: Overcast, Rail Position: +7m 800m-400m; +5m 400m-W/Post; +3m Remainder

Section	Overall	1600m	1400m	1200m	1000m	800m	600m	400m	200m		
Section Times	1:53.03 [11] (0:14.14)	1:38.89 [4] (0:11.41)	1:27.48 [4] (0:11.41)	1:16.07 [5] (0:11.32)	1:04.75 [5] (0:11.91)	0:52.84 [5] (0:12.37)	0:40.47 [6] (0:12.95)	0:27.52 [10] (0:13.54)	0:13.98 [11] (0:13.98)		
Average Speed [km/h]	51.1	63.6	63.3	63.4	60.8	58.2	55.5	53.3	51.5		
Top Speed [km/h]	66.3	65.8	64.2	64.5	61.3	59.1	57.0	55.1	52.8		
Avg. Dist. to Rail [m]	3.8	1.4	0.6	1.0	0.8	1.0	0.7	2.1	4.3		
Avg. Stride Freq. [Hz]	2.3	2.3	2.3	2.3	2.2	2.2	2.2	2.1	2.1		
Avg. Stride Length [m]	6.3	7.6	7.8	7.8	7.6	7.4	7.1	6.9	6.8		



Report Created: Sat 15 February 2025 17:32 GMT+10

[] Ranking at each section and finish

-:--- No data available at this section

NA No data available



Page 15/16



Horse/Jockey Name Coney Island Baby Final Rank 12 Fastest Section Time (Section) 0:11.37 (1200m) Top Speed [km/h] (Section) 69.0 (Overall) Race State Finished



Aquis Park Gold Coast QLD Professional

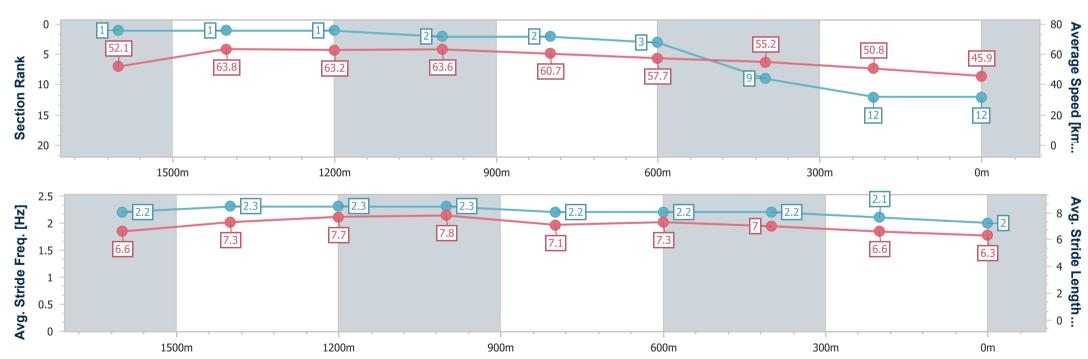
Race 5: STUART JAMES MEMORIAL BENCHMARK 58 Handicap - 1800m



15 February 2025 - 15:26

Track Rating: Soft 5, Weather: Overcast, Rail Position: +7m 800m-400m; +5m 400m-W/Post; +3m Remainder

Section	Overall	1600m	1400m	1200m	1000m	800m	600m	400m	200m		
Section Times	1:55.13 [12] (0:13.78)	1:41.35 [1] (0:11.38)	1:29.97 [1] (0:11.38)	1:18.59 [1] (0:11.37)	1:07.22 [2] (0:11.86)	0:55.36 [2] (0:12.44)	0:42.92 [3] (0:13.08)	0:29.84 [9] (0:14.17)	0:15.67 [12] (0:15.67)		
Average Speed [km/h]	52.1	63.8	63.2	63.6	60.7	57.7	55.2	50.8	45.9		
Top Speed [km/h]	69.0	67.7	64.7	64.3	62.1	58.6	56.5	52.2	48.5		
Avg. Dist. to Rail [m]	1.4	1.3	1.0	0.9	0.5	0.4	0.7	0.4	0.2		
Avg. Stride Freq. [Hz]	2.2	2.3	2.3	2.3	2.2	2.2	2.2	2.1	2.0		
Avg. Stride Length [m]	6.6	7.3	7.7	7.8	7.1	7.3	7.0	6.6	6.3		



Report Created: Sat 15 February 2025 17:32 GMT+10

[] Ranking at each section and finish

-:--- No data available at this section

NA No data available





Race 6: COMMERCIAL KITCHEN COMPANY QTIS Three-Year-Old Maiden Plate - 1400m



15 February 2025 - 16:06

Track Rating: Soft 5, Weather: Overcast, Rail Position: +7m 800m-400m; +5m 400m-W/Post; +3m Remainder

Section Field	on Time:	5				Overall 1:24.74 (0:14.10)	1200m 1:10.64 (0:10.94)	1000m 0:59.70 (0:11.54)	800m 0:48.16 (0:11.72)	600m 0:36.44 (0:11.96)	400m 0:24.48 (0:12.20)	Last 600m 0:36.44	
Rank	TAE	3 Horse/Jockey	Barrier	Top Speed [km/h]	Fastest Section								Distance Travelled [m]
1	3	DEEP FOCUS	5	67.0	0:10.99	1:24.74 [1]	1:10.10 [7]	0:59.11 [7]	0:47.59 [5]	0:35.98 [5]	0:24.23 [4]	0:35.98	
		Dylan Turner		1200m	1200m	(0:14.64)	(0:10.99)	(0:11.52)	(0:11.61)	(0:11.75)	(0:12.15)		
2	6	FRATIANNO	11	66.1	0:11.09	1:25.08 [2]	1:10.40 [9]	0:59.31 [8]	0:47.67 [9]	0:36.05 [8]	0:24.26 [8]	0:36.05	+4
		Ryan Curatolo		Overall	1200m	(0:14.68)	(0:11.09)	(0:11.64)	(0:11.62)	(0:11.79)	(0:11.88)		
3	2	BLACK ASSASSIN	7	64.6	0:11.20	1:25.15 [3]	1:10.28 [11]	0:59.08 [11]	0:47.47 [11]	0:35.98 [11]	0:24.29 [9]	0:35.98	+8
		Micheal Hellyer		1200m	1200m	(0:14.87)	(0:11.20)	(0:11.61)	(0:11.49)	(0:11.69)	(0:11.82)		
4	8	HEAVENLY LOVE	1	66.8	0:10.97	1:25.19 [4]	1:10.78 [3]	0:59.81 [3]	0:48.42 [3]	0:36.71 [3]	0:24.80 [3]	0:36.71	+1
		Tiffani Brooker		1200m	1200m	(0:14.41)	(0:10.97)	(0:11.39)	(0:11.71)	(0:11.91)	(0:12.21)		
5	17	CALL OUT	2	66.9	0:11.00	1:25.21 [5]	1:10.79 [4]	0:59.79 [4]	0:48.21 [4]	0:36.56 [4]	0:24.69 [5]	0:36.56	+2
		Jace McMurray		1200m	1200m	(0:14.42)	(0:11.00)	(0:11.58)	(0:11.65)	(0:11.87)	(0:11.94)		
6	7	HE'SGOTTHESAY	8	66.6	0:11.04	1:25.42 [6]	1:10.86 [5]	0:59.82 [6]	0:48.23 [6]	0:36.61 [6]	0:24.64 [6]	0:36.61	+6
		Luke Dempsey		1200m	1200m	(0:14.56)	(0:11.04)	(0:11.59)	(0:11.62)	(0:11.97)	(0:12.02)		
7	12	AVIOR	6	65.7	0:11.17	1:25.63 [7]	1:10.95 [8]	0:59.78 [9]	0:48.23 [8]	0:36.60 [8]	0:24.68 [10]	0:36.60	+2
		Brandon Lerena		1200m	1200m	(0:14.68)	(0:11.17)	(0:11.55)	(0:11.63)	(0:11.92)	(0:12.03)		
8	16	TICKLE MY TOSEN	4	65.7	0:11.16	1:25.85 [8]	1:11.02 [10]	0:59.86 [10]	0:48.41 [10]	0:36.75 [10]	0:24.86 [11]	0:36.75	-1
		Luke Rolls		1200m	1200m	(0:14.83)	(0:11.16)	(0:11.45)	(0:11.66)	(0:11.89)	(0:12.04)		
9	15	SPUNK POWER	3	66.8	0:10.98	1:25.93 [9]	1:11.34 [6]	1:00.36 [5]	0:48.71 [7]	0:37.04 [7]	0:25.12 [7]	0:37.04	+7
		Nozi Tomizawa		1200m	1200m	(0:14.59)	(0:10.98)	(0:11.65)	(0:11.67)	(0:11.92)	(0:12.25)		
10	11	SOUTHOFTHEBORDER	12	64.7	0:11.36	1:26.04 [10]	1:11.05 [12]	0:59.69 [12]	0:48.20 [12]	0:36.63 [12]	0:24.77 [12]	0:36.63	-3
		Amy Graham		1200m	1200m	(0:14.99)	(0:11.36)	(0:11.49)	(0:11.57)	(0:11.86)	(0:11.94)		

Scratched: Miss Highfalutin (#14), Perfect Dawn (#19), Big Tech (#1), Explosive Power (#4), Henley Room (#9), Sand 'N' Power (#10), Butwedid (#21), Humid (#22), Tszyuya (#23), Some Style (#18), Kuheylan (

Report Created: Sat 15 February 2025 17:33 GMT+ (Note: Timing is based on position data)

[] Ranking at each section and finish .:-..- No data available at this section

NA No data available

SCN Saddle cloth number
DNF Did not finish

DNT Did not track



Page 1/16



Race 6: COMMERCIAL KITCHEN COMPANY QTIS Three-Year-Old Maiden Plate - 1400m



15 February 2025 - 16:06

Track Rating: Soft 5, Weather: Overcast, Rail Position: +7m 800m-400m; +5m 400m-W/Post; +3m Remainder

Section Field		5				Overall 1:24.74 (0:14.10)	1200m 1:10.64 (0:10.94)	1000m 0:59.70 (0:11.54)	800m 0:48.16 (0:11.72)	600m 0:36.44 (0:11.96)	400m 0:24.48 (0:12.20)	Last 600m 0:36.44	
Rank	TAE	B Horse/Jockey	Barrier	Top Speed [km/h]	Fastest Section								Distance Travelled [m]
11	5	FAIRFAX DIAMOND	10	68.6	0:10.73	1:26.19 [11]	1:11.82 [2]	1:01.09 [2]	0:49.52 [2]	0:37.80 [2]	0:25.91 [2]	0:37.80	+3
		Sean Cormack		1200m	1200m	(0:14.37)	(0:10.73)	(0:11.57)	(0:11.72)	(0:11.89)	(0:12.45)		
12	20	MAKEMINEMILO	9	66.6	0:10.94	1:26.52 [12]	1:12.42 [1]	1:01.48 [1]	0:49.94 [1]	0:38.22 [1]	0:26.26 [1]	0:38.22	-1
		Elione Chaves		1200m	1200m	(0:14.10)	(0:10.94)	(0:11.54)	(0:11.72)	(0:11.96)	(0:12.64)		

Scratched: Miss Highfalutin (#14), Perfect Dawn (#19), Big Tech (#1), Explosive Power (#4), Henley Room (#9), Sand 'N' Power (#10), Butwedid (#21), Humid (#22), Tszyuya (#23), Some Style (#18), Kuheylan (

Report Created: Sat 15 February 2025 17:33 GMT+ (Note: Timing is based on position data)

[] Ranking at each section and finish:---- No data available at this sectionNo data available





Race 6: COMMERCIAL KITCHEN COMPANY QTIS Three-Year-Old Maiden Plate - 1400m



15 February 2025 - 16:06

Track Rating: Soft 5, Weather: Overcast, Rail Position: +7m 800m-400m; +5m 400m-W/Post; +3m Remainder

Section 200m Last 600m **Field Times** 0:12.28 0:36.44 (0:12.28)Rank TAB Horse/Jockey **Barrier Top Speed Fastest** Margin Distance Section Travelled [m] [km/h] 3 DEEP FOCUS 5 0:10.99 0:12.08 [3] 1:24.74 0:35.98 67.0 (0:12.08)Dylan Turner 1200m 1200m 66.1 0:11.09 0:12.38 [5] 2L 0:36.05 +4 2 6 FRATIANNO 11 Rvan Curatolo Overall 1200m (0:12.38)64.6 0:11.20 0:12.47 [4] 2.3L 0:35.98 +8 2 BLACK ASSASSIN 7 Micheal Hellyer 1200m 1200m (0:12.47)66.8 0:10.97 0:12.59 [2] 2.5L 0:36.71 8 HEAVENLY LOVE +1 Tiffani Brooker 1200m (0:12.59)1200m 0:12.75 [1] 2.6L 0:36.56 17 CALL OUT 2 66.9 0:11.00 +2 Jace McMurray 1200m 1200m (0:12.75)0:11.04 0:12.62 [7] 3.6L 0:36.61 7 HE'SGOTTHESAY 66.6 +6 6 8 Luke Dempsey 1200m 1200m (0:12.62)4.9L 12 AVIOR 6 65.7 0:11.17 0:12.65 [9] 0:36.60 +2 Brandon Lerena 1200m 1200m (0:12.65)65.7 0:11.16 0:12.82 [10] 6.2L 0:36.75 -1 16 TICKLE MY TOSEN Luke Rolls 1200m 1200m (0:12.82)66.8 0:10.98 0:12.87 [11] 6.7L 0:37.04 +7 15 SPUNK POWER Nozi Tomizawa 1200m 1200m (0:12.87)64.7 0:11.36 0:12.83 [12] 7.2L 0:36.63 -3 11 SOUTHOFTHEBORDER 12 10 Amy Graham 1200m 1200m (0:12.83)

Scratched: Miss Highfalutin (#14), Perfect Dawn (#19), Big Tech (#1), Explosive Power (#4), Henley Room (#9), Sand 'N' Power (#10), Butwedid (#21), Humid (#22), Tszyuya (#23), Some Style (#18), Kuheylan (

Report Created: Sat 15 February 2025 17:33 GMT+ (Note: Timing is based on position data)

[] Ranking at each section and finish .:-..- No data available at this section

NA No data available





Race 6: COMMERCIAL KITCHEN COMPANY QTIS Three-Year-Old Maiden Plate - 1400m



15 February 2025 - 16:06

Track Rating: Soft 5, Weather: Overcast, Rail Position: +7m 800m-400m; +5m 400m-W/Post; +3m Remainder

Section Field	on Times	3				200m 0:12.28 (0:12.28)			ast 600m 0:36.44	
Rank	TAB	B Horse/Jockey	Barrier	Top Speed [km/h]	Fastest Section		Margin			Distance Travelled [m]
11	5	FAIRFAX DIAMOND	10	68.6	0:10.73	0:13.46 [6]	8L		0:37.80	+3
		Sean Cormack		1200m	1200m	(0:13.46)				
12	20	MAKEMINEMILO	9	66.6	0:10.94	0:13.62 [8]	9.8L		0:38.22	-1
		Elione Chaves		1200m	1200m	(0:13.62)				

Scratched: Miss Highfalutin (#14), Perfect Dawn (#19), Big Tech (#1), Explosive Power (#4), Henley Room (#9), Sand 'N' Power (#10), Butwedid (#21), Humid (#22), Tszyuya (#23), Some Style (#18), Kuheylan (

Report Created: Sat 15 February 2025 17:33 GMT+ (Note: Timing is based on position data)

[] Ranking at each section and finish:---- No data available at this sectionNo data available





Horse/Jockey Name	Deep Focus
Final Rank	1
Fastest Section Time (Section)	0:10.99 (1200m)
Top Speed [km/h] (Section)	67.0 (1200m)
Race State	Finished



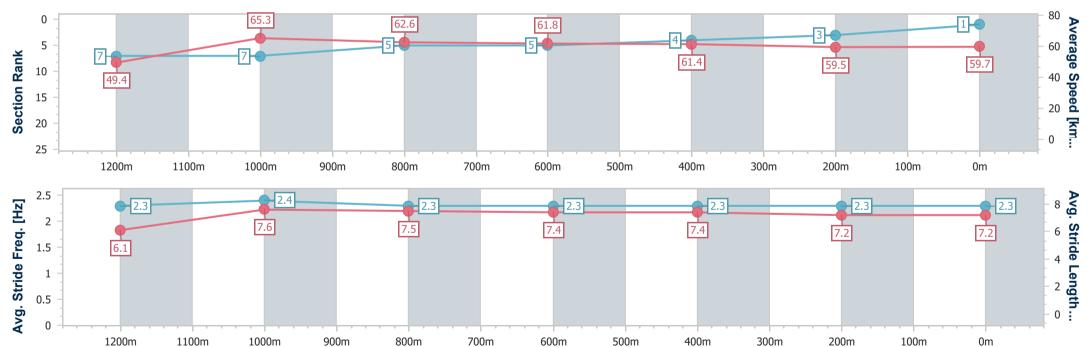
Race 6: COMMERCIAL KITCHEN COMPANY QTIS Three-Year- AQUIS PARK Old Maiden Plate - 1400m



15 February 2025 - 16:06

Track Rating: Soft 5, Weather: Overcast, Rail Position: +7m 800m-400m; +5m 400m-W/Post; +3m Remainder

Section	Overall	1200m	1000m	800m	600m	400m	200m
Section Times	1:24.74 [1] (0:14.64)	1:10.10 [7] (0:10.99)	0:59.11 [7] (0:11.52)	0:47.59 [5] (0:11.61)	0:35.98 [5] (0:11.75)	0:24.23 [4] (0:12.15)	0:12.08 [3] (0:12.08)
Average Speed [km/h]	49.4	65.3	62.6	61.8	61.4	59.5	59.7
Top Speed [km/h]	65.9	67.0	64.0	64.2	63.3	60.6	60.8
Avg. Dist. to Rail [m]	6.0	0.3	0.6	0.5	1.1	4.0	8.2
Avg. Stride Freq. [Hz]	2.3	2.4	2.3	2.3	2.3	2.3	2.3
Avg. Stride Length [m]	6.1	7.6	7.5	7.4	7.4	7.2	7.2



Report Created: Sat 15 February 2025 17:33 GMT+10

[] Ranking at each section and finish

No data available at this section -0----

NA No data available



0m

Page 5/16



Horse/Jockey Name	Fratianno
Final Rank	2
Fastest Section Time (Section)	0:11.09 (1200m)
Top Speed [km/h] (Section)	66.1 (Overall)
Race State	Finished



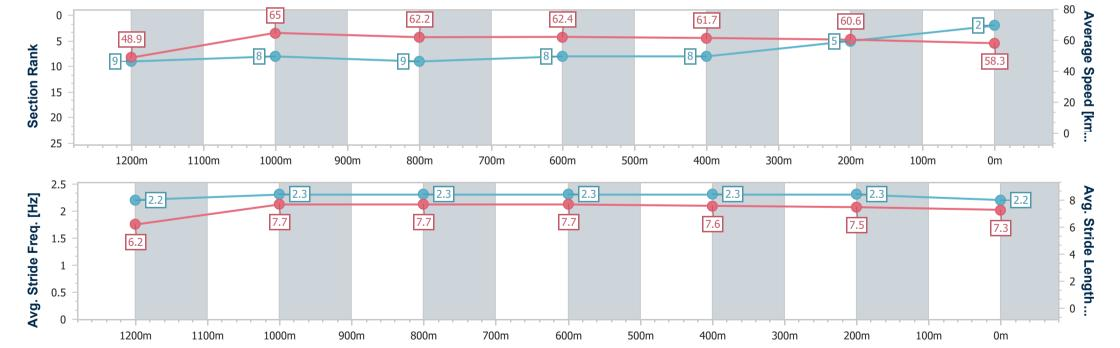
Race 6: COMMERCIAL KITCHEN COMPANY QTIS Three-Year- AQUIS PARK Old Maiden Plate - 1400m



15 February 2025 - 16:06

Track Rating: Soft 5, Weather: Overcast, Rail Position: +7m 800m-400m; +5m 400m-W/Post; +3m Remainder

Section	Overall	1200m	1000m	800m	600m	400m	200m
Section Times	1:25.08 [2] (0:14.68)	1:10.40 [9] (0:11.09)	0:59.31 [8] (0:11.64)	0:47.67 [9] (0:11.62)	0:36.05 [8] (0:11.79)	0:24.26 [8] (0:11.88)	0:12.38 [5] (0:12.38)
Average Speed [km/h]	48.9	65.0	62.2	62.4	61.7	60.6	58.3
Top Speed [km/h]	66.1	65.9	63.2	63.4	62.3	61.9	59.3
Avg. Dist. to Rail [m]	11.4	2.4	1.2	0.9	1.7	4.8	7.8
Avg. Stride Freq. [Hz]	2.2	2.3	2.3	2.3	2.3	2.3	2.2
Avg. Stride Length [m]	6.2	7.7	7.7	7.7	7.6	7.5	7.3



Report Created: Sat 15 February 2025 17:33 GMT+10

[] Ranking at each section and finish

No data available at this section -0----

NA No data available



Page 6/16



Horse/Jockey Name	Black Assassin
Final Rank	3
Fastest Section Time (Section)	0:11.20 (1200m)
Top Speed [km/h] (Section)	64.6 (1200m)
Race State	Finished



Race 6: COMMERCIAL KITCHEN COMPANY QTIS Three-Year- AQUIS PARK Old Maiden Plate - 1400m



15 February 2025 - 16:06

Track Rating: Soft 5, Weather: Overcast, Rail Position: +7m 800m-400m; +5m 400m-W/Post; +3m Remainder

Section Section Times	Overall 1:25.15 [3] (0:14.87)	1200m 1:10.28 [11] (0:11.20)	1000m 0:59.08 [11] (0:11.61)	800m 0:47.47 [11] (0:11.49)	600m 0:35.98 [11] (0:11.69)	400m 0:24.29 [9] (0:11.82)	200m 0:12.47 [4] (0:12.47)						
Average Speed [km/h]	48.5	64.3	62.8	62.7	62.8	61.6	57.6						
Top Speed [km/h]	63.8	64.6	64.3	64.4	63.9	62.6	59.4						
Avg. Dist. to Rail [m]	8.6	2.3	1.8	1.3	3.5	8.0	10.1						
Avg. Stride Freq. [Hz]	2.1	2.2	2.3	2.3	2.3	2.4	2.3						
Avg. Stride Length [m]	6.3	8.0	7.7	7.7	7.6	7.3	6.9						
0 - 5 - 48.5 10 15 - 111 200m	1100m	1000m	900m	62.8 11 800m	700m	62.7 11 600m	500m	62.8 9	300m	61.6 4	100m	57.6 Om	Average Speed [km
2.5 2.1		2.2		7.7		7.7		7.6		7.3		6.9	8 6 4 2 0 0

600m

500m

400m

300m

200m

Report Created: Sat 15 February 2025 17:33 GMT+10

1100m

1000m

900m

800m

700m

[] Ranking at each section and finish

No data available at this section -:----

1200m

NA No data available



0m

100m



Horse/Jockey Name	Heavenly Love
Final Rank	4
Fastest Section Time (Section)	0:10.97 (1200m)
Top Speed [km/h] (Section)	66.8 (1200m)
Race State	Finished



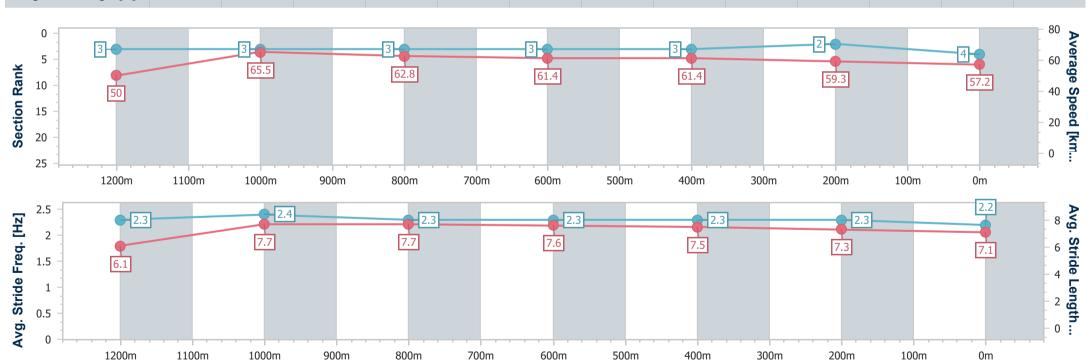
Race 6: COMMERCIAL KITCHEN COMPANY QTIS Three-Year- AQUIS PARK Old Maiden Plate - 1400m



15 February 2025 - 16:06

Track Rating: Soft 5, Weather: Overcast, Rail Position: +7m 800m-400m; +5m 400m-W/Post; +3m Remainder

Section	Overall	1200m	1000m	800m	600m	400m	200m
Section Times	1:25.19 [4] (0:14.41)	1:10.78 [3] (0:10.97)	0:59.81 [3] (0:11.39)	0:48.42 [3] (0:11.71)	0:36.71 [3] (0:11.91)	0:24.80 [3] (0:12.21)	0:12.59 [2] (0:12.59)
Average Speed [km/h]	50.0	65.5	62.8	61.4	61.4	59.3	57.2
Top Speed [km/h]	64.9	66.8	64.7	62.7	62.8	60.7	58.1
Avg. Dist. to Rail [m]	3.4	1.0	1.2	0.6	2.7	4.9	5.9
Avg. Stride Freq. [Hz]	2.3	2.4	2.3	2.3	2.3	2.3	2.2
Avg. Stride Length [m]	6.1	7.7	7.7	7.6	7.5	7.3	7.1



Report Created: Sat 15 February 2025 17:33 GMT+10

[] Ranking at each section and finish

No data available at this section -0----

NA No data available



Page 8/16



Horse/Jockey Name	Call Out
Final Rank	5
Fastest Section Time (Section)	0:11.00 (1200m)
Top Speed [km/h] (Section)	66.9 (1200m)
Race State	Finished



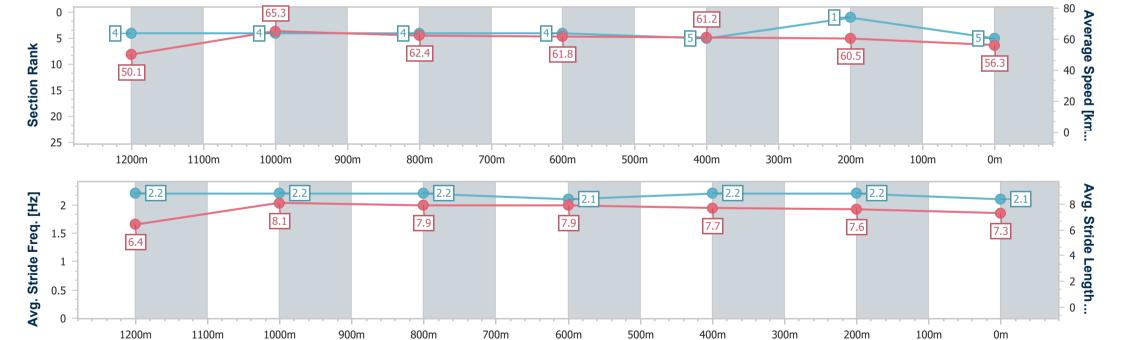
Race 6: COMMERCIAL KITCHEN COMPANY QTIS Three-Year- AQUIS PARK Old Maiden Plate - 1400m



15 February 2025 - 16:06

Track Rating: Soft 5, Weather: Overcast, Rail Position: +7m 800m-400m; +5m 400m-W/Post; +3m Remainder

Section	Overall	1200m	1000m	800m	600m	400m	200m
Section Times	1:25.21 [5] (0:14.42)	1:10.79 [4] (0:11.00)	0:59.79 [4] (0:11.58)	0:48.21 [4] (0:11.65)	0:36.56 [4] (0:11.87)	0:24.69 [5] (0:11.94)	0:12.75 [1] (0:12.75)
Average Speed [km/h]	50.1	65.3	62.4	61.8	61.2	60.5	56.3
Top Speed [km/h]	65.4	66.9	64.4	63.1	62.8	61.7	58.1
Avg. Dist. to Rail [m]	5.9	2.2	0.7	0.4	2.0	4.6	6.7
Avg. Stride Freq. [Hz]	2.2	2.2	2.2	2.1	2.2	2.2	2.1
Avg. Stride Length [m]	6.4	8.1	7.9	7.9	7.7	7.6	7.3



Report Created: Sat 15 February 2025 17:33 GMT+10

[] Ranking at each section and finish

No data available at this section -0----

NA No data available



Page 9/16



Horse/Jockey Name	He'sgotthesay
Final Rank	6
Fastest Section Time (Section)	0:11.04 (1200m)
Top Speed [km/h] (Section)	66.6 (1200m)
Race State	Finished



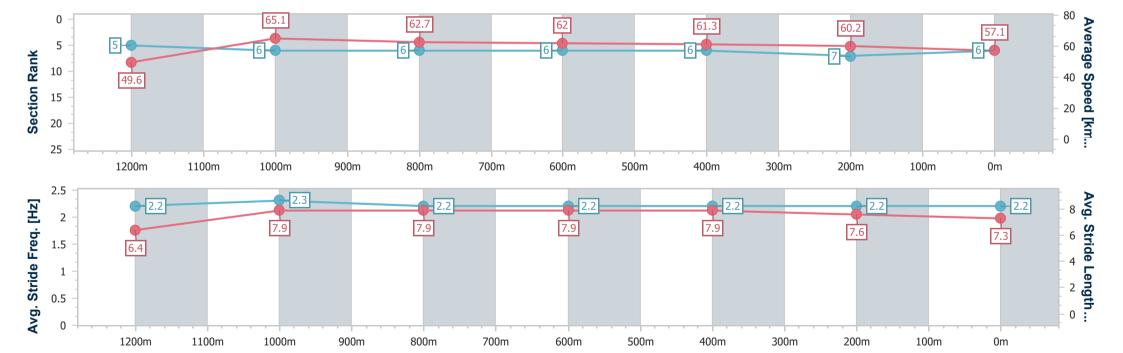
Race 6: COMMERCIAL KITCHEN COMPANY QTIS Three-Year- AQUIS PARK Old Maiden Plate - 1400m



15 February 2025 - 16:06

Track Rating: Soft 5, Weather: Overcast, Rail Position: +7m 800m-400m; +5m 400m-W/Post; +3m Remainder

Section	Overall	1200m	1000m	800m	600m	400m	200m
Section Times	1:25.42 [6] (0:14.56)	1:10.86 [5] (0:11.04)	0:59.82 [6] (0:11.59)	0:48.23 [6] (0:11.62)	0:36.61 [6] (0:11.97)	0:24.64 [6] (0:12.02)	0:12.62 [7] (0:12.62)
Average Speed [km/h]	49.6	65.1	62.7	62.0	61.3	60.2	57.1
Top Speed [km/h]	65.6	66.6	64.4	63.5	62.2	61.1	58.9
Avg. Dist. to Rail [m]	10.2	2.5	1.5	1.2	2.8	7.1	10.1
Avg. Stride Freq. [Hz]	2.2	2.3	2.2	2.2	2.2	2.2	2.2
Avg. Stride Length [m]	6.4	7.9	7.9	7.9	7.9	7.6	7.3



Report Created: Sat 15 February 2025 17:33 GMT+10

[] Ranking at each section and finish

No data available at this section -0----

NA No data available



Page 10/16



Horse/Jockey Name Avior 7 **Final Rank Fastest Section Time (Section)** 0:11.17 (1200m) Top Speed [km/h] (Section) 65.7 (1200m) Race State Finished



Aguis Park Gold Coast QLD Professional

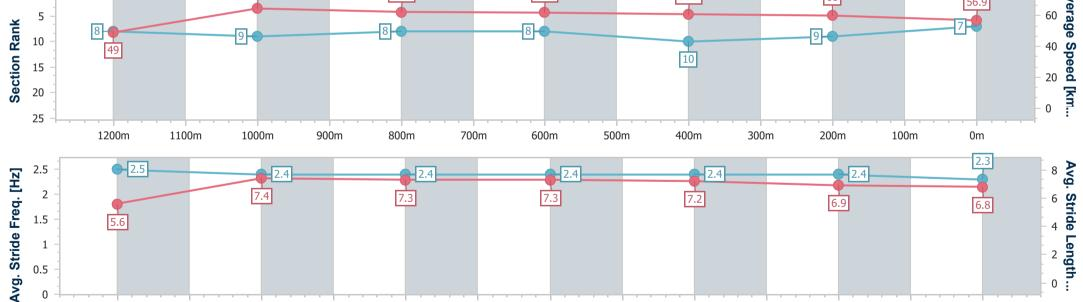
Race 6: COMMERCIAL KITCHEN COMPANY QTIS Three-Year- AQUIS PARK Old Maiden Plate - 1400m



15 February 2025 - 16:06

Track Rating: Soft 5, Weather: Overcast, Rail Position: +7m 800m-400m: +5m 400m-W/Post: +3m Remainder

									400m; +5m 40	Jum-w/Post; +3r	n Kemainder		
Section	Overall	1200m	1000m	800m	600m	400m	200m						
Section Times	1:25.63 [7] (0:14.68)	1:10.95 [8] (0:11.17)	0:59.78 [9] (0:11.55)	0:48.23 [8] (0:11.63)	0:36.60 [8] (0:11.92)	0:24.68 [10] (0:12.03)	0:12.65 [9] (0:12.65)						
Average Speed [km/h]	49.0	64.6	62.4	61.9	60.9	60.0	56.9						
Top Speed [km/h]	64.9	65.7	64.8	63.8	62.4	61.1	58.1						
Avg. Dist. to Rail [m]	7.8	0.9	8.0	0.7	1.5	3.3	3.3						
Avg. Stride Freq. [Hz]	2.5	2.4	2.4	2.4	2.4	2.4	2.3						
Avg. Stride Length [m]	5.6	7.4	7.3	7.3	7.2	6.9	6.8						
0 -		64.6		62.4		61.0		[50.0]					80
5 -				62.4		61.9		60.9		60		7	eo 60 ag



600m

500m

400m

300m

200m

Report Created: Sat 15 February 2025 17:33 GMT+10

1100m

1000m

900m

800m

700m

[] Ranking at each section and finish

No data available at this section -0----

1200m

NA No data available



0m

100m



Horse/Jockey Name	Tickle My Tosen
Final Rank	8
Fastest Section Time (Section)	0:11.16 (1200m)
Top Speed [km/h] (Section)	65.7 (1200m)
Race State	Finished



Race 6: COMMERCIAL KITCHEN COMPANY QTIS Three-Year- AQUIS PARK Old Maiden Plate - 1400m



15 February 2025 - 16:06

Track Rating: Soft 5, Weather: Overcast, Rail Position: +7m 800m-400m; +5m 400m-W/Post; +3m Remainder

									,	,			
Section	Overall	1200m	1000m	800m	600m	400m	200m						
Section Times	1:25.85 [8] (0:14.83)	1:11.02 [10] (0:11.16)	0:59.86 [10] (0:11.45)	0:48.41 [10] (0:11.66)	0:36.75 [10] (0:11.89)	0:24.86 [11] (0:12.04)	0:12.82 [10] (0:12.82)						
verage Speed [km/h]	48.7	64.5	62.6	61.7	60.6	59.9	56.1						
Top Speed [km/h]	63.5	65.7	63.8	63.4	61.7	61.6	57.8						
Avg. Dist. to Rail [m]	6.7	0.4	0.9	0.6	0.9	0.8	1.0						
Avg. Stride Freq. [Hz]	2.2	2.3	2.2	2.2	2.3	2.3	2.2						
vg. Stride Length [m]	6.2	7.9	7.8	7.7	7.4	7.3	6.9						
0 5 10 15 20 25	1100m	1000m	900m	62.6 10 800m	700m	61.7 10	500m	60.6 11 400m	300m	59.9 10 200m	100m	56.1 8	- 60 - 40 - 20 - 0
2.5 2 2 1.5 6.2 1 0.5 0		7.9		7.8		7.7		7.4		2.3		6.9	- 8 - 6 - 4 - 2 - 0

600m

500m

400m

300m

200m

Report Created: Sat 15 February 2025 17:33 GMT+10

1100m

1000m

900m

800m

700m

[] Ranking at each section and finish

No data available at this section -:----

1200m

NA No data available



0m

100m



Horse/Jockey Name	Spunk Power
Final Rank	9
Fastest Section Time (Section)	0:10.98 (1200m)
Top Speed [km/h] (Section)	66.8 (1200m)
Race State	Finished



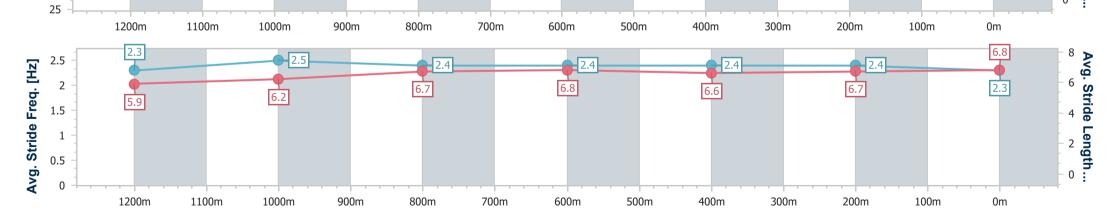
Race 6: COMMERCIAL KITCHEN COMPANY QTIS Three-Year- AQUIS PARK Old Maiden Plate - 1400m



15 February 2025 - 16:06

Track Rating: Soft 5, Weather: Overcast, Rail Position: +7m 800m-

								2	100m; +5m 400)m-W/Post; +3n	n Remainder		
Section	Overall	1200m	1000m	800m	600m	400m	200m						
Section Times	1:25.93 [9] (0:14.59)	1:11.34 [6] (0:10.98)	1:00.36 [5] (0:11.65)	0:48.71 [7] (0:11.67)	0:37.04 [7] (0:11.92)	0:25.12 [7] (0:12.25)	0:12.87 [11] (0:12.87)						
Average Speed [km/h]	49.4	65.7	62.4	62.2	61.4	59.3	55.8						
Top Speed [km/h]	65.2	66.8	64.1	63.7	62.5	60.7	57.6						
Avg. Dist. to Rail [m]	6.2	1.7	1.5	1.8	3.3	7.1	10.0						
Avg. Stride Freq. [Hz]	2.3	2.5	2.4	2.4	2.4	2.4	2.3						
Avg. Stride Length [m]	5.9	6.2	6.7	6.8	6.6	6.7	6.8						
0 - 5 - 6 - 10 - 15 - 20 - 20 - 20 - 20 - 20 - 20 - 20 - 2		5		7		7		7		59.3		55.8	80 - 60 - 40 - 20



Report Created: Sat 15 February 2025 17:33 GMT+10

Ranking at each section and finish []

No data available at this section -0----

No data available NA





Horse/Jockey Name	Southoftheborder
Final Rank	10
Fastest Section Time (Section)	0:11.36 (1200m)
Top Speed [km/h] (Section)	64.7 (1200m)
Race State	Finished



Race 6: COMMERCIAL KITCHEN COMPANY QTIS Three-Year- AQUIS PARK Old Maiden Plate - 1400m



15 February 2025 - 16:06

300m

200m

Track Rating: Soft 5, Weather: Overcast, Rail Position: +7m 800m-400m; +5m 400m-W/Post; +3m Remainder

									,	//// OSt, ·O//			
Section	Overall	1200m	1000m	800m	600m	400m	200m						
Section Times	1:26.04 [10] (0:14.99)	1:11.05 [12] (0:11.36)	0:59.69 [12] (0:11.49)	0:48.20 [12] (0:11.57)	0:36.63 [12] (0:11.86)	0:24.77 [12] (0:11.94)	0:12.83 [12] (0:12.83)						
verage Speed [km/h]	48.2	63.4	62.7	62.1	59.9	60.3	56.2						
Top Speed [km/h]	62.5	64.7	63.7	63.7	61.2	60.8	58.0						
Avg. Dist. to Rail [m]	11.7	2.3	0.7	1.1	2.0	1.1	1.4						
Avg. Stride Freq. [Hz]	2.1	2.2	2.2	2.2	2.2	2.2	2.1						
vg. Stride Length [m]	6.5	8.1	8.0	7.9	7.7	7.6	7.4						
5 - 48.2 10 - 15 - 12 20 - 25 - 1200m	1100m	12 1000m	900m	12 800m	700m	12 600m	500m	59.9 12 400m	300m	12 200m	100m	56.2 10	- 60 - 40 - 20 - 0
2 - 2.1 1.5 - 6.5 1 - 0.5 - 0		8.1		8 2.2		7.9		7.7		7.6		7.4	- 8 - 6 - 4 - 2

600m

500m

400m

Report Created: Sat 15 February 2025 17:33 GMT+10

1100m

1000m

900m

800m

700m

[] Ranking at each section and finish

No data available at this section

1200m

NA No data available



0m

Page 14/16

100m



Horse/Jockey Name	Fairfax Diamond
Final Rank	11
Fastest Section Time (Section)	0:10.73 (1200m)
Top Speed [km/h] (Section)	68.6 (1200m)
Race State	Finished



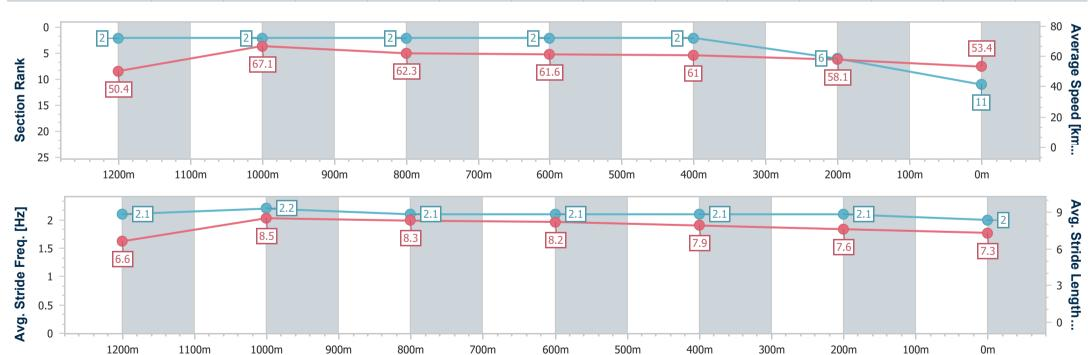
Race 6: COMMERCIAL KITCHEN COMPANY QTIS Three-Year- AQUIS PARK Old Maiden Plate - 1400m



15 February 2025 - 16:06

Track Rating: Soft 5, Weather: Overcast, Rail Position: +7m 800m-400m; +5m 400m-W/Post; +3m Remainder

Section	Overall	1200m	1000m	800m	600m	400m	200m
Section Times	1:26.19 [11] (0:14.37)	1:11.82 [2] (0:10.73)	1:01.09 [2] (0:11.57)	0:49.52 [2] (0:11.72)	0:37.80 [2] (0:11.89)	0:25.91 [2] (0:12.45)	0:13.46 [6] (0:13.46)
Average Speed [km/h]	50.4	67.1	62.3	61.6	61.0	58.1	53.4
Top Speed [km/h]	67.9	68.6	63.7	62.7	61.8	59.6	56.3
Avg. Dist. to Rail [m]	11.2	2.6	0.7	1.0	1.6	2.5	3.7
Avg. Stride Freq. [Hz]	2.1	2.2	2.1	2.1	2.1	2.1	2.0
Avg. Stride Length [m]	6.6	8.5	8.3	8.2	7.9	7.6	7.3



Report Created: Sat 15 February 2025 17:33 GMT+10

[] Ranking at each section and finish

No data available at this section -0----

NA No data available



Page 15/16



Horse/Jockey Name Makeminemilo 12 **Final Rank** 0:10.94 (1200m) **Fastest Section Time (Section)** Top Speed [km/h] (Section) 66.6 (1200m) Race State Finished



Aguis Park Gold Coast QLD Professional

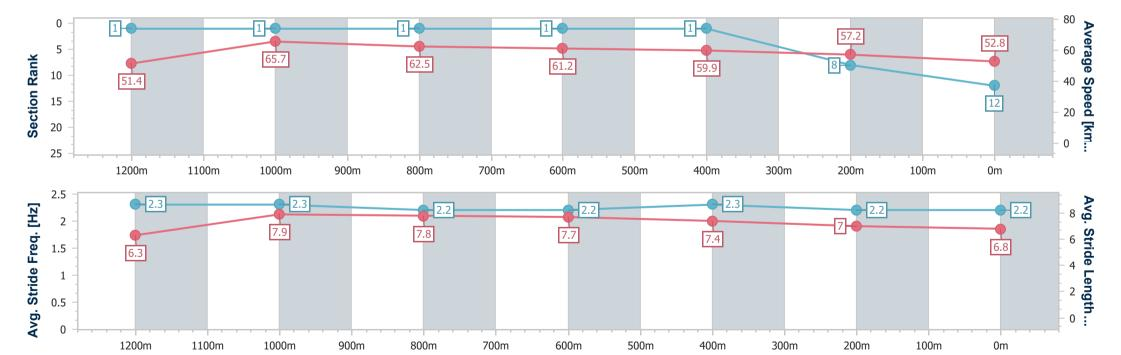
Race 6: COMMERCIAL KITCHEN COMPANY QTIS Three-Year- AQUIS PARK Old Maiden Plate - 1400m



15 February 2025 - 16:06

Track Rating: Soft 5, Weather: Overcast, Rail Position: +7m 800m-400m; +5m 400m-W/Post; +3m Remainder

Section	Overall	1200m	1000m	800m	600m	400m	200m
Section Times	1:26.52 [12] (0:14.10)	1:12.42 [1] (0:10.94)	1:01.48 [1] (0:11.54)	0:49.94 [1] (0:11.72)	0:38.22 [1] (0:11.96)	0:26.26 [1] (0:12.64)	0:13.62 [8] (0:13.62)
Average Speed [km/h]	51.4	65.7	62.5	61.2	59.9	57.2	52.8
Top Speed [km/h]	66.2	66.6	63.8	62.1	61.0	58.7	55.4
Avg. Dist. to Rail [m]	10.4	0.5	0.5	0.6	0.7	0.6	0.9
Avg. Stride Freq. [Hz]	2.3	2.3	2.2	2.2	2.3	2.2	2.2
Avg. Stride Length [m]	6.3	7.9	7.8	7.7	7.4	7.0	6.8



Report Created: Sat 15 February 2025 17:33 GMT+10

[] Ranking at each section and finish

No data available at this section -:----

NA No data available



Page 16/16



Race 7: TAB WE'RE ON Class 2 Plate - 1400m



15 February 2025 - 16:45

Track Rating: Soft 5, Weather: Overcast, Rail Position: +7m 800m-400m; +5m 400m-W/Post; +3m Remainder

Section Field						Overall 1:24.44 (0:14.29)	1200m 1:10.15 (0:11.27)	1000m 0:58.88 (0:11.73)	800m 0:47.15 (0:11.67)	600m 0:35.48 (0:11.39)	400m 0:24.09 (0:11.85)	Last 600m 0:35.48	
Rank	TAB	Horse/Jockey	Barrier	Top Speed [km/h]	Fastest Section								Distance Travelled [m]
1	17	HULKAMANIA	12	65.8	0:11.06	1:24.44 [1]	1:09.87 [4]	0:58.81 [2]	0:47.10 [2]	0:35.41 [2]	0:23.84 [2]	0:35.41	
		Noel Callow		1200m	1200m	(0:14.57)	(0:11.06)	(0:11.71)	(0:11.69)	(0:11.57)	(0:11.65)		
2	19	SUPERZOOM	6	65.8	0:11.11	1:24.65 [2]	1:09.95 [7]	0:58.84 [4]	0:47.16 [4]	0:35.44 [5]	0:24.00 [3]	0:35.44	+3
		Courtney Bellamy		1200m	1200m	(0:14.70)	(0:11.11)	(0:11.68)	(0:11.72)	(0:11.44)	(0:11.70)		
3	5	TAREX	11	65.5	0:11.26	1:24.74 [3]	1:10.02 [8]	0:58.76 [6]	0:46.98 [7]	0:35.26 [7]	0:23.86 [6]	0:35.26	+4
		Rob Thorburn		1200m	1200m	(0:14.72)	(0:11.26)	(0:11.78)	(0:11.72)	(0:11.40)	(0:11.65)		
4	6	ALL ABOUT ARTIE	1	64.6	0:11.27	1:24.76 [4]	1:10.47 [1]	0:59.20 [1]	0:47.47 [1]	0:35.80 [1]	0:24.41 [1]	0:35.80	-7
		Adin Thompson		1200m	1200m	(0:14.29)	(0:11.27)	(0:11.73)	(0:11.67)	(0:11.39)	(0:11.85)		
5	11	ISLE ORNSAY	4	64.3	0:11.33	1:24.91 [5]	1:10.42 [3]	0:59.09 [5]	0:47.45 [3]	0:35.71 [4]	0:24.18 [5]	0:35.71	-2
		Luke Dempsey		600m	1200m	(0:14.49)	(0:11.33)	(0:11.64)	(0:11.74)	(0:11.53)	(0:11.69)		
6	20	MY MATE COBBER	5	64.1	0:11.38	1:24.95 [6]	1:10.31 [6]	0:58.93 [7]	0:47.17 [8]	0:35.43 [8]	0:23.93 [10]	0:35.43	-1
		Ryan Wiggins		600m	1200m	(0:14.64)	(0:11.38)	(0:11.76)	(0:11.74)	(0:11.50)	(0:11.61)		
7	16	FIREBOLT	8	64.6	0:11.41	1:25.02 [7]	1:10.17 [9]	0:58.76 [10]	0:47.05 [9]	0:35.31 [9]	0:23.87 [11]	0:35.31	+0
		Jai Williams		600m	1200m	(0:14.85)	(0:11.41)	(0:11.71)	(0:11.74)	(0:11.44)	(0:11.65)		
8	14	AIMA SUN	2	63.6	0:11.44	1:25.06 [8]	1:10.45 [5]	0:59.01 [8]	0:47.36 [6]	0:35.62 [6]	0:24.10 [8]	0:35.62	-5
		Elione Chaves		Overall	1200m	(0:14.61)	(0:11.44)	(0:11.65)	(0:11.74)	(0:11.52)	(0:11.90)		
9	9	RHODESIAN DIAMOND	10	65.8	0:11.22	1:25.10 [9]	1:10.15 [10]	0:58.68 [11]	0:46.83 [11]	0:35.37 [10]	0:24.15 [7]	0:35.37	+3
		Micheal Hellyer		600m	600m	(0:14.95)	(0:11.47)	(0:11.85)	(0:11.46)	(0:11.22)	(0:11.66)		
10	4	RAMPANT LION	3	65.4	0:11.31	1:25.13 [10]	1:09.90 [12]	0:58.50 [12]	0:46.64 [12]	0:35.23 [12]	0:23.92 [12]	0:35.23	+2
		Luke Rolls		600m	600m	(0:15.23)	(0:11.40)	(0:11.86)	(0:11.41)	(0:11.31)	(0:11.58)		

Scratched: Carpaccio (#7), Grand Crusader (#1), Got Yourself A Gun (#18), Itza Motza (#23), Farwest (#8), No Name Frank (#3), Moonfleet (#13), Insinuate (#15), Midnight Drifter (#2), Voracious (#10), Explica

Report Created: Sat 15 February 2025 17:35 GMT+ (Note: Timing is based on position data)

[] Ranking at each section and finish .:-..- No data available at this section

NA No data available





Race 7: TAB WE'RE ON Class 2 Plate - 1400m



15 February 2025 - 16:45

Track Rating: Soft 5, Weather: Overcast, Rail Position: +7m 800m-400m; +5m 400m-W/Post; +3m Remainder

Section Field		5				Overall 1:24.44 (0:14.29)	1200m 1:10.15 (0:11.27)	1000m 0:58.88 (0:11.73)	800m 0:47.15 (0:11.67)	600m 0:35.48 (0:11.39)	400m 0:24.09 (0:11.85)	Last 600m 0:35.48	
Rank	TAB	Horse/Jockey	Barrier	Top Speed [km/h]	Fastest Section								Distance Travelled [m]
11	12	JENNI MOREESE	9	65.6	0:11.26	1:25.15 [11]	1:10.18 [11]	0:58.90 [9]	0:47.13 [10]	0:35.41 [11]	0:24.15 [9]	0:35.41	+2
		Nozi Tomizawa		600m	600m	(0:14.97)	(0:11.28)	(0:11.77)	(0:11.72)	(0:11.26)	(0:11.84)		
12	21	INTENTIONAL LASS	7	64.2	0:11.33	1:25.36 [12]	1:10.95 [2]	0:59.62 [3]	0:47.84 [5]	0:36.16 [3]	0:24.71 [4]	0:36.16	+0
		Jade Hampson		1200m	1200m	(0:14.41)	(0:11.33)	(0:11.78)	(0:11.68)	(0:11.45)	(0:11.99)		

Scratched: Carpaccio (#7), Grand Crusader (#1), Got Yourself A Gun (#18), Itza Motza (#23), Farwest (#8), No Name Frank (#3), Moonfleet (#13), Insinuate (#15), Midnight Drifter (#2), Voracious (#10), Explica

Report Created: Sat 15 February 2025 17:35 GMT+ (Note: Timing is based on position data)

[] Ranking at each section and finish:---- No data available at this sectionNo data available





Race 7: TAB WE'RE ON Class 2 Plate - 1400m



15 February 2025 - 16:45

Track Rating: Soft 5, Weather: Overcast, Rail Position: +7m 800m-400m; +5m 400m-W/Post; +3m Remainder

200m Last 600m Section 0:12.24 **Field Times** 0:35.48 (0:12.24)Rank TAB Horse/Jockey Barrier Top Speed **Distance Fastest** Margin [km/h] Section Travelled [m] 17 HULKAMANIA 12 65.8 0:11.06 0:12.19 [2] 1:24.44 0:35.41 **Noel Callow** 1200m 1200m (0:12.19)1L 0:35.44 2 19 SUPERZOOM 65.8 0:11.11 0:12.30 [3] +3 6 Courtney Bellamy 1200m 1200m (0:12.30)0:35.26 65.5 0:11.26 0:12.21 [5] 1.5L +4 5 TAREX 11 Rob Thorburn 1200m 1200m (0:12.21)64.6 0:11.27 0:12.56 [1] 1.6L 0:35.80 -7 6 ALL ABOUT ARTIE 1 Adin Thompson 1200m 1200m (0:12.56)0:12.49 [4] 2.4L 0:35.71 64.3 0:11.33 -2 11 ISLE ORNSAY 4 Luke Dempsey 1200m (0:12.49)600m 64.1 0:11.38 0:12.32 [7] 2.6L 0:35.43 -1 20 MY MATE COBBER 6 5 Ryan Wiggins 600m 1200m (0:12.32)2.9L 64.6 0:11.41 0:12.22 [10] 0:35.31 +0 16 FIREBOLT 8 Jai Williams 600m 1200m (0:12.22)63.6 0:11.44 0:12.20 [12] 3.1L 0:35.62 -5 14 AIMA SUN 2 **Elione Chaves** 1200m (0:12.20)Overall 0:11.22 0:12.49 [6] 3.3L 0:35.37 +3 9 RHODESIAN DIAMOND 65.8 10 Micheal Hellyer 600m 600m (0:12.49)0:12.34 [9] 65.4 0:11.31 3.5L 0:35.23 +2 10 4 RAMPANT LION 3 Luke Rolls (0:12.34)600m 600m

Scratched: Carpaccio (#7), Grand Crusader (#1), Got Yourself A Gun (#18), Itza Motza (#23), Farwest (#8), No Name Frank (#3), Moonfleet (#13), Insinuate (#15), Midnight Drifter (#2), Voracious (#10), Explica

Report Created: Sat 15 February 2025 17:35 GMT+ (Note: Timing is based on position data)

Ranking at each section and finishNo data available at this section

NA No data available





Race 7: TAB WE'RE ON Class 2 Plate - 1400m



15 February 2025 - 16:45

Track Rating: Soft 5, Weather: Overcast, Rail Position: +7m 800m-400m; +5m 400m-W/Post; +3m Remainder

Section						200m			Last 600m	
Field	Times	5				0:12.24 (0:12.24)			0:35.48	
Rank	TAB	B Horse/Jockey	Barrier	Top Speed [km/h]	Fastest Section		Margin			Distance Travelled [m]
11	12	JENNI MOREESE	9	65.6	0:11.26	0:12.31 [11]	3.6L		0:35.41	+2
		Nozi Tomizawa		600m	600m	(0:12.31)				
12	21	INTENTIONAL LASS	7	64.2	0:11.33	0:12.72 [8]	4.6L		0:36.16	+0
		Jade Hampson		1200m	1200m	(0:12.72)				

Scratched: Carpaccio (#7), Grand Crusader (#1), Got Yourself A Gun (#18), Itza Motza (#23), Farwest (#8), No Name Frank (#3), Moonfleet (#13), Insinuate (#15), Midnight Drifter (#2), Voracious (#10), Explica

Report Created: Sat 15 February 2025 17:35 GMT+ (Note: Timing is based on position data)

[] Ranking at each section and finish:---- No data available at this sectionNo data available





Horse/Jockey Name Hulkamania Final Rank 1 Fastest Section Time (Section) 0:11.06 (1200m) Top Speed [km/h] (Section) 65.8 (1200m) Race State Finished



Aquis Park Gold Coast QLD Professional

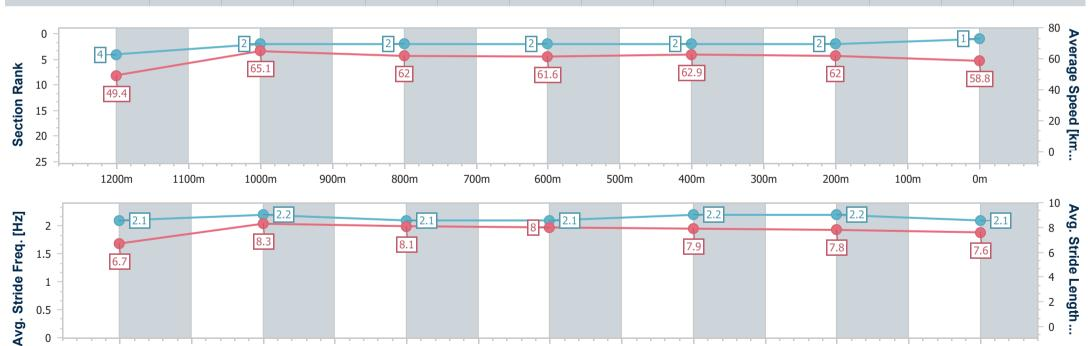
Race 7: TAB WE'RE ON Class 2 Plate - 1400m



15 February 2025 - 16:45

Track Rating: Soft 5, Weather: Overcast, Rail Position: +7m 800m-400m; +5m 400m-W/Post; +3m Remainder

Section	Overall	1200m	1000m	800m	600m	400m	200m
Section Times	1:24.44 [1] (0:14.57)	1:09.87 [4] (0:11.06)	0:58.81 [2] (0:11.71)	0:47.10 [2] (0:11.69)	0:35.41 [2] (0:11.57)	0:23.84 [2] (0:11.65)	0:12.19 [2] (0:12.19)
Average Speed [km/h]	49.4	65.1	62.0	61.6	62.9	62.0	58.8
Top Speed [km/h]	65.6	65.8	62.6	63.0	64.0	62.6	61.8
Avg. Dist. to Rail [m]	11.2	3.5	1.0	1.2	1.5	3.1	2.4
Avg. Stride Freq. [Hz]	2.1	2.2	2.1	2.1	2.2	2.2	2.1
Avg. Stride Length [m]	6.7	8.3	8.1	8.0	7.9	7.8	7.6



600m

500m

400m

300m

200m

Report Created: Sat 15 February 2025 17:35 GMT+10

1100m

1000m

900m

800m

700m

[] Ranking at each section and finish

-:--- No data available at this section

1200m

NA No data available



0m



Horse/Jockey Name Final Rank 2 Fastest Section Time (Section) Top Speed [km/h] (Section) Race State Superzoom 0:11.11 (1200m) 65.8 (1200m) Finished



Aquis Park Gold Coast QLD Professional

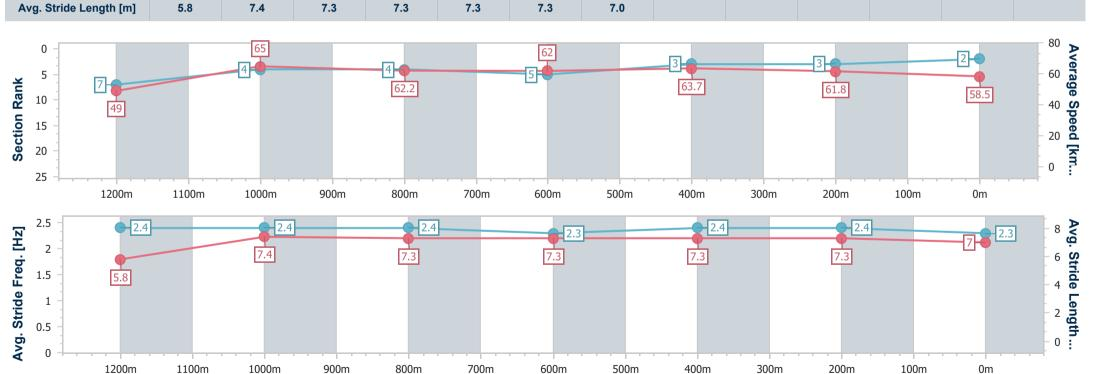
Race 7: TAB WE'RE ON Class 2 Plate - 1400m



15 February 2025 - 16:45

Track Rating: Soft 5, Weather: Overcast, Rail Position: +7m 800m-400m; +5m 400m-W/Post; +3m Remainder

Section	Overall	1200m	1000m	800m	600m	400m	200m	
Section Times	1:24.65 [2] (0:14.70)	1:09.95 [7] (0:11.11)	0:58.84 [4] (0:11.68)	0:47.16 [4] (0:11.72)	0:35.44 [5] (0:11.44)	0:24.00 [3] (0:11.70)	0:12.30 [3] (0:12.30)	
Average Speed [km/h]	49.0	65.0	62.2	62.0	63.7	61.8	58.5	
Top Speed [km/h]	64.8	65.8	62.9	63.9	65.0	63.1	61.0	
Avg. Dist. to Rail [m]	6.7	2.9	1.9	2.1	2.7	3.9	3.5	
Avg. Stride Freq. [Hz]	2.4	2.4	2.4	2.3	2.4	2.4	2.3	
Avg. Stride Length [m]	5.8	7.4	7.3	7.3	7.3	7.3	7.0	



Report Created: Sat 15 February 2025 17:35 GMT+10

[] Ranking at each section and finish

-:--- No data available at this section

NA No data available





Horse/Jockey Name Final Rank Fastest Section Time (Section) Top Speed [km/h] (Section) Race State Tarex 0:11.26 (1200m) 65.5 (1200m) Finished



Aquis Park Gold Coast QLD Professional

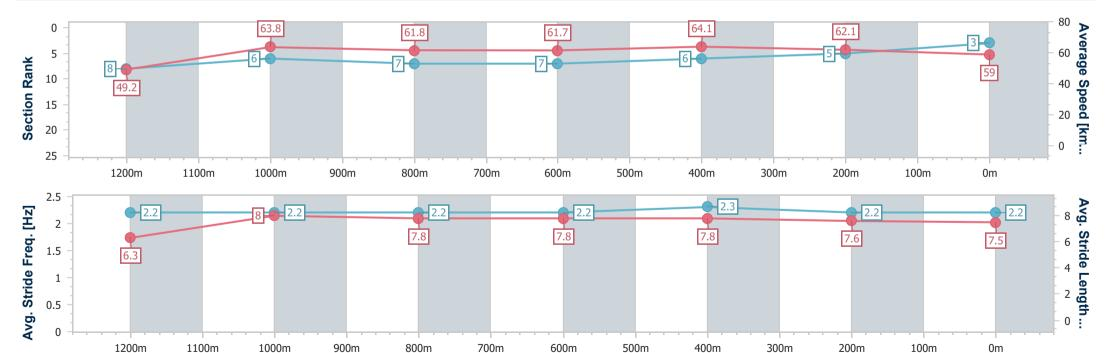
Race 7: TAB WE'RE ON Class 2 Plate - 1400m



15 February 2025 - 16:45

Track Rating: Soft 5, Weather: Overcast, Rail Position: +7m 800m-400m; +5m 400m-W/Post; +3m Remainder

Section	Overall	1200m	1000m	800m	600m	400m	200m
Section Times	1:24.74 [3] (0:14.72)	1:10.02 [8] (0:11.26)	0:58.76 [6] (0:11.78)	0:46.98 [7] (0:11.72)	0:35.26 [7] (0:11.40)	0:23.86 [6] (0:11.65)	0:12.21 [5] (0:12.21)
Average Speed [km/h]	49.2	63.8	61.8	61.7	64.1	62.1	59.0
Top Speed [km/h]	65.1	65.5	62.4	63.3	64.4	63.0	61.1
Avg. Dist. to Rail [m]	11.1	4.0	2.0	1.9	2.2	5.1	6.0
Avg. Stride Freq. [Hz]	2.2	2.2	2.2	2.2	2.3	2.2	2.2
Avg. Stride Length [m]	6.3	8.0	7.8	7.8	7.8	7.6	7.5



Report Created: Sat 15 February 2025 17:35 GMT+10

[] Ranking at each section and finish

-:--- No data available at this section

NA No data available





Horse/Jockey Name All About Artie Final Rank 4 Fastest Section Time (Section) Top Speed [km/h] (Section) Race State All About Artie 6 64.6 (1200m) Finished



Aguis Park Gold Coast QLD Professional

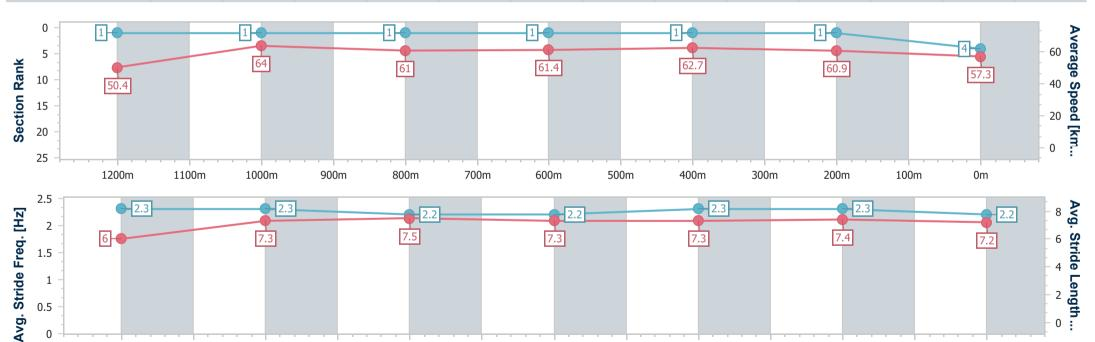
Race 7: TAB WE'RE ON Class 2 Plate - 1400m



15 February 2025 - 16:45

Track Rating: Soft 5, Weather: Overcast, Rail Position: +7m 800m-400m; +5m 400m-W/Post; +3m Remainder

Section	Overall	1200m	1000m	800m	600m	400m	200m	
Section Times	1:24.76 [4] (0:14.29)	1:10.47 [1] (0:11.27)	0:59.20 [1] (0:11.73)	0:47.47 [1] (0:11.67)	0:35.80 [1] (0:11.39)	0:24.41 [1] (0:11.85)	0:12.56 [1] (0:12.56)	
Average Speed [km/h]	50.4	64.0	61.0	61.4	62.7	60.9	57.3	
Top Speed [km/h]	64.3	64.6	62.7	62.6	63.1	61.8	59.1	
Avg. Dist. to Rail [m]	3.1	0.7	0.5	0.9	1.3	0.4	0.7	
Avg. Stride Freq. [Hz]	2.3	2.3	2.2	2.2	2.3	2.3	2.2	
Avg. Stride Length [m]	6.0	7.3	7.5	7.3	7.3	7.4	7.2	



600m

500m

400m

300m

200m

Report Created: Sat 15 February 2025 17:35 GMT+10

1100m

1000m

900m

800m

700m

[] Ranking at each section and finish

-:--- No data available at this section

1200m

NA No data available



0m

100m

Page 8/16



Horse/Jockey Name Isle Ornsay Final Rank 5 Fastest Section Time (Section) 0:11.33 (1200m) Top Speed [km/h] (Section) 64.3 (600m) Race State Finished



Aguis Park Gold Coast QLD Professional

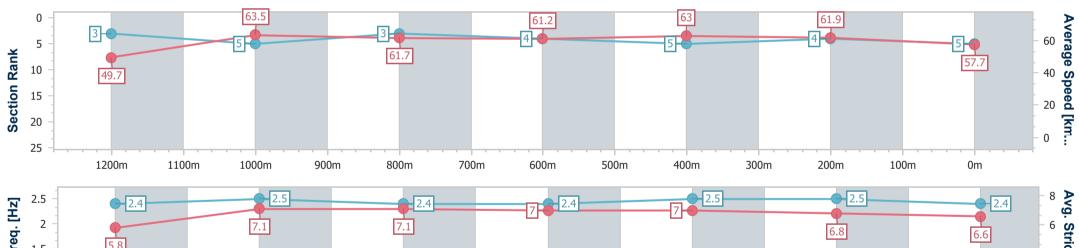
Race 7: TAB WE'RE ON Class 2 Plate - 1400m

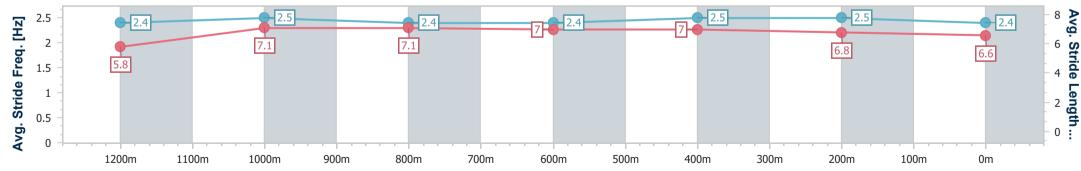


15 February 2025 - 16:45

Track Rating: Soft 5, Weather: Overcast, Rail Position: +7m 800m-400m; +5m 400m-W/Post; +3m Remainder

Section	Overall	1200m	1000m	800m	600m	400m	200m
Section Times	1:24.91 [5] (0:14.49)	1:10.42 [3] (0:11.33)	0:59.09 [5] (0:11.64)	0:47.45 [3] (0:11.74)	0:35.71 [4] (0:11.53)	0:24.18 [5] (0:11.69)	0:12.49 [4] (0:12.49)
Average Speed [km/h]	49.7	63.5	61.7	61.2	63.0	61.9	57.7
Top Speed [km/h]	62.8	64.2	62.7	62.7	64.3	63.4	59.4
Avg. Dist. to Rail [m]	4.7	0.6	0.6	0.7	1.8	2.7	1.7
Avg. Stride Freq. [Hz]	2.4	2.5	2.4	2.4	2.5	2.5	2.4
Avg. Stride Length [m]	5.8	7.1	7.1	7.0	7.0	6.8	6.6





Report Created: Sat 15 February 2025 17:35 GMT+10

[] Ranking at each section and finish

-:--- No data available at this section

NA No data available



Page 9/16



Horse/Jockey Name	My Mate Cobber
Final Rank	6
Fastest Section Time (Section)	0:11.38 (1200m)
Top Speed [km/h] (Section)	64.1 (600m)
Race State	Finished



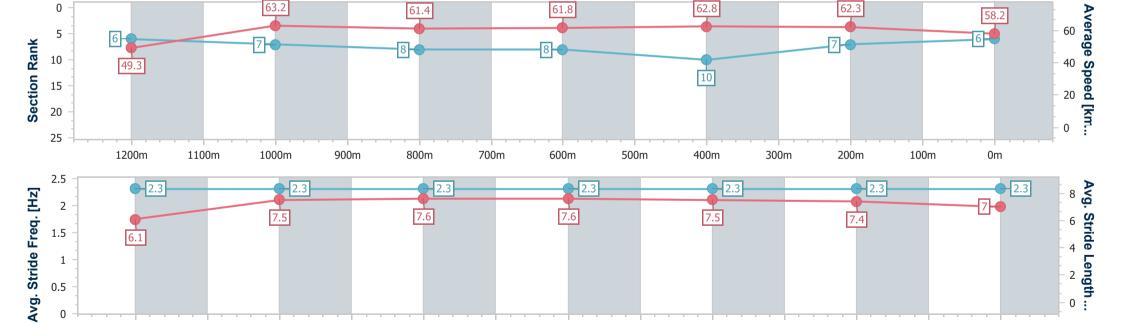
Race 7: TAB WE'RE ON Class 2 Plate - 1400m



15 February 2025 - 16:45

Track Rating: Soft 5, Weather: Overcast, Rail Position: +7m 800m-400m; +5m 400m-W/Post; +3m Remainder

Section	Overall	1200m	1000m	800m	600m	400m	200m		
Section Times	1:24.95 [6] (0:14.64)	1:10.31 [6] (0:11.38)	0:58.93 [7] (0:11.76)	0:47.17 [8] (0:11.74)	0:35.43 [8] (0:11.50)	0:23.93 [10] (0:11.61)	0:12.32 [7] (0:12.32)		
Average Speed [km/h]	49.3	63.2	61.4	61.8	62.8	62.3	58.2		
Top Speed [km/h]	63.2	63.4	62.4	62.8	64.1	63.4	61.4		
Avg. Dist. to Rail [m]	5.5	1.6	1.1	0.9	1.3	4.3	5.7		
Avg. Stride Freq. [Hz]	2.3	2.3	2.3	2.3	2.3	2.3	2.3		
Avg. Stride Length [m]	6.1	7.5	7.6	7.6	7.5	7.4	7.0		



600m

500m

400m

300m

200m

Report Created: Sat 15 February 2025 17:35 GMT+10

1100m

1000m

900m

800m

700m

[] Ranking at each section and finish

-:--- No data available at this section

1200m

NA No data available



0m

Page 10/16



Horse/Jockey Name Firebolt Final Rank 7 Fastest Section Time (Section) 0:11.41 (1200m) Top Speed [km/h] (Section) 64.6 (600m) Race State Finished



Aquis Park Gold Coast QLD Professional

Race 7: TAB WE'RE ON Class 2 Plate - 1400m



15 February 2025 - 16:45

Track Rating: Soft 5, Weather: Overcast, Rail Position: +7m 800m-400m; +5m 400m-W/Post; +3m Remainder

Section	Overall	1200m	1000m	800m	600m	400m	200m						
Section Times	1:25.02 [7] (0:14.85)	1:10.17 [9] (0:11.41)	0:58.76 [10] (0:11.71)	0:47.05 [9] (0:11.74)	0:35.31 [9] (0:11.44)	0:23.87 [11] (0:11.65)	0:12.22 [10] (0:12.22)						
Average Speed [km/h]	48.5	63.2	61.6	61.6	63.5	62.2	58.8						
Top Speed [km/h]	64.4	64.3	62.3	62.6	64.6	63.4	60.5						
Avg. Dist. to Rail [m]	6.8	2.3	0.9	0.4	1.9	5.8	4.3						
Avg. Stride Freq. [Hz]	2.3	2.3	2.3	2.3	2.4	2.3	2.3						
Avg. Stride Length [m]	6.0	7.6	7.5	7.5	7.5	7.4	7.1						
Section Rank 10 - 15 - 10 - 15 - 10 - 15 - 10 - 15 - 10 - 15 - 10 - 15 - 10 - 10		10		9		9		63.5		10		7	Average Speed [km
2.5 - 2.3 -	1100m	1000m 2.3 7.6	900m	800m 2.3 7.5	700m	600m	500m	400m 2.4	300m	200m	100m	0m 2.3	Avg. Stride Length 8 6 4 2 0

600m

500m

400m

300m

200m

Report Created: Sat 15 February 2025 17:35 GMT+10

1100m

1000m

900m

800m

700m

[] Ranking at each section and finish

-:--- No data available at this section

1200m

NA No data available



0m



Horse/Jockey Name Aima Sun **Final Rank** 8 0:11.44 (1200m) **Fastest Section Time (Section)** Top Speed [km/h] (Section) 63.6 (Overall) Race State Finished



Aguis Park Gold Coast QLD Professional

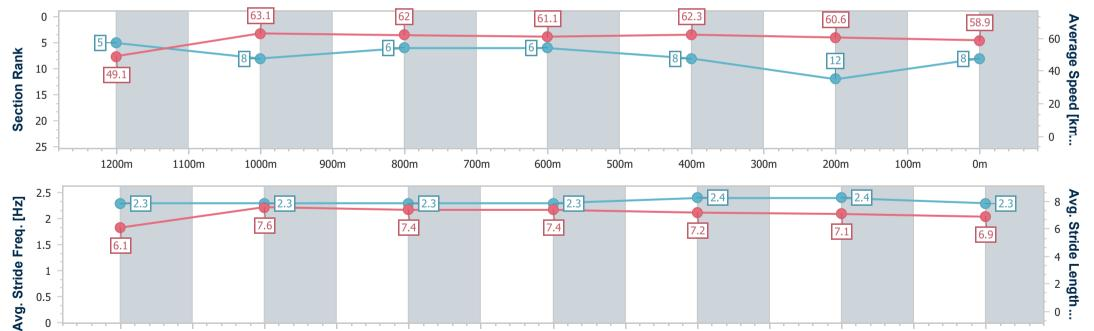
Race 7: TAB WE'RE ON Class 2 Plate - 1400m



15 February 2025 - 16:45

Track Rating: Soft 5, Weather: Overcast, Rail Position: +7m 800m-400m; +5m 400m-W/Post; +3m Remainder

Section	Overall	1200m	1000m	800m	600m	400m	200m	
Section Times	1:25.06 [8] (0:14.61)	1:10.45 [5] (0:11.44)	0:59.01 [8] (0:11.65)	0:47.36 [6] (0:11.74)	0:35.62 [6] (0:11.52)	0:24.10 [8] (0:11.90)	0:12.20 [12] (0:12.20)	
Average Speed [km/h]	49.1	63.1	62.0	61.1	62.3	60.6	58.9	
Top Speed [km/h]	63.6	63.5	62.5	62.2	63.4	62.4	60.6	
Avg. Dist. to Rail [m]	4.1	1.1	0.5	0.3	0.8	2.0	2.3	
Avg. Stride Freq. [Hz]	2.3	2.3	2.3	2.3	2.4	2.4	2.3	
Avg. Stride Length [m]	6.1	7.6	7.4	7.4	7.2	7.1	6.9	



600m

500m

400m

300m

200m

Report Created: Sat 15 February 2025 17:35 GMT+10

1100m

1000m

900m

800m

700m

[] Ranking at each section and finish

No data available at this section -0----

1200m

NA No data available

0



0m



Horse/Jockey Name Rhodesian Diamond Final Rank 9 Fastest Section Time (Section) 0:11.22 (600m) Top Speed [km/h] (Section) 65.8 (600m) Race State Finished



Aquis Park Gold Coast QLD Professional

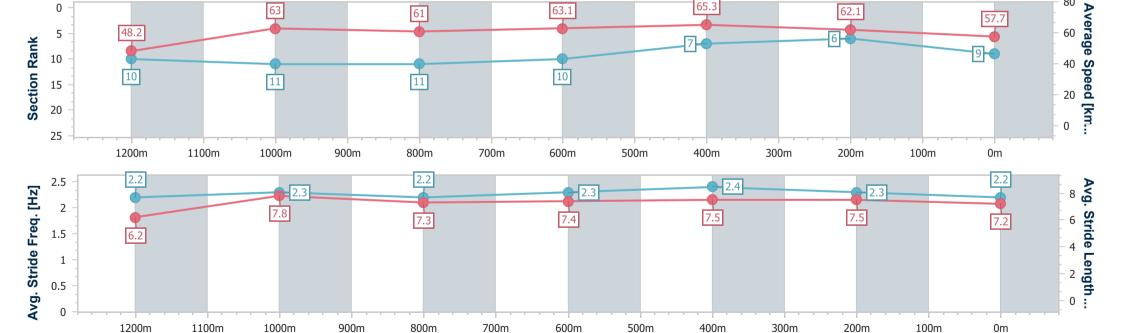
Race 7: TAB WE'RE ON Class 2 Plate - 1400m



15 February 2025 - 16:45

Track Rating: Soft 5, Weather: Overcast, Rail Position: +7m 800m-400m; +5m 400m-W/Post; +3m Remainder

Section	Overall	1200m	1000m	800m	600m	400m	200m
Section Times	1:25.10 [9] (0:14.95)	1:10.15 [10] (0:11.47)	0:58.68 [11] (0:11.85)	0:46.83 [11] (0:11.46)	0:35.37 [10] (0:11.22)	0:24.15 [7] (0:11.66)	0:12.49 [6] (0:12.49)
Average Speed [km/h]	48.2	63.0	61.0	63.1	65.3	62.1	57.7
Top Speed [km/h]	63.1	64.3	62.3	64.8	65.8	63.9	60.2
Avg. Dist. to Rail [m]	8.9	3.5	1.2	1.1	2.9	6.6	8.0
Avg. Stride Freq. [Hz]	2.2	2.3	2.2	2.3	2.4	2.3	2.2
Avg. Stride Length [m]	6.2	7.8	7.3	7.4	7.5	7.5	7.2



Report Created: Sat 15 February 2025 17:35 GMT+10

[] Ranking at each section and finish

-:--- No data available at this section

NA No data available



Page 13/16



Horse/Jockey Name	Rampant Lion
Final Rank	10
Fastest Section Time (Section)	0:11.31 (600m)
Top Speed [km/h] (Section)	65.4 (600m)
Race State	Finished



500m

400m

300m

200m

Aquis Park Gold Coast QLD Professional

Race 7: TAB WE'RE ON Class 2 Plate - 1400m



15 February 2025 - 16:45

Track Rating: Soft 5, Weather: Overcast, Rail Position: +7m 800m-400m; +5m 400m-W/Post; +3m Remainder

									400111, 101111 40	, o			
Section	Overall	1200m	1000m	800m	600m	400m	200m						
Section Times	1:25.13 [10] (0:15.23)	1:09.90 [12] (0:11.40)	0:58.50 [12] (0:11.86)	0:46.64 [12] (0:11.41)	0:35.23 [12] (0:11.31)	0:23.92 [12] (0:11.58)	0:12.34 [9] (0:12.34)						
Average Speed [km/h]	47.5	63.1	60.8	63.6	64.3	62.6	58.4						
Top Speed [km/h]	62.2	64.1	62.7	63.9	65.4	63.6	61.3						
Avg. Dist. to Rail [m]	5.3	2.6	0.9	1.4	2.0	6.6	8.9						
Avg. Stride Freq. [Hz]	2.2	2.3	2.3	2.3	2.3	2.3	2.3						
Avg. Stride Length [m]	6.1	7.6	7.4	7.6	7.6	7.4	7.1						
0 - 47.5 10 - 15 - 12 20 - 25 - 1200m	1100m	1000m	900m	60.8 12 800m	700m	63.6 12 600m	500m	64.3 12 400m	300m	62.6 9	100m	58.4 10	- 40 CGGGGGGGGGGGGGGGGGGGGGGGGGGGGGGGGGGG
2.5 2 1.5 1 0.5		7.6		7.4		7.6		7.6		7.4		7.1	8 6 4 Length

600m

Report Created: Sat 15 February 2025 17:35 GMT+10

1100m

1000m

900m

800m

700m

[] Ranking at each section and finish

-:--- No data available at this section

1200m

NA No data available



0m



Horse/Jockey Name Final Rank 11 Fastest Section Time (Section) Top Speed [km/h] (Section) Race State Jenni Moreese 0:11.26 (600m) 65.6 (600m) Finished



Aquis Park Gold Coast QLD Professional

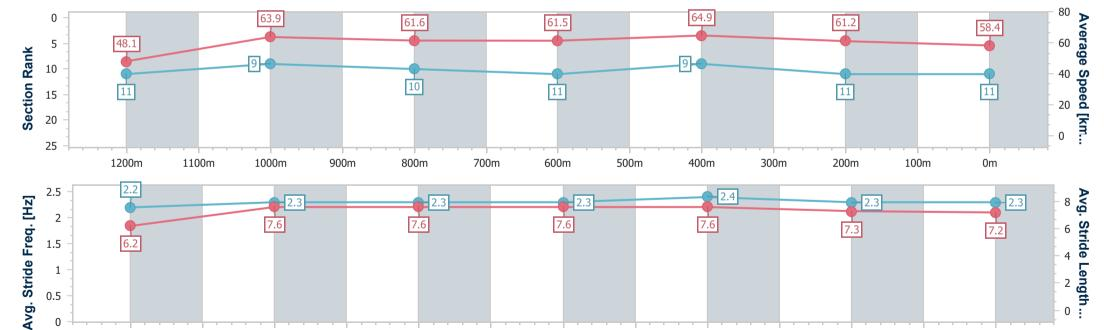
Race 7: TAB WE'RE ON Class 2 Plate - 1400m



15 February 2025 - 16:45

Track Rating: Soft 5, Weather: Overcast, Rail Position: +7m 800m-400m; +5m 400m-W/Post; +3m Remainder

Section	Overall	1200m	1000m	800m	600m	400m	200m
Section Times	1:25.15 [11 (0:14.97)	1:10.18 [11] (0:11.28)	0:58.90 [9] (0:11.77)	0:47.13 [10] (0:11.72)	0:35.41 [11] (0:11.26)	0:24.15 [9] (0:11.84)	0:12.31 [11] (0:12.31)
Average Speed [kn	n/h] 48.1	63.9	61.6	61.5	64.9	61.2	58.4
Top Speed [km/h	n] 63.3	64.9	62.5	64.3	65.6	62.7	60.5
Avg. Dist. to Rail	m] 8.2	2.9	1.1	1.0	2.5	5.6	7.1
Avg. Stride Freq. [Hz] 2.2	2.3	2.3	2.3	2.4	2.3	2.3
Avg. Stride Length	[m] 6.2	7.6	7.6	7.6	7.6	7.3	7.2



600m

500m

400m

300m

200m

Report Created: Sat 15 February 2025 17:35 GMT+10

1100m

1000m

900m

800m

700m

[] Ranking at each section and finish

-:--- No data available at this section

1200m

NA No data available



0m



Horse/Jockey Name Intentional Lass Final Rank 12 Fastest Section Time (Section) 0:11.33 (1200m) Top Speed [km/h] (Section) 64.2 (1200m) Race State Finished



Aguis Park Gold Coast QLD Professional

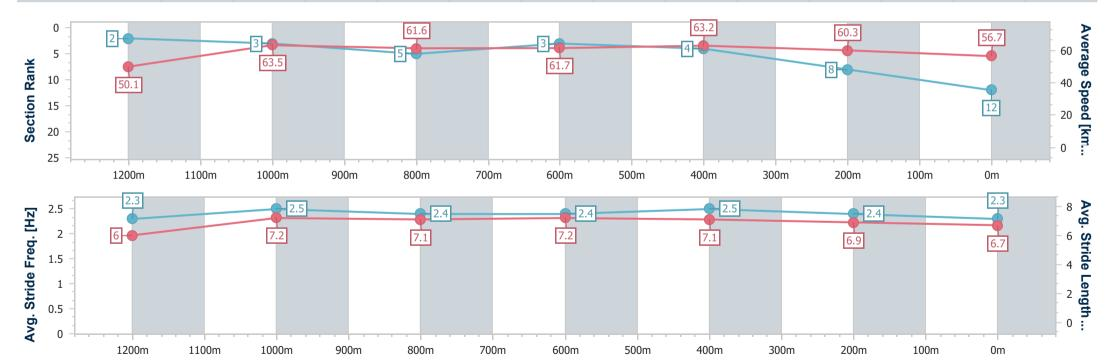
Race 7: TAB WE'RE ON Class 2 Plate - 1400m



15 February 2025 - 16:45

Track Rating: Soft 5, Weather: Overcast, Rail Position: +7m 800m-400m; +5m 400m-W/Post; +3m Remainder

Section	Overall	1200m	1000m	800m	600m	400m	200m
Section Times	1:25.36 [12] (0:14.41)	1:10.95 [2] (0:11.33)	0:59.62 [3] (0:11.78)	0:47.84 [5] (0:11.68)	0:36.16 [3] (0:11.45)	0:24.71 [4] (0:11.99)	0:12.72 [8] (0:12.72)
Average Speed [km/h]	50.1	63.5	61.6	61.7	63.2	60.3	56.7
Top Speed [km/h]	63.8	64.2	62.2	62.9	64.1	61.3	58.9
Avg. Dist. to Rail [m]	7.9	2.7	1.7	0.9	1.3	1.4	0.9
Avg. Stride Freq. [Hz]	2.3	2.5	2.4	2.4	2.5	2.4	2.3
Avg. Stride Length [m]	6.0	7.2	7.1	7.2	7.1	6.9	6.7



Report Created: Sat 15 February 2025 17:35 GMT+10

[] Ranking at each section and finish

-:--- No data available at this section

NA No data available



Page 16/16



Aquis Park Gold Coast QLD Professional Race 8: QUEENSLAND JEWEL RACEDAY 8TH MARCH BENCHMARK 60 Handicap - 1300m



15 February 2025 - 17:23

Track Rating: Soft 5, Weather: Overcast, Rail Position: +7m 800m-400m; +5m 400m-W/Post; +3m Remainder

Section Field		5				Overall 1:17.78 (0:08.35)	1200m 1:09.43 (0:10.46)	1000m 0:58.97 (0:10.97)	800m 0:48.00 (0:11.43)	600m 0:36.57 (0:11.99)	400m 0:24.58 (0:12.27)	Last 600m 0:36.57	
Rank	TAB	B Horse/Jockey	Barrier	Top Speed [km/h]	Fastest Section								Distance Travelled [m]
1	2	SCUD	4	68.3	0:08.51	1:17.78 [1]	1:09.27 [6]	0:58.44 [7]	0:47.17 [9]	0:35.78 [9]	0:23.97 [8]	0:35.78	
		Corey Sutherland		1200m	Overall	(0:08.51)	(0:10.83)	(0:11.27)	(0:11.39)	(0:11.81)	(0:11.79)		
2	13	ROSE OF SHIRAZ	10	69.5	0:08.47	1:17.94 [2]	1:09.47 [2]	0:58.81 [6]	0:47.72 [6]	0:36.19 [7]	0:24.20 [7]	0:36.19	+2
		Jaden Lloyd		1200m	Overall	(0:08.47)	(0:10.66)	(0:11.09)	(0:11.53)	(0:11.99)	(0:11.79)		
3	5	DON'T BE DRAMATIC	6	71.6	0:08.50	1:18.31 [3]	1:09.81 [5]	0:59.50 [1]	0:48.53 [1]	0:37.10 [1]	0:25.11 [1]	0:37.10	-3
		Jade Hampson		1200m	Overall	(0:08.50)	(0:10.31)	(0:10.97)	(0:11.43)	(0:11.99)	(0:12.27)		
4	10	EXTESSIVE	2	68.9	0:08.61	1:18.34 [4]	1:09.73 [9]	0:58.94 [9]	0:47.97 [7]	0:36.59 [6]	0:24.72 [5]	0:36.59	-7
		Courtney Bellamy		1200m	Overall	(0:08.61)	(0:10.79)	(0:10.97)	(0:11.38)	(0:11.87)	(0:12.00)		
5	1	MOST DAZZLING	8	67.6	0:08.65	1:18.53 [5]	1:09.88 [10]	0:59.01 [10]	0:47.89 [10]	0:36.40 [11]	0:24.47 [11]	0:36.40	-2
		Olivia Kendal		1200m	Overall	(0:08.65)	(0:10.87)	(0:11.12)	(0:11.49)	(0:11.93)	(0:11.88)		
6	21	SINGULAR	11	69.9	0:08.49	1:18.53 [6]	1:10.04 [4]	0:59.48 [5]	0:48.34 [4]	0:36.91 [4]	0:25.04 [4]	0:36.91	+2
		Luke Rolls		1200m	Overall	(0:08.49)	(0:10.56)	(0:11.14)	(0:11.43)	(0:11.87)	(0:12.11)		
7	12	BETTER YET	7	68.9	0:08.61	1:18.54 [7]	1:09.93 [8]	0:59.20 [8]	0:48.15 [8]	0:36.62 [8]	0:24.63 [9]	0:36.62	-2
		Jai Williams		1200m	Overall	(0:08.61)	(0:10.73)	(0:11.05)	(0:11.53)	(0:11.99)	(0:11.98)		
8	6	MY DOG DIESEL	3	69.5	0:08.47	1:18.60 [8]	1:10.13 [3]	0:59.61 [3]	0:48.39 [5]	0:36.90 [5]	0:24.97 [6]	0:36.90	+0
		Sariah Champkin		1200m	Overall	(0:08.47)	(0:10.52)	(0:11.22)	(0:11.49)	(0:11.93)	(0:12.14)		
9	14	DUNTROON LASS	9	70.3	0:08.35	1:18.85 [9]	1:10.50 [1]	1:00.02 [2]	0:48.96 [2]	0:37.53 [2]	0:25.50 [2]	0:37.53	-2
		Rob Thorburn		1200m	Overall	(0:08.35)	(0:10.48)	(0:11.06)	(0:11.43)	(0:12.03)	(0:12.21)		
10	3	BOOM COURT	1	71.3	0:08.54	1:19.61 [10]	1:11.07 [7]	1:00.59 [4]	0:49.54 [3]	0:38.10 [3]	0:26.17 [3]	0:38.10	-4
		Ryan Wiggins		1200m	Overall	(0:08.54)	(0:10.48)	(0:11.05)	(0:11.44)	(0:11.93)	(0:12.36)		

Scratched: Jenni Moreese (#22), Worthy Essgee (#23), Key Legend (#11), Burnett (#20), Exposition (#4), Selous (#7), West Cork (#8), Californian (#9), Capzinzi (#15), Critical Time (#17), Valetudo (#18), Grand

Report Created: Sat 15 February 2025 17:50 GMT+ (Note: Timing is based on position data)

Ranking at each section and finish
No data available at this section

NA No data available





Race 8: QUEENSLAND JEWEL RACEDAY 8TH MARCH BENCHMARK 60 Handicap - 1300m



15 February 2025 - 17:23

Track Rating: Soft 5, Weather: Overcast, Rail Position: +7m 800m-400m; +5m 400m-W/Post; +3m Remainder

Section Field Times	5				Overall 1:17.78 (0:08.35)	1200m 1:09.43 (0:10.46)	1000m 0:58.97 (0:10.97)	800m 0:48.00 (0:11.43)	600m 0:36.57 (0:11.99)	400m 0:24.58 (0:12.27)	Last 600m 0:36.57	
Rank TAB	Horse/Jockey	Barrier	Top Speed [km/h]	Fastest Section								Distance Travelled [m]
11 16	BANDIT	5	67.5	0:08.93	1:21.14 [11]	1:12.21 [11]	1:01.31 [11]	0:50.37 [11]	0:39.08 [10]	0:27.20 [10]	0:39.08	-7
	Jace McMurray		1200m	Overall	(0:08.93)	(0:10.90)	(0:10.94)	(0:11.29)	(0:11.88)	(0:12.45)		

Scratched: Jenni Moreese (#22), Worthy Essgee (#23), Key Legend (#11), Burnett (#20), Exposition (#4), Selous (#7), West Cork (#8), Californian (#9), Capzinzi (#15), Critical Time (#17), Valetudo (#18), Grand

Report Created: Sat 15 February 2025 17:50 GMT+ (Note: Timing is based on position data)

[] Ranking at each section and finish:---- No data available at this sectionNo data available





Aquis Park Gold Coast QLD Professional Race 8: QUEENSLAND JEWEL RACEDAY 8TH MARCH BENCHMARK 60 Handicap - 1300m



15 February 2025 - 17:23

Track Rating: Soft 5, Weather: Overcast, Rail Position: +7m 800m-400m; +5m 400m-W/Post; +3m Remainder

 Section
 200m
 Last 600m

 Field Times
 0:12.31 (0:12.31)
 0:36.57

						(0.12.01)			
Rank	TAB	Horse/Jockey	Barrier	Top Speed [km/h]	Fastest Section		Margin		Distance Travelled [m]
1	2	SCUD	4	68.3	0:08.51	0:12.18 [4]	1:17.78	0:35.76	
		Corey Sutherland		1200m	Overall	(0:12.18)			
2	13	ROSE OF SHIRAZ	10	69.5	0:08.47	0:12.41 [2]	0.8L	0:36.19	+2
		Jaden Lloyd		1200m	Overall	(0:12.41)			
3	5	DON'T BE DRAMATIC	6	71.6	0:08.50	0:12.84 [1]	2.8L	0:37.10	-3
		Jade Hampson		1200m	Overall	(0:12.84)			
4	10	EXTESSIVE	2	68.9	0:08.61	0:12.72 [6]	2.9L	0:36.5	-7
		Courtney Bellamy		1200m	Overall	(0:12.72)			
5	1	MOST DAZZLING	8	67.6	0:08.65	0:12.59 [10]	3.9L	0:36.40	-2
		Olivia Kendal		1200m	Overall	(0:12.59)			
6	21	SINGULAR	11	69.9	0:08.49	0:12.93 [4]	4L	0:36.9	+2
		Luke Rolls		1200m	Overall	(0:12.93)			
7	12	BETTER YET	7	68.9	0:08.61	0:12.65 [9]	4.1L	0:36.6	-2
		Jai Williams		1200m	Overall	(0:12.65)			
8	6	MY DOG DIESEL	3	69.5	0:08.47	0:12.83 [7]	4.3L	0:36.9	+0
		Sariah Champkin		1200m	Overall	(0:12.83)			
9	14	DUNTROON LASS	9	70.3	0:08.35	0:13.29 [3]	5.6L	0:37.5	-2
		Rob Thorburn		1200m	Overall	(0:13.29)			
10	3	BOOM COURT	1	71.3	0:08.54	0:13.81 [8]	10.1L	0:38.10	-4
		Ryan Wiggins		1200m	Overall	(0:13.81)			

Scratched: Jenni Moreese (#22), Worthy Essgee (#23), Key Legend (#11), Burnett (#20), Exposition (#4), Selous (#7), West Cork (#8), Californian (#9), Capzinzi (#15), Critical Time (#17), Valetudo (#18), Grand

Report Created: Sat 15 February 2025 17:50 GMT+ (Note: Timing is based on position data)

[] Ranking at each section and finish .:-..- No data available at this section

NA No data available

SCN Saddle cloth number
DNF Did not finish
DNT Did not track



Page 3/15



Jace McMurray

Aquis Park Gold Coast QLD Professional

Race 8: QUEENSLAND JEWEL RACEDAY 8TH MARCH BENCHMARK 60 Handicap - 1300m



15 February 2025 - 17:23

Track Rating: Soft 5, Weather: Overcast, Rail Position: +7m 800m-400m; +5m 400m-W/Post; +3m Remainder

S	ection					200m		Last 600m	
F	ield Time	es				0:12.31 (0:12.31)		0:36.57	
F	ank TA	B Horse/Jockey	Barrier	Top Speed [km/h]	Fastest Section		Margin		Distance Travelled [m]
	11 16	BANDIT	5	67.5	0:08.93	0:14.75 [11]	18.9L	0:39.08	-7

Scratched: Jenni Moreese (#22), Worthy Essgee (#23), Key Legend (#11), Burnett (#20), Exposition (#4), Selous (#7), West Cork (#8), Californian (#9), Capzinzi (#15), Critical Time (#17), Valetudo (#18), Grand

Report Created: Sat 15 February 2025 17:50 GMT+ (Note: Timing is based on position data)

1200m

Overall

(0:14.75)

[] Ranking at each section and finish:---- No data available at this sectionNo data available





Horse/Jockey Name Final Rank Fastest Section Time (Section) Top Speed [km/h] (Section) Race State Scud 0:08.51 (Overall) 68.3 (1200m) Finished



Aquis Park Gold Coast QLD Professional

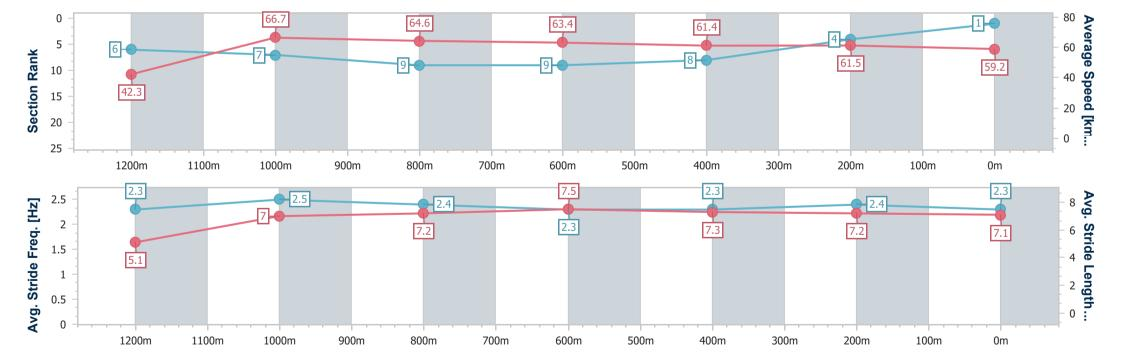
Race 8: QUEENSLAND JEWEL RACEDAY 8TH MARCH BENCHMARK 60 Handicap - 1300m



15 February 2025 - 17:23

Track Rating: Soft 5, Weather: Overcast, Rail Position: +7m 800m-400m; +5m 400m-W/Post; +3m Remainder

Section	Overall	1200m	1000m	800m	600m	400m	200m	
Section Times	1:17.78 [1] (0:08.51)	1:09.27 [6] (0:10.83)	0:58.44 [7] (0:11.27)	0:47.17 [9] (0:11.39)	0:35.78 [9] (0:11.81)	0:23.97 [8] (0:11.79)	0:12.18 [4] (0:12.18)	
Average Speed [km/h]	42.3	66.7	64.6	63.4	61.4	61.5	59.2	
Top Speed [km/h]	64.3	68.3	66.8	64.7	62.7	62.3	61.0	
Avg. Dist. to Rail [m]	6.5	3.0	2.2	1.2	1.5	7.9	10.5	
Avg. Stride Freq. [Hz]	2.3	2.5	2.4	2.3	2.3	2.4	2.3	
Avg. Stride Length [m]	5.1	7.0	7.2	7.5	7.3	7.2	7.1	



Report Created: Sat 15 February 2025 17:50 GMT+10

[] Ranking at each section and finish

-:--- No data available at this section

NA No data available



Page 5/15



Horse/Jockey Name	Rose Of Shiraz
Final Rank	2
Fastest Section Time (Section)	0:08.47 (Overall)
Top Speed [km/h] (Section)	69.5 (1200m)
Race State	Finished



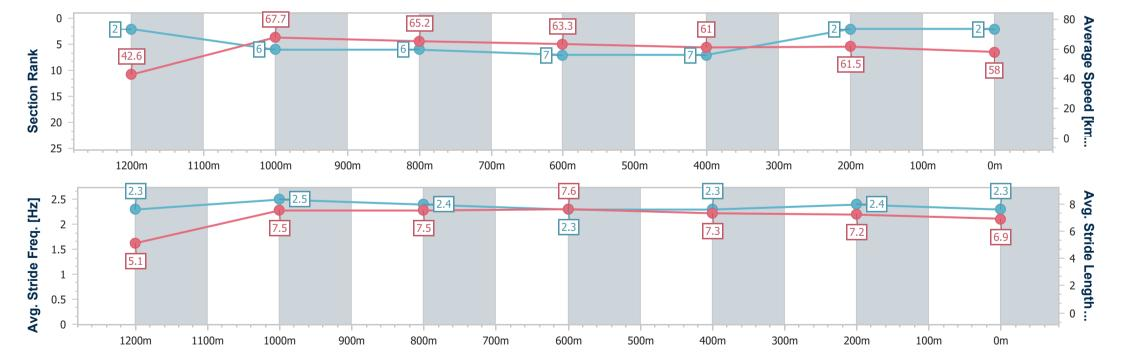
Race 8: QUEENSLAND JEWEL RACEDAY 8TH MARCH BENCHMARK 60 Handicap - 1300m



15 February 2025 - 17:23

Track Rating: Soft 5, Weather: Overcast, Rail Position: +7m 800m-400m; +5m 400m-W/Post; +3m Remainder

Section	Overall	1200m	1000m	800m	600m	400m	200m
Section Times	1:17.94 [2] (0:08.47)	1:09.47 [2] (0:10.66)	0:58.81 [6] (0:11.09)	0:47.72 [6] (0:11.53)	0:36.19 [7] (0:11.99)	0:24.20 [7] (0:11.79)	0:12.41 [2] (0:12.41)
Average Speed [km/h]	42.6	67.7	65.2	63.3	61.0	61.5	58.0
Top Speed [km/h]	64.1	69.5	67.4	65.1	62.4	62.6	60.5
Avg. Dist. to Rail [m]	11.6	5.2	1.6	3.1	3.4	6.6	7.1
Avg. Stride Freq. [Hz]	2.3	2.5	2.4	2.3	2.3	2.4	2.3
Avg. Stride Length [m]	5.1	7.5	7.5	7.6	7.3	7.2	6.9



Report Created: Sat 15 February 2025 17:50 GMT+10

[] Ranking at each section and finish

-:--- No data available at this section

NA No data available



Page 6/15



Horse/Jockey Name Don't Be Dramatic Final Rank 3 Fastest Section Time (Section) Top Speed [km/h] (Section) Race State Don't Be Dramatic 3 71.6 (1200m)



Aquis Park Gold Coast QLD Professional

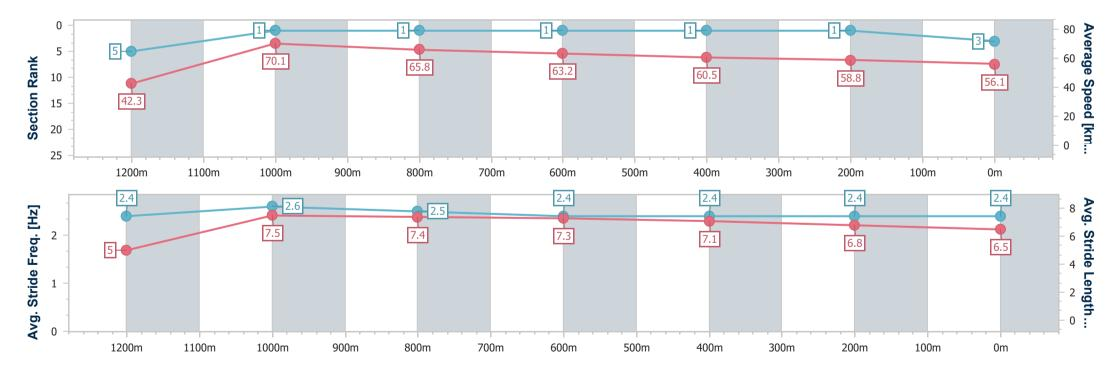
Race 8: QUEENSLAND JEWEL RACEDAY 8TH MARCH BENCHMARK 60 Handicap - 1300m



15 February 2025 - 17:23

Track Rating: Soft 5, Weather: Overcast, Rail Position: +7m 800m-400m; +5m 400m-W/Post; +3m Remainder

Section	Overall	1200m	1000m	800m	600m	400m	200m
Section Times	1:18.31 [3] (0:08.50)	1:09.81 [5] (0:10.31)	0:59.50 [1] (0:10.97)	0:48.53 [1] (0:11.43)	0:37.10 [1] (0:11.99)	0:25.11 [1] (0:12.27)	0:12.84 [1] (0:12.84)
Average Speed [km/h]	42.3	70.1	65.8	63.2	60.5	58.8	56.1
Top Speed [km/h]	66.1	71.6	69.6	65.2	61.8	59.5	58.3
Avg. Dist. to Rail [m]	8.2	4.0	1.4	1.0	1.2	3.2	4.8
Avg. Stride Freq. [Hz]	2.4	2.6	2.5	2.4	2.4	2.4	2.4
Avg. Stride Length [m]	5.0	7.5	7.4	7.3	7.1	6.8	6.5



Report Created: Sat 15 February 2025 17:50 GMT+10

[] Ranking at each section and finish

-:--- No data available at this section

NA No data available





Horse/Jockey Name	Extessive
Final Rank	4
Fastest Section Time (Section)	0:08.61 (Overall)
Top Speed [km/h] (Section)	68.9 (1200m)
Race State	Finished



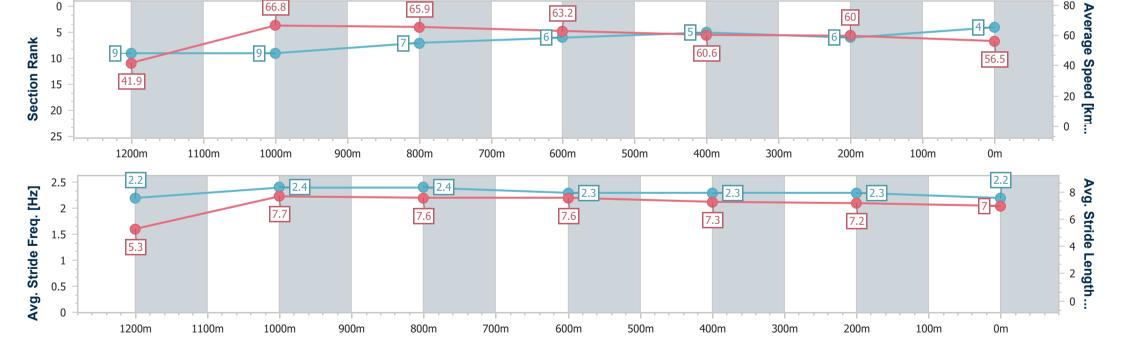
Race 8: QUEENSLAND JEWEL RACEDAY 8TH MARCH BENCHMARK 60 Handicap - 1300m



15 February 2025 - 17:23

Track Rating: Soft 5, Weather: Overcast, Rail Position: +7m 800m-400m; +5m 400m-W/Post; +3m Remainder

Section	Overall	1200m	1000m	800m	600m	400m	200m
Section Times	1:18.34 [4] (0:08.61)	1:09.73 [9] (0:10.79)	0:58.94 [9] (0:10.97)	0:47.97 [7] (0:11.38)	0:36.59 [6] (0:11.87)	0:24.72 [5] (0:12.00)	0:12.72 [6] (0:12.72)
Average Speed [km/h]	41.9	66.8	65.9	63.2	60.6	60.0	56.5
Top Speed [km/h]	64.2	68.9	67.9	64.3	62.0	61.0	58.8
Avg. Dist. to Rail [m]	4.9	1.5	0.7	0.4	0.5	0.3	1.6
Avg. Stride Freq. [Hz]	2.2	2.4	2.4	2.3	2.3	2.3	2.2
Avg. Stride Length [m]	5.3	7.7	7.6	7.6	7.3	7.2	7.0



Report Created: Sat 15 February 2025 17:50 GMT+10

[] Ranking at each section and finish

-:--- No data available at this section

NA No data available



Page 8/15



Horse/Jockey Name	Most Dazzling
Final Rank	5
Fastest Section Time (Section)	0:08.65 (Overall)
Top Speed [km/h] (Section)	67.6 (1200m)
Race State	Finished



Race 8: QUEENSLAND JEWEL RACEDAY 8TH MARCH BENCHMARK 60 Handicap - 1300m



15 February 2025 - 17:23

Track Rating: Soft 5, Weather: Overcast, Rail Position: +7m 800m-400m; +5m 400m-W/Post; +3m Remainder

									, on , on , on	,,,, ,,,,,,,,,,,,,,,,,,,,,,,,,,,,,,,,,			
Section	Overall	1200m	1000m	800m	600m	400m	200m						
Section Times	1:18.53 [5] (0:08.65)	1:09.88 [10] (0:10.87)	0:59.01 [10] (0:11.12)	0:47.89 [10] (0:11.49)	0:36.40 [11] (0:11.93)	0:24.47 [11] (0:11.88)	0:12.59 [10] (0:12.59)						
Average Speed [km/h]	41.5	66.3	65.2	62.7	61.2	60.7	57.3						
Top Speed [km/h]	63.4	67.6	66.9	64.4	62.3	63.4	58.5						
Avg. Dist. to Rail [m]	9.9	4.4	8.0	0.9	1.9	4.8	7.8						
Avg. Stride Freq. [Hz]	2.3	2.4	2.4	2.3	2.3	2.3	2.3						
Avg. Stride Length [m]	5.0	7.5	7.6	7.6	7.3	7.2	7.0						
0 - 10 10 10 15 20 - 25 1200m	1100m	1000m	900m	65.2 10	700m	62.7 11	500m	61.2 11	300m	10 200m	100m	5 57.3	80 Average Speed [km
2.5 - 2 - 2.3 1.5 - 5 - 0.5 -		7.5		7.6		7.6	_	7.3		7.2		7 2.3	Avg. Stride Length

600m

500m

400m

300m

200m

Report Created: Sat 15 February 2025 17:50 GMT+10

1100m

1000m

900m

800m

700m

[] Ranking at each section and finish

-:--- No data available at this section

1200m

NA No data available



0m

Page 9/15



Horse/Jockey Name	Singular
Final Rank	6
Fastest Section Time (Section)	0:08.49 (Overall)
Top Speed [km/h] (Section)	69.9 (1200m)
Race State	Finished



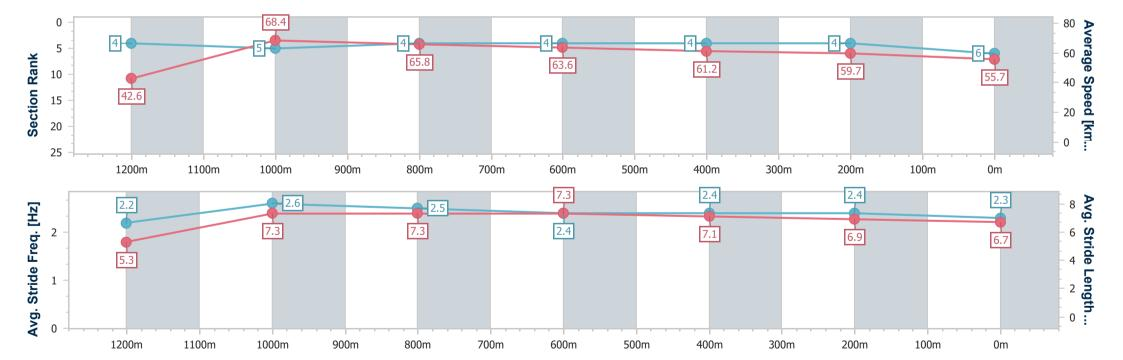
Race 8: QUEENSLAND JEWEL RACEDAY 8TH MARCH BENCHMARK 60 Handicap - 1300m



15 February 2025 - 17:23

Track Rating: Soft 5, Weather: Overcast, Rail Position: +7m 800m-400m; +5m 400m-W/Post; +3m Remainder

Section	Overall	1200m	1000m	800m	600m	400m	200m
Section Times	1:18.53 [6] (0:08.49)	1:10.04 [4] (0:10.56)	0:59.48 [5] (0:11.14)	0:48.34 [4] (0:11.43)	0:36.91 [4] (0:11.87)	0:25.04 [4] (0:12.11)	0:12.93 [4] (0:12.93)
Average Speed [km/h]	42.6	68.4	65.8	63.6	61.2	59.7	55.7
Top Speed [km/h]	64.4	69.9	69.0	65.6	62.4	61.0	58.2
Avg. Dist. to Rail [m]	14.0	9.8	3.6	2.7	1.6	4.2	6.0
Avg. Stride Freq. [Hz]	2.2	2.6	2.5	2.4	2.4	2.4	2.3
Avg. Stride Length [m]	5.3	7.3	7.3	7.3	7.1	6.9	6.7



Report Created: Sat 15 February 2025 17:50 GMT+10

[] Ranking at each section and finish

-:--- No data available at this section

NA No data available



Page 10/15



Horse/Jockey Name	Better Yet
Final Rank	7
Fastest Section Time (Section)	0:08.61 (Overall)
Top Speed [km/h] (Section)	68.9 (1200m)
Race State	Finished



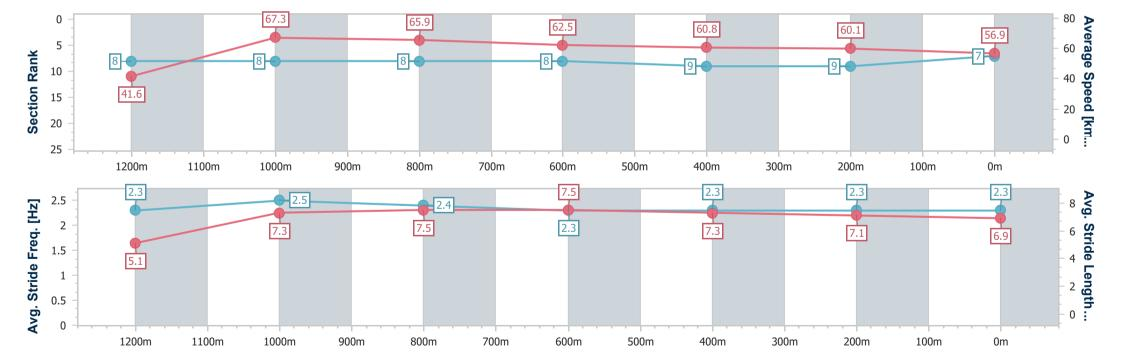
Race 8: QUEENSLAND JEWEL RACEDAY 8TH MARCH BENCHMARK 60 Handicap - 1300m



15 February 2025 - 17:23

Track Rating: Soft 5, Weather: Overcast, Rail Position: +7m 800m-400m; +5m 400m-W/Post; +3m Remainder

Section	Overall	1200m	1000m	800m	600m	400m	200m
Section Times	1:18.54 [7] (0:08.61)	1:09.93 [8] (0:10.73)	0:59.20 [8] (0:11.05)	0:48.15 [8] (0:11.53)	0:36.62 [8] (0:11.99)	0:24.63 [9] (0:11.98)	0:12.65 [9] (0:12.65)
Average Speed [km/h]	41.6	67.3	65.9	62.5	60.8	60.1	56.9
Top Speed [km/h]	66.8	68.9	67.8	64.4	61.6	61.6	58.3
Avg. Dist. to Rail [m]	9.5	3.4	1.3	1.6	1.9	2.0	1.2
Avg. Stride Freq. [Hz]	2.3	2.5	2.4	2.3	2.3	2.3	2.3
Avg. Stride Length [m]	5.1	7.3	7.5	7.5	7.3	7.1	6.9



Report Created: Sat 15 February 2025 17:50 GMT+10

[] Ranking at each section and finish

-:--- No data available at this section

NA No data available



Page 11/15



Horse/Jockey Name My Dog Diesel Final Rank 8 Fastest Section Time (Section) 0:08.47 (Overall) Top Speed [km/h] (Section) 69.5 (1200m) Race State Finished



Aquis Park Gold Coast QLD Professional

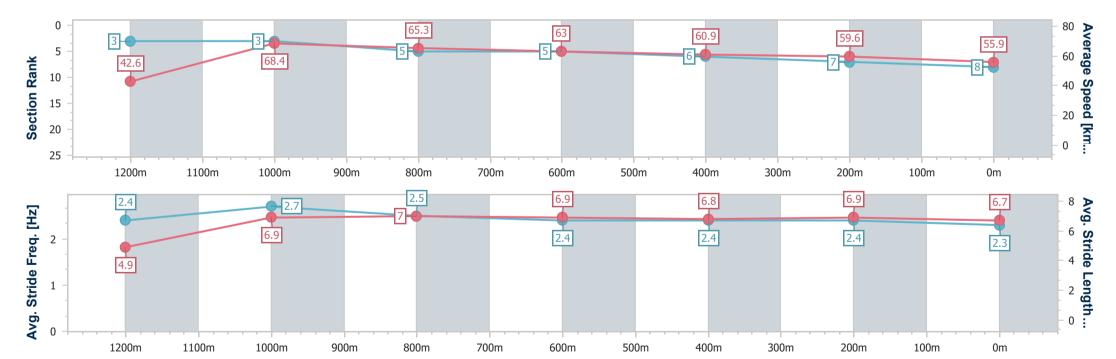
Race 8: QUEENSLAND JEWEL RACEDAY 8TH MARCH BENCHMARK 60 Handicap - 1300m



15 February 2025 - 17:23

Track Rating: Soft 5, Weather: Overcast, Rail Position: +7m 800m-400m; +5m 400m-W/Post; +3m Remainder

Section	Overall	1200m	1000m	800m	600m	400m	200m
Section Times	1:18.60 [8] (0:08.47)	1:10.13 [3] (0:10.52)	0:59.61 [3] (0:11.22)	0:48.39 [5] (0:11.49)	0:36.90 [5] (0:11.93)	0:24.97 [6] (0:12.14)	0:12.83 [7] (0:12.83)
Average Speed [km/h]	42.6	68.4	65.3	63.0	60.9	59.6	55.9
Top Speed [km/h]	65.9	69.5	67.5	64.2	62.1	60.7	57.6
Avg. Dist. to Rail [m]	5.6	3.0	3.1	1.9	1.6	4.6	5.0
Avg. Stride Freq. [Hz]	2.4	2.7	2.5	2.4	2.4	2.4	2.3
Avg. Stride Length [m]	4.9	6.9	7.0	6.9	6.8	6.9	6.7



Report Created: Sat 15 February 2025 17:50 GMT+10

[] Ranking at each section and finish

-:--- No data available at this section

NA No data available



Page 12/15



Horse/Jockey Name	Duntroon Lass
Final Rank	9
Fastest Section Time (Section)	0:08.35 (Overall)
Top Speed [km/h] (Section)	70.3 (1200m)
Race State	Finished



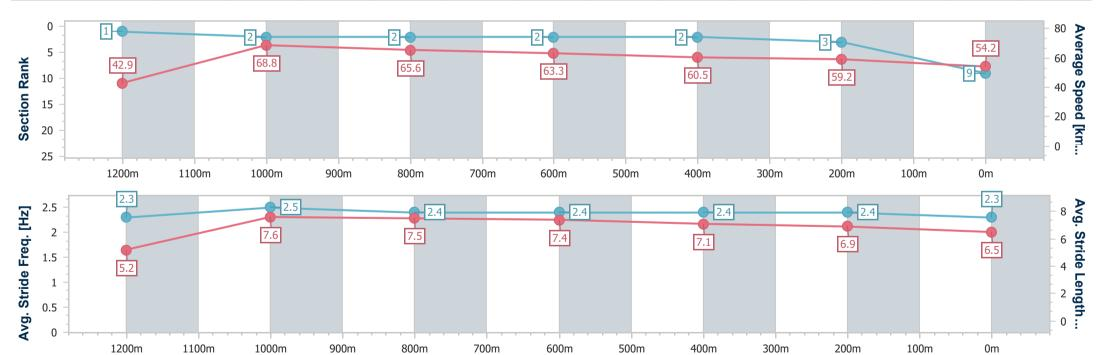
Race 8: QUEENSLAND JEWEL RACEDAY 8TH MARCH BENCHMARK 60 Handicap - 1300m



15 February 2025 - 17:23

Track Rating: Soft 5, Weather: Overcast, Rail Position: +7m 800m-400m; +5m 400m-W/Post; +3m Remainder

Section	Overall	1200m	1000m	800m	600m	400m	200m
Section Times	1:18.85 [9] (0:08.35)	1:10.50 [1] (0:10.48)	1:00.02 [2] (0:11.06)	0:48.96 [2] (0:11.43)	0:37.53 [2] (0:12.03)	0:25.50 [2] (0:12.21)	0:13.29 [3] (0:13.29)
Average Speed [km/h]	42.9	68.8	65.6	63.3	60.5	59.2	54.2
Top Speed [km/h]	65.7	70.3	69.0	65.3	62.5	60.5	57.4
Avg. Dist. to Rail [m]	11.1	5.8	1.1	1.4	1.9	5.0	6.1
Avg. Stride Freq. [Hz]	2.3	2.5	2.4	2.4	2.4	2.4	2.3
Avg. Stride Length [m]	5.2	7.6	7.5	7.4	7.1	6.9	6.5



Report Created: Sat 15 February 2025 17:50 GMT+10

[] Ranking at each section and finish

-:--- No data available at this section

NA No data available





Horse/Jockey Name	Boom Court
Final Rank	10
Fastest Section Time (Section)	0:08.54 (Overall)
Top Speed [km/h] (Section)	71.3 (1200m)
Race State	Finished



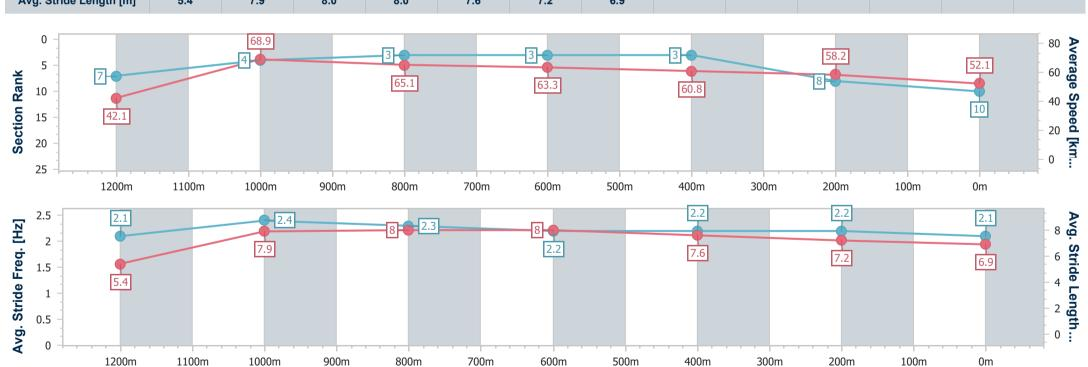
Race 8: QUEENSLAND JEWEL RACEDAY 8TH MARCH BENCHMARK 60 Handicap - 1300m



15 February 2025 - 17:23

Track Rating: Soft 5, Weather: Overcast, Rail Position: +7m 800m-400m; +5m 400m-W/Post; +3m Remainder

Section	Overall	1200m	1000m	800m	600m	400m	200m
Section Times	1:19.61 [10] (0:08.54)	1:11.07 [7] (0:10.48)	1:00.59 [4] (0:11.05)	0:49.54 [3] (0:11.44)	0:38.10 [3] (0:11.93)	0:26.17 [3] (0:12.36)	0:13.81 [8] (0:13.81)
Average Speed [km/h]	42.1	68.9	65.1	63.3	60.8	58.2	52.1
Top Speed [km/h]	66.4	71.3	67.1	64.3	62.2	59.8	56.2
Avg. Dist. to Rail [m]	3.6	1.0	0.9	1.4	0.7	1.7	3.1
Avg. Stride Freq. [Hz]	2.1	2.4	2.3	2.2	2.2	2.2	2.1
Avg. Stride Length [m]	5.4	7.9	8.0	8.0	7.6	7.2	6.9



Report Created: Sat 15 February 2025 17:50 GMT+10

[] Ranking at each section and finish

-:--- No data available at this section

NA No data available





Horse/Jockey Name	Bandit						
Final Rank	11						
Fastest Section Time (Section)	0:08.93 (Overall)						
Top Speed [km/h] (Section)	67.5 (1200m)						
Race State	Finished						



Race 8: QUEENSLAND JEWEL RACEDAY 8TH MARCH BENCHMARK 60 Handicap - 1300m



15 February 2025 - 17:23

Track Rating: Soft 5, Weather: Overcast, Rail Position: +7m 800m-400m; +5m 400m-W/Post; +3m Remainder

									,	,			
Section	Overall	1200m	1000m	800m	600m	400m	200m						
Section Times	1:21.14 [11] (0:08.93)	1:12.21 [11] (0:10.90)	1:01.31 [11] (0:10.94)	0:50.37 [11] (0:11.29)	0:39.08 [10] (0:11.88)	0:27.20 [10] (0:12.45)	0:14.75 [11] (0:14.75)						
verage Speed [km/h]	40.5	66.0	65.9	63.7	60.4	57.9	48.9						
Top Speed [km/h]	61.5	67.5	66.8	65.3	61.8	59.8	55.3						
Avg. Dist. to Rail [m]	7.0	1.5	0.7	0.5	0.4	0.9	1.5						
vg. Stride Freq. [Hz]	2.1	2.5	2.5	2.4	2.4	2.4	2.2						
vg. Stride Length [m]	5.2	7.4	7.4	7.3	6.9	6.7	6.3						
5 - 10 - 15 - 20 - 25		111		111		63.7		10		57.9		111	- 60 - 40 - 20
1200m 2.5 2.1 1.5 1.5 0.5	1100m	1000m	900m	800m	700m	600m	500m	400m 2.4 6.9	300m	200m	100m	0m 2.2 6.3	- 8 4 6 6 6 6 6 6 6 6 6 6 6 6 6 6 6 6 6 6

600m

500m

400m

300m

200m

Report Created: Sat 15 February 2025 17:50 GMT+10

1100m

1000m

900m

800m

700m

[] Ranking at each section and finish

-:--- No data available at this section

1200m

NA No data available



0m